

2021 ANNUAL REPORT





# Letter from our Chief Executive Officer

## Growth at Scale<sup>1</sup>

Our fiscal year ended January 31, 2021 was a terrific year for Snowflake, our first as a public company. In fiscal year 2021, Snowflake reported revenues of \$592.0 million, representing year-over-year growth of 124%. Additionally, our remaining performance obligations grew 213% on an annual basis to \$1.3 billion.

We continued to show substantial gross margin and operating margin improvement at this rapid growth rate, and also improved our free cash flow by nearly 60% in the fiscal year ended January 31, 2021. Additionally, we guided to adjusted free cash flow breakeven for the fiscal year ending January 31, 2022.

Our revenue retention rates are world-class, and our Net Promoter Score of 71 is best-in-class. As of January 31, 2021, we counted 186 of the Fortune 500 companies as Snowflake customers.

# **Data Cloud Rising**

During our last fiscal year, our vision for the Data Cloud took shape. The Data Cloud is Snowflake's strategy to establish core infrastructure for the digital economy. While the computing industry has seen large infrastructure and application platforms emerge, the world of data has suffered nothing but fragmentation and proliferation. The result is data siloed in bunkers, which is difficult to access and impossible to mobilize.

The Data Cloud is changing that to a global data universe where unfettered access, no-friction, and zero latency are achievable. The march toward digital transformation hinges on the Data Cloud becoming ubiquitous. Whereas data has been historically used to inform people, going forward it will be used to drive operations. With lights out, and at light speed.

The Snowflake Data Cloud continues to grow in leaps and bounds. From April 1, 2021 to April 30, 2021, Snowflake processed an average of 920 million daily queries, up from an average of 441 million daily queries for April 2020. As of April 30, 2021, there were nearly 500 Snowflake Data Marketplace listings.<sup>2</sup>

## **Going Vertical**

Snowflake also embarked on a go-to-market transformation to a global vertical industry focus. While the company will continue to press its architectural distinction in workload comparisons, the bigger opportunity is in impacting our customers' outcomes and experiences in their respective industries.

We have organized and focused parts of our organization around six target verticals - financial services; healthcare & life sciences; retail & CPG; advertising, media & entertainment; technology; and public sector.


As a result, we expect Snowflake to become as visible in large enterprise IT environments as in the lines of business itself. While the company maintains a geographical backbone in markets around the world, the industry aperture will continue to sharpen and come into focus.

In summary, Snowflake saw a lot of progress in our last fiscal year, but more importantly, it set the stage for Snowflake to continue to blaze its Data Cloud trail this year and beyond.

Let it snow! Frank Slootman

<sup>&</sup>lt;sup>1</sup> Please see our Annual Report on Form 10-K included below for definitions of remaining performance obligations, net revenue retention rate, and total customers. Please see our earnings press release for the fiscal quarter ended April 30, 2021 available at investors.snowflake.com for definitions of free cash flow and adjusted free cash flow. Net Promoter Score is as of May 2020. Our Fortune 500 customer count is based on the 2020 Fortune 500 list.

<sup>&</sup>lt;sup>2</sup> Each live dataset, package of datasets, or data service published by a data provider as a single product offering on the Snowflake Data Marketplace is counted as a unique listing. A listing may be available in one or more regions where the Snowflake Data Marketplace is available.





# Snowflake Inc.

Suite 3A, 106 East Babcock Street Bozeman, Montana 59715

# NOTICE OF ANNUAL MEETING OF STOCKHOLDERS To Be Held on July 8, 2021

## Dear Stockholder:

We are pleased to invite you to virtually attend the 2021 Annual Meeting of Stockholders (including any adjournments, continuations, or postponements thereof, the Annual Meeting) of Snowflake Inc., a Delaware corporation (Snowflake). The Annual Meeting will be held virtually, via live webcast at www.virtualshareholdermeeting.com/SNOW2021 on Thursday, July 8, 2021 at 9:00 a.m., Pacific Time. The virtual format of the Annual Meeting allows us to preserve and even increase stockholder access, particularly during a time of continued restrictions on travel and public gatherings, while also saving time and money for both us and our stockholders. Even with a virtual format, you will still be able to vote and submit questions during the meeting, and we encourage you to attend online and participate.

The Annual Meeting will be held for the following purposes, which are more fully described in the accompanying materials:

- 1. To elect three Class I directors, Benoit Dageville, Mark S. Garrett, and Jayshree V. Ullal, each to hold office until our Annual Meeting of Stockholders in 2024 and until his or her successor is duly elected and qualified, or until his or her earlier death, resignation, or removal;
- 2. To ratify the selection of PricewaterhouseCoopers LLP (PwC) as our independent registered public accounting firm for the fiscal year ending January 31, 2022; and
- 3. To conduct any other business properly brought before the Annual Meeting.

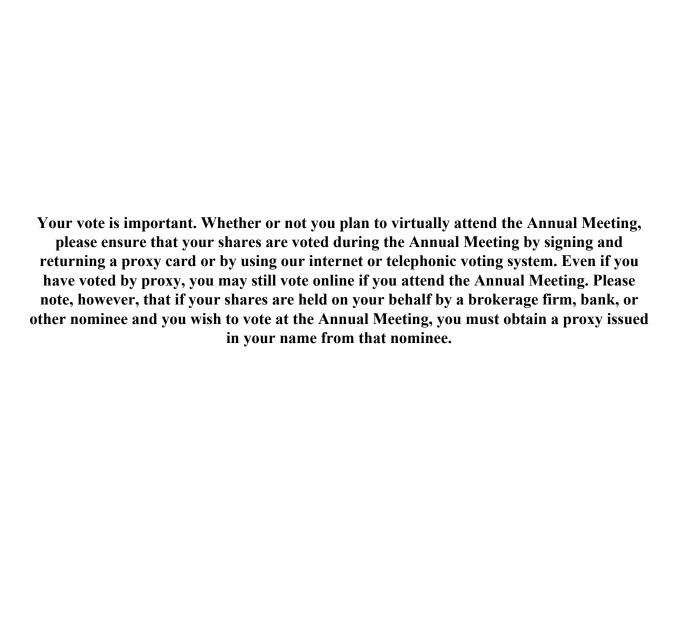
We have elected to provide internet access to our proxy materials, which include the proxy statement for our Annual Meeting (Proxy Statement) accompanying this notice, in lieu of mailing printed copies. Providing our Annual Meeting materials via the internet reduces the costs associated with our Annual Meeting and lowers our environmental impact, all without negatively affecting our stockholders' ability to timely access Annual Meeting materials.

On or about May 27, 2021, we expect to mail to our stockholders a Notice of Internet Availability of Proxy Materials (Notice) containing instructions on how to access the Proxy Statement and our Annual Report on Form 10-K for the fiscal year ended January 31, 2021 (2021 Annual Report). The Notice provides instructions on how to vote online or by telephone and how to receive a paper copy of proxy materials by mail. The Proxy Statement and our 2021 Annual Report can be accessed directly at the internet address www.proxyvote.com using the control number located on the Notice, on your proxy card, or in the instructions that accompanied your proxy materials.

Our board of directors has fixed the close of business on May 14, 2021 as the record date for the Annual Meeting. Only stockholders of record at the close of business on May 14, 2021 are entitled to notice of, and to vote at, the Annual Meeting.

By Order of the Board of Directors


Frank Slootman Chief Executive Officer and Chairman



# Snowflake Inc. PROXY STATEMENT FOR 2021 ANNUAL MEETING OF STOCKHOLDERS

# **Table of Contents**

	Page
General Information	1
Information Regarding the Board of Directors and Corporate Governance	7
Director Compensation	16
Proposal One Election of Directors	19
Proposal Two Ratification of Independent Registered Public Accounting Firm	20
Report of the Audit Committee of the Board of Directors	22
Executive Officers	23
Executive Compensation	24
Security Ownership of Certain Beneficial Owners and Management	30
Transactions with Related Persons	33
Householding of Proxy Materials	36
Other Matters	36



## Snowflake Inc.

Suite 3A, 106 East Babcock Street Bozeman, Montana 59715

# PROXY STATEMENT FOR THE 2021 ANNUAL MEETING OF STOCKHOLDERS

# To Be Held on July 8, 2021 at 9:00 a.m., Pacific Time

# **General Information**

Our board of directors is soliciting your proxy to vote at the 2021 Annual Meeting of Stockholders (including any adjournments, continuations, or postponements thereof, the Annual Meeting) of Snowflake Inc., for the purposes set forth in this proxy statement for our Annual Meeting (Proxy Statement). The Annual Meeting will be held virtually via a live webcast on the internet on July 8, 2021 at 9:00 a.m., Pacific Time. The Notice of Internet Availability of Proxy Materials (Notice) containing instructions on how to access this Proxy Statement and our Annual Report on Form 10-K for the fiscal year ended January 31, 2021 (2021 Annual Report) is first being mailed on or about May 27, 2021 to all stockholders entitled to vote at the Annual Meeting. If you held shares of our Class A common stock at the close of business on May 14, 2021, you are invited to virtually attend the Annual Meeting at www.virtualshareholdermeeting.com/SNOW2021 and vote on the proposals described in this Proxy Statement.

In this Proxy Statement, we refer to Snowflake Inc. as "Snowflake," "we," "us," or "our" and the board of directors of Snowflake as "our board of directors." The 2021 Annual Report accompanies this Proxy Statement. You also may obtain a paper copy of the 2021 Annual Report without charge by following the instructions in the Notice.

The information provided in the "question and answer" format below is for your convenience only and is merely a summary of the information contained in this Proxy Statement. You should read this entire Proxy Statement carefully. Information contained on, or that can be accessed through, our website is not intended to be incorporated by reference into this Proxy Statement and references to our website address in this Proxy Statement are inactive textual references only.

## Questions and Answers

# What am I voting on?

There are two matters scheduled for a vote at the Annual Meeting:

- Proposal One: Election of three Class I directors, Benoit Dageville, Mark S. Garrett, and Jayshree V. Ullal, each to hold office until our annual meeting of stockholders in 2024 and until his or her successor is duly elected and qualified, or until his or her earlier death, resignation, or removal; and
- **Proposal Two**: Ratification of the selection of PricewaterhouseCoopers LLP (PwC) as our independent registered public accounting firm for the fiscal year ending January 31, 2022.

# What are the voting recommendations of our Board of Directors?

Our Board of Directors recommends that you vote "FOR" the director nominees named in Proposal One, and "FOR" the ratification of the selection of PwC as our independent public accounting firm as described in Proposal Two.

# Why did I receive a notice regarding the availability of proxy materials on the internet?

Pursuant to rules adopted by the Securities and Exchange Commission (SEC), we have elected to provide access to our proxy materials over the internet. Accordingly, we have sent you the Notice because our board of directors is soliciting your proxy to vote at the Annual Meeting. All stockholders will have the ability to access the proxy materials on the website referred to in the Notice or to request a printed set of the proxy materials. Instructions on how to access the proxy materials over the internet or to request a printed copy may be found in the Notice.

We intend to mail the Notice on or about May 27, 2021 to all stockholders of record entitled to vote at the Annual Meeting.

# Will I receive any other proxy materials by mail?

We may send you a proxy card, along with a second Notice, after ten calendar days have passed since our first mailing of the Notice.

# Who can vote at the Annual Meeting?

Only stockholders of record at the close of business on May 14, 2021 (Record Date) will be entitled to vote at the Annual Meeting. On March 1, 2021, all shares of our then-outstanding Class B common stock were automatically converted into the same number of shares of Class A common stock pursuant to the terms of our amended and restated certificate of incorporation. As a result, no shares of Class B common stock were outstanding and entitled to vote at the Annual Meeting. On the Record Date, there were 296,127,923 shares of common stock outstanding.

Stockholder of Record: Shares Registered in Your Name. If, at the close of business on the Record Date, your shares were registered directly in your name with our transfer agent, Computershare Trust Company, N.A., then you are a stockholder of record. As a stockholder of record, you may vote online during the Annual Meeting or by proxy in advance. Whether or not you plan to attend the Annual Meeting, we urge you to vote your shares by proxy in advance of the Annual Meeting through the internet, by telephone, or by completing and returning a printed proxy card.

Beneficial Owner: Shares Held on Your Behalf by a Brokerage Firm, Bank, or Other Nominee. If, at the close of business on the Record Date, your shares were held not in your name, but on your behalf by a brokerage firm, bank, or other nominee, then you are the beneficial owner of shares held in "street name" and the Notice is being forwarded to you by that nominee. Those shares will be reported as being held by the nominee (e.g., your brokerage firm) in the system of record used for identifying shareholders. As a beneficial owner of the shares, you are invited to attend the Annual Meeting, and you have the right to direct your brokerage firm, bank, or other nominee regarding how to vote the shares in your account. You may access the meeting and vote by logging in with your control number at www.virtualshareholdermeeting.com/SNOW2021.

# Will a list of record stockholders as of the record date be available?

A list of our record stockholders as of the close of business on the Record Date will be made available to stockholders online during the Annual Meeting for those that attend. In addition, for the ten days prior to the Annual Meeting, the stockholder list will be available upon request via ir@snowflake.com for examination by any stockholder for any purpose relating to the Annual Meeting.

#### How do I attend and ask questions during the Annual Meeting?

We will be hosting the Annual Meeting via live webcast only. You can attend the Annual Meeting live online at www.virtualshareholdermeeting.com/SNOW2021 by logging in with your control number. The meeting will start at 9:00 a.m., Pacific Time, on Thursday, July 8, 2021. We recommend that you log in a few minutes before 9:00 a.m., Pacific Time, to ensure you are logged in when the Annual Meeting starts. The webcast will open 15 minutes before the start of the Annual Meeting. Stockholders attending the Annual Meeting will be afforded the same rights and opportunities to participate as they would at an in-person meeting.

In order to enter the Annual Meeting, you will need your control number, which is included in the Notice or on your proxy card if you are a stockholder of record. If you are the beneficial owner of your shares, your control number is included with your voting instruction card and voting instructions received from your brokerage firm, bank, or other nominee. Instructions on how to attend and participate are available at www.virtualshareholdermeeting.com/SNOW2021.

If you would like to submit a question during the Annual Meeting, you may log in at www.virtualshareholdermeeting.com/SNOW2021 using your control number, type your question into the "Ask a Question" field, and click "Submit." To help ensure that we have a productive and efficient meeting, and in fairness to all stockholders in attendance, you will also find posted our rules of conduct for the Annual Meeting when you log in prior to its start. We will answer as many questions submitted in accordance with the rules of conduct as

possible in the time allotted for the Annual Meeting. Only questions that are relevant to an agenda item to be voted on by stockholders at the Annual Meeting will be answered.

#### How do I vote?

Stockholder of Record: Shares Registered in Your Name. If you are a stockholder of record, you may vote (i) online during the Annual Meeting or (ii) in advance of the Annual Meeting by proxy through the internet, by telephone, or by using a proxy card that you may request or that we may elect to deliver at a later time. Whether or not you plan to attend the Annual Meeting, we urge you to vote by proxy to ensure your vote is counted. Even if you have submitted a proxy before the meeting, you may still attend online and vote during the meeting. In such case, your previously submitted proxy will be disregarded. For more information, see the question below titled "Can I change my vote or revoke my proxy after submitting a proxy?"

- To vote in advance of the Annual Meeting (i) through the internet, go to www.proxyvote.com to complete an electronic proxy card, or (ii) by telephone, call 1-800-690-6903. You will be asked to provide the control number from the Notice, proxy card, or instructions that accompanied your proxy materials. Votes over the internet or by telephone must be received by 11:59 p.m., Eastern Time on July 7, 2021 to be counted.
- To vote in advance of the Annual Meeting using a printed proxy card, simply complete, sign, and date the proxy card and return it promptly in the envelope provided. If you return your signed proxy card to us before the Annual Meeting, we will vote your shares as you direct.
- To vote online during the Annual Meeting, follow the provided instructions to join the Annual Meeting at www.virtualshareholdermeeting.com/SNOW2021, starting at 9:00 a.m., Pacific Time, on Thursday, July 8, 2021. You will need to enter the 16-digit control number located on the Notice, on your proxy card, or in the instructions that accompanied your proxy materials. The webcast will open 15 minutes before the start of the Annual Meeting.

Beneficial Owner: Shares Held on Your Behalf by a Brokerage Firm, Bank, or Other Nominee. If you are a beneficial owner of shares held on your behalf by a brokerage firm, bank, or other nominee, you should have received a Notice containing voting instructions from that nominee rather than from us. To vote online during the Annual Meeting, you must follow the instructions from such nominee.

## What if I have technical difficulties or trouble accessing the Annual Meeting?

We will have technicians ready to assist you with any technical difficulties you may have accessing the Annual Meeting. If you encounter any difficulties accessing the Annual Meeting during the check-in or meeting time, please call the technical support number that will be posted at www.virtualshareholdermeeting.com/SNOW2021.

## How many votes do I have?

Each holder of shares of our common stock will have one vote per share held as of the close of business on the Record Date. On March 1, 2021, all shares of our then-outstanding Class B common stock were automatically converted into the same number of shares of Class A common stock pursuant to the terms of our amended and restated certificate of incorporation. As a result, no shares of Class B common stock were outstanding and entitled to vote at the Annual Meeting.

# What if another matter is properly brought before the Annual Meeting?

Our board of directors does not intend to bring any other matters to be voted on at the Annual Meeting, and currently knows of no other matters that will be presented for consideration at the Annual Meeting. If any other matters are properly brought before the Annual Meeting, your proxy holder (one of the individuals named on your proxy card) will vote your shares using his or her best judgment.

# Can I vote my shares by filling out and returning the Notice?

No. The Notice identifies the items to be voted on at the Annual Meeting, but you cannot vote by marking the Notice and returning it. The Notice provides instructions on how to vote by proxy in advance of the Annual Meeting through the internet, by telephone, using a printed proxy card, or online during the Annual Meeting.

#### What does it mean if I receive more than one Notice?

If you receive more than one Notice, your shares may be registered in more than one name or in different accounts. Please follow the voting instructions on the Notices to ensure that all of your shares are voted.

# Can I change my vote or revoke my proxy after submitting a proxy?

Yes. If you are a stockholder of record, you can change your vote or revoke your proxy at any time before the final vote at the Annual Meeting in any one of the following ways:

- Submit another properly completed proxy card with a later date.
- Grant a subsequent proxy by telephone or through the internet.
- Send a timely written notice that you are revoking your proxy to our Secretary via email at generalcounsel@snowflake.com.
- Attend the Annual Meeting and vote online during the meeting. Simply attending the Annual Meeting will
  not, by itself, change your vote or revoke your proxy. Even if you plan to attend the Annual Meeting, we
  recommend that you also submit your proxy or voting instructions or vote in advance of the Annual
  Meeting by telephone or through the internet so that your vote will be counted if you later decide not to
  attend the Annual Meeting.

If you are a beneficial owner and your shares are held in "street name" on your behalf by a brokerage firm, bank, or other nominee, you should follow the instructions provided by that nominee.

# If I am a stockholder of record and I do not vote, or if I return a proxy card or otherwise vote without giving specific voting instructions, what happens?

If you are a stockholder of record and do not vote through the internet, by telephone, by completing a proxy card, or online during the Annual Meeting, your shares will not be voted.

If you return a signed and dated proxy card or otherwise vote without marking voting selections, your shares will be voted in accordance with the recommendations of our board of directors:

- "FOR" the election of each of the three nominees for Class I director, and
- "FOR" the ratification of the selection of PwC as our independent registered public accounting firm for the fiscal year ending January 31, 2022.

If any other matter is properly presented at the Annual Meeting, your proxy holder (one of the individuals named on your proxy card) will vote your shares using his or her best judgment.

# If I am a beneficial owner of shares held in "street name" and I do not provide my brokerage firm, bank, or other nominee with voting instructions, what happens?

If you are a beneficial owner and do not instruct your brokerage firm, bank, or other nominee how to vote your shares, your shares will be considered "uninstructed" and the question of whether your nominee will still be able to vote your shares depends on whether, pursuant to stock exchange rules, the particular proposal is deemed to be a "routine" matter. Brokerage firms, banks, and other nominees can use their discretion to vote "uninstructed" shares with respect to matters that are considered to be "routine," but not with respect to "non-routine" matters. Under applicable rules and interpretations, "non-routine" matters are matters that may substantially affect the rights or privileges of stockholders, such as elections of directors (even if not contested), mergers, stockholder proposals, executive compensation, and certain corporate governance proposals, even if management-supported.

Accordingly, your brokerage firm, bank, or other nominee may vote your shares on Proposal Two. Your brokerage firm, bank, or other nominee may not, however, vote your shares on Proposal One without your instructions, which would result in a "broker non-vote" and your shares would not be counted as having been voted on Proposal One. Please instruct your brokerage firm, bank, or other nominee to ensure that your vote will be counted.

If you are a beneficial owner of shares held in street name, and you do not plan to attend the Annual Meeting, in order to ensure your shares are voted in the way you would prefer, you must provide voting instructions to your brokerage firm, bank, or other nominee by the deadline provided in the materials you receive from your nominee.

## What are "broker non-votes"?

As discussed above, when a beneficial owner of shares held in "street name" does not give instructions to the brokerage firm, bank, or other nominee holding the shares as to how to vote on matters deemed to be "non-routine," the brokerage firm, bank, or other nominee cannot vote the shares. These unvoted shares are counted as "broker non-votes."

## How are votes counted?

Votes will be counted by the inspector of election appointed for the Annual Meeting, who will separately count:

- For the proposal to elect three Class I directors, votes "FOR," "WITHHOLD," and broker non-votes; and,
- For the proposal to ratify the selection of PwC as our independent registered public accounting firm for the fiscal year ending January 31, 2022, votes "FOR," "AGAINST," and abstentions.

# How many votes are needed to approve each proposal?

Proposal One. Directors are elected by a plurality vote. "Plurality" means that the three director nominees for Class I who receive the largest number of votes cast "FOR" such nominees will be elected as directors. As a result, any shares not voted "FOR" a particular nominee, whether as a result of a "WITHHOLD" vote or a broker non-vote (in other words, where a brokerage firm has not received voting instructions from the beneficial owner and for which the brokerage firm does not have discretionary power to vote on a particular matter), will not be counted in such nominee's favor and will have no effect on the outcome of the election. You may vote "FOR" or "WITHHOLD" on each of the nominees for election as a director.

Proposal Two. The ratification of the selection of PwC as our independent registered public accounting firm for the fiscal year ending January 31, 2022 requires the affirmative vote of a majority of the voting power of the shares of our common stock present virtually or by proxy during the Annual Meeting and entitled to vote thereon to be approved. Abstentions are considered shares present and entitled to vote on this proposal, and thus, will have the same effect as a vote "AGAINST" this proposal. Broker non-votes will have no effect on the outcome of this proposal.

## What is the quorum requirement?

A quorum of stockholders is necessary to hold a valid Annual Meeting. A quorum will be present if stockholders holding at least a majority of the voting power of the outstanding shares entitled to vote at the Annual Meeting are present at the Annual Meeting either by virtual attendance or by proxy. On the Record Date, there were 296,127,923 shares of our common stock outstanding and entitled to vote.

Your shares will be counted as present only if you submit a valid proxy (or one is submitted on your behalf by your brokerage, bank, or other nominee) or if you vote online during the Annual Meeting. Abstentions and broker nonvotes will be counted towards the quorum requirement. If there is no quorum, the chairperson of the Annual Meeting or holders of a majority of the voting power of the shares present at the Annual Meeting may adjourn the Annual Meeting to another date.

# How can I find out the results of the voting at the Annual Meeting?

We expect that preliminary voting results will be announced at the Annual Meeting. In addition, final voting results will be published in a Current Report on Form 8-K that we expect to file within four business days after the Annual Meeting. If final voting results are not available to us in time to file a Form 8-K within four business days after the Annual Meeting, we intend to file a Form 8-K to publish preliminary results and, within four business days after the final results are known to us, file an amendment to the Form 8-K to publish the final results.

# When are stockholder proposals due for next year's annual meeting?

Requirements for stockholder proposals to be considered for inclusion in our proxy materials. To be considered for inclusion in next year's proxy materials, stockholder proposals submitted pursuant to Rule 14a-8 under the Securities Exchange Act of 1934, as amended (Exchange Act), must be submitted in writing by January 27, 2022, to our Secretary at Suite 3A, 106 East Babcock Street, Bozeman, Montana 59715, Attention: Secretary.

Requirements for stockholder proposals to be brought before the annual meeting. Our amended and restated bylaws provide that, for stockholder proposals that are not to be included in next year's proxy materials to be considered at an annual meeting, stockholders must give timely advance written notice thereof to our Secretary at Suite 3A, 106 East Babcock Street, Bozeman, Montana 59715, Attention: Secretary. In order to be considered timely, notice of a proposal (including a director nomination) for consideration at the 2022 annual meeting of stockholders that is not to be included in next year's proxy materials must be received by our Secretary in writing not later than the close of business on April 9, 2022 nor earlier than the close of business on March 10, 2022. However, if our 2022 annual meeting of stockholders is not held between June 8, 2022 and August 7, 2022, the notice must be received (A) not earlier than the close of business on the 120th day prior to the 2022 annual meeting of stockholders, and (B) not later than the close of business on the later of the 90th day prior to the 2022 annual meeting of stockholders or, if later than the 90th day prior to the 2022 annual meeting of stockholders, the 10th day following the day on which public announcement of the date of the 2022 annual meeting is first made. Any such notice to the Secretary must include the information required by our amended and restated bylaws.

# Who is paying for this proxy solicitation?

We will pay for the cost of soliciting proxies. In addition to these proxy materials, our directors and employees may also solicit proxies in person, by telephone, or by other means of communication. Directors and employees will not be paid additional compensation for soliciting proxies. We may reimburse brokerage firms, banks, and other nominees for the cost of forwarding proxy materials to beneficial owners. If you choose to access the proxy materials and/or vote over the internet, you are responsible for any internet access charges you may incur.

#### INFORMATION REGARDING THE BOARD OF DIRECTORS AND CORPORATE GOVERNANCE

The following table sets forth, for the Class I nominees for election at the Annual Meeting and our other directors who will continue in office after the Annual Meeting, their ages, independence, and position or office held with us as of April 30, 2021:

Name	Age	Independent	Title
Class I director nominees <sup>(1)</sup>			
Benoit Dageville	54		President of Products and Director
Mark S. Garrett <sup>(2)(4)</sup>	63	$\overline{\checkmark}$	Director
Jayshree V. Ullal <sup>(3)</sup>	60	$\overline{\checkmark}$	Director
Class II directors <sup>(1)</sup>			
Kelly A. Kramer <sup>(2)</sup>	53	$\checkmark$	Director
Frank Slootman	62		Chief Executive Officer and Chairman
Michael L. Speiser <sup>(3)(4)*</sup>	50	$\overline{\checkmark}$	Director
Class III directors <sup>(1)</sup>			
Teresa Briggs <sup>(2)</sup>	60	$\checkmark$	Director
Jeremy Burton <sup>(4)</sup>	53	$\checkmark$	Director
Carl M. Eschenbach <sup>(3)</sup>	54	$\checkmark$	Director
John D. McMahon <sup>(3)</sup>	65	$\overline{\checkmark}$	Director

<sup>\*</sup> Lead independent director.

Set forth below is biographical information for the Class I director nominees and each person whose term of office as a director will continue after the Annual Meeting. This includes information regarding each director's experience, qualifications, attributes, or skills that led our board of directors to recommend them for board service.

# Nominees for Election at the Annual Meeting

**Benoit Dageville** is one of our co-founders and has served as a member of our board of directors since August 2012. Dr. Dageville currently serves as our President of Products, and previously served as our Chief Technology Officer from August 2012 to May 2019. Before our founding, Dr. Dageville served in various engineering roles at Oracle Corporation, a software and technology company, including as Architect in the Manageability Group from January 2002 to July 2012. Dr. Dageville holds B.S., M.S., and Ph.D. degrees in Computer Science from Jussieu University. Dr. Dageville is qualified to serve on our board of directors because of his experience and perspective as one of our co-founders as well as his extensive experience driving product innovation.

*Mark S. Garrett* has served as a member of our board of directors since April 2018. Mr. Garrett served as Executive Vice President and Chief Financial Officer of Adobe Systems Incorporated, a global software company, from February 2007 to April 2018. From June 2004 to February 2007, Mr. Garrett served as Senior Vice President and Chief Financial Officer of the Software Group of EMC Corporation, a computer data storage company. Mr. Garrett currently serves on the board of directors of GoDaddy Inc., Pure Storage, Inc., Cisco Systems, Inc., and NightDragon Acquisition Corp. Mr. Garrett intends to step down from the board of directors of Pure Storage, Inc. by the end of calendar year 2021. He previously served on the board of directors of Informatica Corporation, from October 2008 to August 2015, and Model N, Inc., from January 2008 to May 2016. Mr. Garrett holds a B.S. degree in Accounting and Marketing from Boston University and an M.B.A. degree from Marist College. Mr. Garrett is qualified to serve on our board of directors because of his financial expertise and management experience.

<sup>(1)</sup> Class I director nominees are up for election at the Annual Meeting, and will continue in office until the 2024 annual meeting of stockholders. Class II directors will continue in office until the 2022 annual meeting of stockholders. Class III directors will continue in office until the 2023 annual meeting of stockholders.

<sup>(2)</sup> Member of the audit committee.

<sup>(3)</sup> Member of the compensation committee.

<sup>(4)</sup> Member of the nominating and governance committee.

Jayshree V. Ullal has served on our board of directors since June 2020. Since October 2008, Ms. Ullal has served as President, Chief Executive Officer, and director of Arista Networks, Inc., a cloud networking company. From September 1993 to May 2008, Ms. Ullal served in various positions at Cisco Systems, Inc., a worldwide technology company, with her last position as senior vice president of the data center, switching and services group. Ms. Ullal holds a B.S. degree in Engineering (Electrical) from San Francisco State University and an M.S. degree in Engineering Management from Santa Clara University. She is a 2013 recipient of the Santa Clara University School of Engineering Distinguished Engineering Alumni Award. Ms. Ullal is qualified to serve on our board of directors because of her extensive experience as a senior executive and chief executive officer in the cloud computing industry.

## Directors Continuing in Office Until the 2022 Annual Meeting of Stockholders

Kelly A. Kramer has served as a member of our board of directors since January 2020. From January 2015 to December 2020, Ms. Kramer served as Executive Vice President and Chief Financial Officer of Cisco Systems, Inc., a worldwide technology company. From January 2012 to January 2015, Ms. Kramer served in various finance roles at Cisco, including Senior Vice President, Corporate Finance and Senior Vice President, Business Technology and Operations Finance. Prior to Cisco, she served in various finance roles at GE Healthcare Systems, GE Healthcare Diagnostic Imaging, and GE Healthcare Biosciences. Ms. Kramer currently serves on the board of directors of Gilead Sciences, Inc. and Coinbase Global, Inc. Ms. Kramer holds a B.S. degree in Mathematics from Purdue University. Ms. Kramer is qualified to serve on our board of directors because of her financial expertise and management experience.

Frank Slootman has served as our Chief Executive Officer and as a member of our board of directors since April 2019 and as Chairman of our board of directors since December 2019. Before joining us, Mr. Slootman served as Chairman of the board of directors of ServiceNow, Inc., an enterprise IT cloud company, from October 2016 to June 2018. From May 2011 to April 2017, Mr. Slootman served as President and Chief Executive Officer and as a member of the board of directors of ServiceNow, Inc. From January 2011 to April 2011, Mr. Slootman served as Partner of Greylock Partners, a venture capital firm. From July 2009 to January 2011, Mr. Slootman served as President of the Backup Recovery Systems Division at EMC Corporation, a computer data storage company, and as an advisor from January 2011 to February 2012. From July 2003 until its acquisition by EMC in July 2009, Mr. Slootman served as President and Chief Executive Officer of Data Domain Corporation, an electronic storage solution company. Mr. Slootman previously served as a member of the board of directors of Pure Storage, Inc. from May 2014 to February 2020, and Imperva, Inc., from August 2011 to March 2016. Mr. Slootman holds undergraduate and graduate degrees in Economics from the Netherlands School of Economics, Erasmus University Rotterdam. Mr. Slootman is qualified to serve on our board of directors because of his management experience and business expertise, including his prior executive-level leadership and experience scaling companies, as well as his past board service at a number of other publicly traded companies.

Michael L. Speiser has served as a member of our board of directors since our inception in July 2012, and as our lead independent director since December 2019. Mr. Speiser also served as our Chief Executive Officer and Chief Financial Officer from August 2012 to June 2014. Since 2008, Mr. Speiser has served as a Managing Director at Sutter Hill Ventures, a venture capital firm. Mr. Speiser previously served on the board of directors of Pure Storage, Inc., ending in 2019, and currently serves on the board of several private companies. Mr. Speiser holds a B.A. in Political Science from the University of Arizona and an M.B.A. from Harvard Business School. Mr. Speiser is qualified to serve on our board of directors because of his leadership and operational experience in the technology industry and knowledge of high-growth companies.

# Directors Continuing in Office Until the 2023 Annual Meeting of Stockholders

Teresa Briggs has served as a member of our board of directors since December 2019. Ms. Briggs served as Vice Chair & West Region and San Francisco Managing Partner of Deloitte LLP, a global professional services firm, from June 2011 to April 2019, and as Managing Partner, Silicon Valley from June 2006 to June 2011. Ms. Briggs currently serves on the board of directors of ServiceNow, Inc., DocuSign, Inc., JAND, Inc. (dba Warby Parker), and VG Acquisition Corporation, and previously served on the board of directors of Deloitte USA LLP from January 2016 to March 2019. Ms. Briggs also served as an adjunct member of Deloitte's Center for Board Effectiveness. In 2019, she was a Distinguished Careers Fellow at Stanford University. Ms. Briggs holds a B.S. degree in Accounting from the University of Arizona, Eller College of Management. Ms. Briggs is qualified to serve on our board of directors because of her financial expertise and management experience.

Jeremy Burton has served as a member of our board of directors since March 2016. Since November 2018, Mr. Burton has served as the Chief Executive Officer of Observe, Inc., an information technology and services company. Prior to Observe, Mr. Burton served as Executive Vice President, Marketing & Corporate Development of Dell Technologies, a worldwide technology company, from September 2016 to April 2018, and in various roles at EMC Corporation, including as President of Products from April 2014 to September 2016 and Executive Vice President and Chief Marketing Officer from March 2010 to March 2014. Mr. Burton holds a B.Eng. (Hons) degree in Information Systems Engineering from the University of Surrey. Mr. Burton is qualified to serve on our board of directors because of his operational and marketing expertise.

Carl M. Eschenbach has served as a member of our board of directors since May 2019. Since April 2016, Mr. Eschenbach has been a managing member at Sequoia Capital Operations, LLC, a venture capital firm. Prior to joining Sequoia Capital, Mr. Eschenbach spent 14 years at VMware, Inc., a global virtual infrastructure software provider, most recently as its President and Chief Operating Officer, a role he held from December 2012 to March 2016. Mr. Eschenbach served as VMware's Co-President and Chief Operating Officer from April 2012 to December 2012, as Co-President, Customer Operations from January 2011 to April 2012, and as Executive Vice President of Worldwide Field Operations from May 2005 to January 2011. Mr. Eschenbach currently serves on the board of directors of UiPath, Inc., Zoom Video Communications, Inc., Workday, Inc., and Palo Alto Networks, Inc., as well as several private companies. Mr. Eschenbach holds an Electronics Technician diploma from DeVry University. Mr. Eschenbach is qualified to serve on our board of directors because of his operational and sales experience in the technology industry and knowledge of high-growth companies.

John D. McMahon has served as a member of our board of directors since September 2013. From April 2008 to September 2011, Mr. McMahon served as Senior Vice President, Worldwide Sales and Services at BMC Software, Inc., a computer software company, after BMC's acquisition of BladeLogic, Inc., a computer software company, where he served as Chief Operating Officer from August 2005 to April 2008. Prior to BladeLogic, Mr. McMahon was Senior VP-Worldwide Sales at Ariba, Inc. Preceding Ariba, Mr. McMahon served as Executive VP-Worldwide Sales at GeoTel Communications, LLC, which was acquired by Cisco Systems, Inc., and earlier as Executive VP-Worldwide Sales at Parametric Technology Corporation. Mr. McMahon serves on the board of directors of MongoDB, Inc., as well as several private companies. Mr. McMahon holds a B.S.E.E. degree in Electrical Engineering from the New Jersey Institute of Technology. Mr. McMahon is qualified to serve on our board of directors because of his software sales experience.

## **Independence of our Board of Directors**

Our Class A common stock is listed on the New York Stock Exchange (NYSE). Under the listing standards of the NYSE, independent directors must comprise a majority of a listed company's board of directors. In addition, the listing standards of the NYSE require that, subject to specified exceptions, each member of a listed company's audit, compensation, and nominating and governance committees be independent. Under the listing standards of the NYSE, a director will only qualify as an "independent director" if the listed company's board of directors affirmatively determines that the director does not have a material relationship with the company (either directly or as a partner, shareholder, or officer of an organization that has a relationship with the company) that, in the opinion of the listed company's board of directors, would interfere with the exercise of independent judgment in carrying out the responsibilities of a director.

Audit committee members must also satisfy the additional independence criteria set forth in Rule 10A-3 under the Exchange Act and the listing standards of the NYSE. Compensation committee members must also satisfy the additional independence criteria set forth in Rule 10C-1 under the Exchange Act and the listing standards of the NYSE.

Our board of directors has undertaken a review of the independence of each director. Based on information provided by each director concerning his or her background, employment, and affiliations, our board of directors has affirmatively determined that each of our directors, other than Mr. Slootman and Dr. Dageville, is "independent" as that term is defined under the listing standards of the NYSE and the applicable rules and regulations of the SEC. In making these affirmative determinations, our board of directors considered the current and prior relationships that each non-employee director has with our company and all other facts and circumstances our board of directors deemed relevant in determining their independence, including the beneficial ownership of our capital stock by each non-employee director, and the transactions involving them described in the section titled "Transactions with Related Persons."

# **Board Leadership**

Our nominating and governance committee periodically considers the leadership structure of our board of directors and makes such recommendations to our board of directors as our nominating and governance committee deems appropriate. Our corporate governance guidelines also provide that, when the positions of chairperson and chief executive officer are held by the same person, the independent members of our board of directors may designate a "lead independent director."

Currently, our board of directors believes that it is in the best interests of our company and our stockholders for our Chief Executive Officer, Mr. Slootman, to serve as both Chief Executive Officer and Chairman given his knowledge of our company and industry and his strategic vision. Because Mr. Slootman has served and continues to serve in both these roles, our board of directors has appointed a lead independent director, Michael L. Speiser. As lead independent director, Mr. Speiser provides leadership to our board of directors if circumstances arise in which the role of Chief Executive Officer and Chairman of our board of directors may be, or may be perceived to be, in conflict, and performs such additional duties as our board of directors may otherwise determine and delegate, including (i) presiding at meetings of our board of directors at which the Chairman is not present, (ii) convening meetings of the independent members of our board of directors, and (iii) serving as liaison between our Chairman and our independent directors. Our board of directors believes that its independence and oversight of management is maintained effectively through this leadership structure, the composition of our board of directors, and sound corporate governance policies and practices.

# Role of the Board in Risk Oversight

Our board of directors oversees our risk management processes, which are designed to support the achievement of organizational objectives, improve long-term organizational performance, and enhance stockholder value while mitigating and managing identified risks. A fundamental part of our approach to risk management is not only understanding the most significant risks we face as a company and the necessary steps to manage those risks, but also deciding what level of risk is appropriate for our company. Our board of directors plays an integral role in guiding management's risk tolerance and determining an appropriate level of risk.

While our full board of directors has overall responsibility for evaluating key business risks, its committees monitor and report to our board of directors on certain risks. Our audit committee monitors our major financial, reporting, and cybersecurity risks, and the steps our management has taken to identify and control these exposures, including by reviewing and setting guidelines, internal controls, and policies that govern the process by which risk assessment and management is undertaken. Our audit committee also monitors compliance with legal and regulatory requirements, and directly supervises our internal audit function. Our compensation committee assesses and monitors whether any of our compensation policies and programs have the potential to encourage excessive risk-taking, and also plans for leadership succession. Our nominating and governance committee oversees risks associated with director independence and the composition and organization of our board of directors, monitors the effectiveness of our corporate governance guidelines, and provides general oversight of our other corporate governance policies and practices.

In connection with its reviews of the operations of our business, our full board of directors addresses holistically the primary risks associated with our business, as well as the key risk areas monitored by its committees, including cybersecurity risks. Our board of directors appreciates the evolving nature of our business and industry and is actively involved in monitoring new threats and risks as they emerge. In particular, our board of directors is committed to the prevention, timely detection, and mitigation of the effects of cybersecurity threats or incidents. Further, our board of directors has been closely monitoring the rapidly evolving COVID-19 pandemic, its potential effects on our business, and related risk mitigation strategies.

At periodic meetings of our board of directors and its committees, management reports to and seeks guidance from our board and its committees with respect to the most significant risks that could affect our business, such as legal risks, cybersecurity and privacy risks, and financial, tax, and audit-related risks. In addition, among other matters, management provides our audit committee periodic reports on our compliance programs and investment policy and practices.

# **Board Meetings and Committees**

Our board of directors is responsible for the oversight of management and the strategy of our company and for establishing corporate policies. Our board of directors meets periodically during the year to review significant developments affecting us and to act on matters requiring the approval of our board of directors. Our board of directors met five times during our last fiscal year. Our board of directors has established an audit committee, a compensation committee, and a nominating and governance committee. The audit committee met six times during our last fiscal year. The nominating and governance committee met three times during our last fiscal year, each director attended at least 75% of the aggregate of (i) the total number of meetings of our board of directors held during the period for which he or she had been a director and (ii) the total number of meetings held by all committees of our board of directors on which he or she served during the periods that he or she served. We encourage our directors and nominees for director to attend our Annual Meeting.

As required under applicable NYSE listing standards, our non-management directors met four times during our last fiscal year in regularly scheduled executive sessions at which only non-management directors were present. Mr. Speiser, our lead independent director, presided over these executive sessions.

The composition and responsibilities of each of the standing committees of our board of directors are described below. Members serve on these committees until their resignation or until otherwise determined by our board of directors. Our board of directors may establish other committees as it deems necessary or appropriate from time to time.

#### Audit Committee

Our audit committee consists of Teresa Briggs, Kelly A. Kramer, and Mark S. Garrett, who serves as the committee's chair. Our board of directors has determined that each of our audit committee members satisfies the independence requirements under the NYSE listing standards and Rule 10A-3(b)(1) of the Exchange Act. Each member of our audit committee can read and understand fundamental financial statements in accordance with applicable requirements, and our board of directors has determined that each of Ms. Briggs, Mr. Garrett, and Ms. Kramer is an "audit committee financial expert" within the meaning of SEC regulations. Our board of directors has determined that the simultaneous service by Ms. Briggs and Mr. Garrett on the audit committee of more than three public companies does not impair her or his ability to effectively serve on our audit committee. In arriving at these determinations, our board of directors has examined each audit committee member's scope of experience, the time commitment associated with service on other audit committees, including the fact that Mr. Garrett intends to step down from the board of directors of Pure Storage, Inc. by the end of calendar year 2021, and other relevant factors.

The principal duties and responsibilities of our audit committee include, among other things:

- selecting a qualified firm to serve as the independent registered public accounting firm to audit our financial statements;
- helping to ensure the independence and performance of the independent registered public accounting firm;
- helping to maintain and foster an open avenue of communication between management and the independent registered public accounting firm;
- discussing the scope and results of the audit with the independent registered public accounting firm, and reviewing, with management and the independent accounting firm, our interim and year-end operating results;
- developing and overseeing procedures for employees to submit concerns anonymously about questionable accounting or audit matters;
- reviewing our policies on risk assessment and risk management, including information security policies and practices;
- overseeing the organization and performance of our internal audit function;
- establishing our investment policy to govern our cash investment program;

- reviewing related party transactions;
- obtaining and reviewing a report by the independent registered public accounting firm at least annually that describes its internal quality-control procedures, any material issues with such procedures, and any steps taken to deal with such issues when required by applicable law; and
- approving (or, as permitted, pre-approving) all audit and all permissible non-audit services to be performed by the independent registered public accounting firm.

Our audit committee operates under a written charter that satisfies the applicable listing standards of the NYSE.

# Compensation Committee

Our compensation committee consists of Carl M. Eschenbach, John D. McMahon, Michael L. Speiser, and Jayshree V. Ullal, who serves as the committee's chair. Our board of directors has determined that each of our compensation committee members is independent under NYSE listing standards. The compensation committee has a compensation subcommittee, consisting of Mr. Eschenbach, Ms. Ullal, and Mr. McMahon, to which our board of directors has delegated the responsibility for approving transactions between us and our officers and directors that are within the scope of Rule 16b-3 promulgated under the Exchange Act. Each of Mr. Eschenbach, Ms. Ullal, and Mr. McMahon is a "non-employee director" as defined in Rule 16b-3 under the Exchange Act.

The principal duties and responsibilities of our compensation committee include, among other things:

- approving the retention of compensation consultants and outside service providers and advisors to the committee:
- reviewing and approving, or recommending that our board of directors approve, the compensation, individual and corporate performance goals and objectives and other terms of employment of our executive officers, including evaluating the performance of our Chief Executive Officer and, with his assistance, that of our other executive officers:
- reviewing and recommending to our board of directors the compensation of our directors;
- administering our equity and non-equity incentive plans;
- reviewing our practices and policies of employee compensation as they relate to risk management and risk-taking incentives;
- reviewing and evaluating succession plans for our executive officers and making recommendations to our board of directors with respect to the selection of appropriate individuals to succeed these positions;
- preparing the compensation committee report required to be included in our proxy statement under the rules and regulations of the SEC;
- reviewing and approving, or recommending that our board of directors approve, incentive compensation and equity plans; and
- reviewing and establishing general policies relating to compensation and benefits of our employees and reviewing our overall compensation philosophy.

Our compensation committee operates under a written charter that satisfies the applicable listing standards of the NYSE.

# Processes and Procedures for Compensation Decisions

Our compensation committee is primarily responsible for establishing and reviewing our overall compensation strategy. In addition, our compensation committee oversees our compensation and benefit plans and policies, administers our equity incentive plans, and reviews and approves all compensation decisions relating to our executive officers, including our Chief Executive Officer. Our compensation committee considers recommendations from our Chief Executive Officer regarding the compensation of our executive officers other than himself.

In connection with our initial public offering (IPO), our compensation committee adopted an Equity Award Policy, pursuant to which it delegated authority to our Chief Executive Officer, in his capacity as a member of our board of directors, to grant, without any further action required by our board of directors or compensation committee, certain stock options, restricted stock units, and other equity incentive awards to our employees and other service providers who are neither executive officers nor certain other members of management. As part of its oversight function, our compensation committee reviews on a quarterly basis the grants awarded under the Equity Award Policy. The delegation of authority under the Equity Award Policy is not exclusive, and both our board of directors and our compensation committee retain the right to grant equity awards.

Under its charter, our compensation committee has the right to retain or obtain the advice of compensation consultants, independent legal counsel, and other advisers. During the fiscal year ended January 31, 2021, our compensation committee retained Compensia, Inc. (Compensia), a compensation consulting firm with compensation expertise relating to technology companies, to provide it with market information, analysis, and other advice relating to executive compensation on an ongoing basis. Compensia was engaged directly by our compensation committee to, among other things, assist in developing an appropriate group of peer companies to help us determine the appropriate level of overall compensation for our executive officers and non-employee directors, as well as to assess each separate element of executive officer and non-employee director compensation, with a goal of ensuring that the compensation we offer to our executive officers and non-employee directors is competitive, fair, and appropriately structured. Compensia does not provide any non-compensation related services to us, and maintains a policy that is specifically designed to prevent any conflicts of interest. In addition, our compensation committee has assessed the independence of Compensia, taking into account, among other things, the factors set forth in Exchange Act Rule 10C-1 and the listing standards of the NYSE, and concluded that no conflict of interest exists with respect to the work that Compensia performs for our compensation committee.

## Compensation Committee Interlocks and Insider Participation

None of the members of the compensation committee are currently, or have been at any time, one of our officers or employees, except Michael L. Speiser who served as our Chief Executive Officer and Chief Financial Officer from August 2012 to June 2014. None of our executive officers currently serve, or have served during the last year, as a member of the board of directors or compensation committee of any entity that has one or more executive officers serving as a member of our board of directors or compensation committee.

## Nominating and Governance Committee

Our nominating and governance committee consists of Jeremy Burton, Mark S. Garrett, and Michael L. Speiser, who serves as the committee's chair. Our board of directors has determined that each member of the nominating and governance committee is independent under the NYSE listing standards.

The nominating and governance committee's responsibilities include, among other things:

- identifying, evaluating, and recommending that our board of directors approve, nominees for election to our board of directors and its committees;
- approving the retention of director search firms;
- evaluating the performance of our board of directors, committees of our board of directors, and of individual directors;
- considering and making recommendations to our board of directors regarding the composition of our board of directors and its committees; and
- evaluating the adequacy of our corporate governance practices and reporting.

Our nominating and governance committee operates under a written charter that satisfies the applicable listing standards of the NYSE.

#### Nomination to the Board of Directors

Candidates for nomination to our board of directors are selected by our board of directors based on the recommendation of the nominating and governance committee in accordance with the committee's charter, our policies, our amended and restated certificate of incorporation and amended and restated bylaws, our corporate governance guidelines, and the requirements of applicable law. In recommending candidates for nomination, the nominating and governance committee considers candidates recommended by directors, officers, and employees, as well as candidates that are properly submitted by stockholders in accordance with our policies and amended and restated bylaws, using the same criteria to evaluate all such candidates.

A stockholder that wishes to recommend a candidate for election to the board of directors may send a letter directed to our Secretary at Suite 3A, 106 East Babcock Street, Bozeman, Montana 59715. The letter must include, among other things, the candidate's name, business and residence address, biographical data, and the number of Snowflake shares held. Additional information regarding the process and required information to properly and timely submit stockholder nominations for candidates for membership on our board of directors is set forth in our amended and restated bylaws and corporate governance guidelines.

Evaluations of candidates generally involve a review of background materials, internal discussions, and interviews with selected candidates as appropriate and, in addition, the nominating and governance committee may engage consultants or third-party search firms to assist in identifying and evaluating potential nominees.

## **Director Qualifications**

In addition to the qualifications, qualities, and skills that are necessary to meet U.S. state and federal legal, regulatory and NYSE listing requirements and the provisions of our amended and restated certificate of incorporation, amended and restated bylaws, corporate governance guidelines, and charters of the board committees, our board of directors will consider the following factors in considering director candidates: (i) relevant expertise to offer advice and guidance to management, (ii) sufficient time to devote to Snowflake's affairs, (iii) excellence in his or her field, (iv) the ability to exercise sound business judgment, (v) diversity of background and experience, and (vi) commitment to rigorously represent the long-term interests of Snowflake's stockholders.

When considering nominees, our board of directors and nominating and governance committee may take into consideration many other factors including, among other things, the current composition of our board of directors, Snowflake's current operating requirements, the candidates' character, integrity, judgment, independence, areas of expertise, corporate experience, length of service, and potential conflicts of interest, the candidates' other commitments, and the long-term interests of our stockholders. Our board of directors and nominating and governance committee evaluates the foregoing factors, among others, and does not assign any particular weighting or priority to any of the factors.

# Stockholder Communications with the Board of Directors

Stockholders or interested parties who wish to communicate with our board of directors or with an individual director may do so by mail to our board of directors or the individual director, care of our Secretary at Suite 3A, 106 East Babcock Street, Bozeman, Montana 59715. In accordance with our corporate governance guidelines, our General Counsel or legal department, in consultation with appropriate directors as deemed necessary by the General Counsel, will review all incoming stockholder communications (except for mass mailings, product complaints or inquiries, job inquiries, business solicitations, and patently offensive or otherwise inappropriate material) and, if appropriate, will route such communications to the appropriate director(s) or, if none is specified, to the chairperson of the board of directors or the lead independent director.

# **Corporate Governance Guidelines**

Our board of directors has adopted corporate governance guidelines to ensure that our board of directors has the necessary practices in place to review and evaluate Snowflake's business operations and make decisions that are independent of our management. The corporate governance guidelines set forth the practices our board of directors follows with respect to board composition and selection, board meetings and involvement of senior management, executive officer performance evaluation and succession planning, board compensation, director education, and conflicts of interest. The corporate governance guidelines, as well as the charters for each committee of our board of directors, are posted on our website at investors.snowflake.com.

## **Global Code of Conduct and Ethics**

We have adopted a Global Code of Conduct and Ethics that applies to all our employees, officers, contractors, and directors, including our principal executive officer, principal financial officer, and principal accounting officer or controller, or persons performing similar functions. The full text of our Global Code of Conduct and Ethics is posted on our website at investors.snowflake.com. We intend to disclose on our website any future amendments of our Global Code of Conduct and Ethics or waivers that exempt any principal executive officer, principal financial officer, principal accounting officer or controller, persons performing similar functions, or our directors from provisions in the Global Code of Conduct and Ethics. Information contained on, or that can be accessed through, our website is not incorporated by reference into this Proxy Statement, and you should not consider information on our website to be part of this Proxy Statement.

# Prohibition on Hedging, Short Sales, and Pledging

Our board of directors has adopted an insider trading policy that applies to all of our employees, officers, contractors, and directors. This policy prohibits hedging or monetization transactions with respect to our common stock, including through the use of financial instruments such as prepaid variable forwards, equity swaps, and collars. In addition, our insider trading policy prohibits trading in derivative securities related to our common stock, which include publicly traded call and put options, engaging in short selling of our common stock, purchasing our common stock on margin or holding it in a margin account, and pledging our shares as collateral for a loan.

#### DIRECTOR COMPENSATION

# **Director Compensation Table**

The following table sets forth information regarding compensation earned by or paid to our directors for the fiscal year ended January 31, 2021, other than Frank Slootman, our Chief Executive Officer and Chairman, who is also a member of our board of directors but did not receive any additional compensation for service as a director. The compensation of Mr. Slootman as a named executive officer is set forth below under "Executive Compensation—Summary Compensation Table." The table below includes information regarding the compensation earned by or paid to Thierry Cruanes, our Chief Technology Officer, and Benoit Dageville, our President of Products, who are employees and were members of our board of directors during the fiscal year ended January 31, 2021, but did not receive any additional compensation for service as a director:

N.	Fees Earned or Paid in	Option Awards	T ( 1 (0)(7)
Name	<b>Cash (\$)</b>	<b>(</b> \$) <sup>(1)</sup>	
Teresa Briggs	10,000	_	10,000
Jeremy Burton	8,500		8,500
Thierry Cruanes <sup>(2)</sup>	<del>_</del>	_	_
Benoit Dageville <sup>(3)</sup>	_		_
Carl M. Eschenbach	9,000	_	9,000
Mark S. Garrett	13,500		13,500
Kelly A. Kramer	10,000	_	10,000
John D. McMahon	9,000		9,000
Michael L. Speiser	14,625		14,625
Jayshree V. Ullal <sup>(4)</sup>	10,875	1,970,788	1,981,663
John L. Walecka <sup>(5)</sup>	<del></del>		_
Kevin Wang <sup>(6)</sup>	_		_

<sup>(1)</sup> The amount reported in this column represents the aggregate grant-date fair value of an equity award granted to a director during the fiscal year ended January 31, 2021 under our 2012 Equity Incentive Plan (2012 Plan), computed in accordance with Financial Accounting Standard Board (FASB) Accounting Standards Codification, Topic 718 (ASC Topic 718). The assumptions used in calculating the grant-date fair value of the equity award reported in this column are set forth in the notes to our audited consolidated financial statements included in our Annual Report on Form 10-K for the fiscal year ended January 31, 2021. This amount does not reflect the actual economic value that may be realized by the director.

<sup>(2)</sup> During the fiscal year ended January 31, 2021, Dr. Cruanes earned (i) a base salary of \$300,000, (ii) \$96,598 pursuant to a bonus earned based on the achievement of company performance goals under our Cash Incentive Bonus Plan as determined by our compensation committee, (iii) \$3,402 as an additional cash bonus payment under our Cash Incentive Bonus Plan to reflect our compensation committee's assessment of the extraordinary efforts of our executives during the fiscal year, and (iv) \$567 of life insurance premiums paid by us on behalf of Dr. Cruanes, all of which was earned his role as our Chief Technology Officer. Dr. Cruanes resigned as a member of our board of directors in June 2020.

<sup>(3)</sup> During the fiscal year ended January 31, 2021, Dr. Dageville earned (i) a base salary of \$300,000, (ii) \$96,598 pursuant to a bonus earned based on the achievement of company performance goals under our Cash Incentive Bonus Plan as determined by our compensation committee, (iii) \$3,402 as an additional cash bonus payment under our Cash Incentive Bonus Plan to reflect our compensation committee's assessment of the extraordinary efforts of our executives during the fiscal year, and (iv) \$567 of life insurance premiums paid by us on behalf of Dr. Dageville, all of which was earned in his role as our President of Products.

<sup>(4)</sup> Ms. Ullal joined our board of directors in June 2020.

<sup>(5)</sup> Mr. Walecka resigned as a member of our board of directors in June 2020.

<sup>(6)</sup> Mr. Wang resigned as a member of our board of directors in June 2020.

<sup>(7)</sup> The following table sets forth information on stock options granted to non-employee directors and Drs. Cruanes and Dageville during the fiscal year ended January 31, 2021 and the aggregate number of shares of our common stock underlying outstanding stock options held by our non-employee directors and Drs. Cruanes and Dageville as of January 31, 2021:

Name	Shares Underlying Stock Options Granted During the Fiscal Year Ended January 31, 2021	Number of Shares Underlying Stock Options Held as of January 31, 2021
Teresa Briggs <sup>(1)</sup>	_	30,000
Jeremy Burton	_	477,546
Thierry Cruanes	_	1,560,000
Benoit Dageville	_	1,660,000
Carl M. Eschenbach	_	_
Mark S. Garrett	_	767,186
Kelly A. Kramer	_	50,000
John D. McMahon	_	889,016
Michael L. Speiser	_	_
Jayshree V. Ullal	50,000	50,000
John L. Walecka	_	_
Kevin Wang	_	_

<sup>(1)</sup> Held by The Teresa Briggs Trust, of which Ms. Briggs is a trustee.

# **Non-Employee Director Compensation**

We have adopted a Non-Employee Director Compensation Policy, pursuant to which our non-employee directors receive the following compensation.

# **Equity Compensation**

Each new non-employee director who joins our board of directors will automatically receive a restricted stock unit award (RSU) for Class A common stock having a value of \$440,000 based on the average fair market value of the underlying Class A common stock for the 20 trading days prior to and ending on the date of grant (Initial RSU). Each Initial RSU will vest over three years, with one-third of the Initial RSU vesting on the first, second, and third anniversary of the date of grant.

On the date of each annual meeting of our stockholders, each person who is then a non-employee director will automatically receive an RSU for Class A common stock having a value of \$300,000 based on the average fair market value of the underlying Class A common stock for the 20 trading days prior to and ending on the date of grant (Annual RSU); provided, that, for a non-employee director who was appointed to the board less than 365 days prior to the annual meeting of our stockholders, the \$300,000 will be pro-rated based on the number of days from the date of appointment until such annual meeting. Each Annual RSU will vest on the earlier of (i) the date of the following year's annual meeting of our stockholders (or the date immediately prior to the next annual meeting of our stockholders if the non-employee director's service as a director ends at such meeting due to the director's failure to be re-elected or the director not standing for re-election); or (ii) the first anniversary of the date of grant.

All outstanding awards held by each non-employee director who is in service as of immediately prior to a "Corporate Transaction" (as defined in the Non-Employee Director Compensation Policy) will become fully vested as of immediately prior to the closing of such Corporate Transaction.

# Cash Compensation

In addition, each non-employee director is entitled to receive the following cash compensation for services on our board of directors and its committees as follows:

- \$30,000 annual cash retainer for service as a board member and an additional annual cash retainer of \$15,000 for service as lead independent director of our board of directors, if any;
- \$10,000 annual cash retainer for service as a member of the audit committee and \$20,000 annual cash retainer for service as chair of the audit committee (in lieu of the committee member service retainer);

- \$6,000 annual cash retainer for service as a member of the compensation committee and \$13,500 annual cash retainer for service as chair of the compensation committee (in lieu of the committee member service retainer); and
- \$4,000 annual cash retainer for service as a member of the nominating and governance committee and \$7,500 annual cash retainer for service as chair of the nominating and governance committee (in lieu of the committee member service retainer).

The annual cash compensation amounts are payable in equal quarterly installments, in arrears following the end of each quarter in which the service occurred, pro-rated for any partial quarters.

## **Expenses**

We will reimburse each eligible non-employee director for ordinary, necessary, and reasonable out-of-pocket travel expenses to cover in-person attendance at and participation in meetings of our board of directors and any committee of the board. Our directors are also encouraged and provided with opportunities to participate in educational programs that would assist them in discharging their duties as a member of our board of directors. Pursuant to our corporate governance guidelines, we will reimburse each of our non-employee directors up to \$10,000 each fiscal year in connection with their participation in such programs.

# **Stock Ownership Guidelines**

In an effort to align our directors' and executive officers' interests with those of our stockholders, we have adopted stock ownership guidelines. Within five years of becoming subject to the guidelines, our non-employee directors are expected to hold Snowflake stock valued at not less than five times their total annual cash retainer for board and committee service. Within five years of becoming subject to the guidelines, our executive officers are expected to hold Snowflake stock valued at not less than a multiple of their annual base salaries, consisting of five times annual base salary for our Chief Executive Officer and Chief Financial Officer, and two times annual base salary for our other executive officers.

#### PROPOSAL ONE

# **ELECTION OF DIRECTORS**

Our board of directors currently consists of ten members and is divided into three classes. Each class consists, as nearly as possible, of one-third of the total number of directors, and each class has a three-year term. At each annual meeting of stockholders, the successors to directors whose terms then expire will be elected to serve from the time of election until the third annual meeting following the election and until his or her successor is duly elected and qualified, or until his or her earlier death, resignation or removal.

Our directors are divided into the three classes as follows:

- the Class I directors are Benoit Dageville, Mark S. Garrett, and Jayshree V. Ullal, whose terms will expire at the upcoming Annual Meeting;
- the Class II directors are Kelly A. Kramer, Frank Slootman, and Michael L. Speiser, whose terms will expire at the annual meeting of stockholders to be held in 2022; and
- the Class III directors are Teresa Briggs, Jeremy Burton, Carl M. Eschenbach, and John D. McMahon, whose terms will expire at the annual meeting of stockholders to be held in 2023.

Any additional directorships resulting from an increase in the number of directors will be distributed among the three classes so that, as nearly as possible, each class will consist of one-third of the directors. Vacancies on the board of directors may be filled only by persons elected by a majority of the remaining directors. A director elected by the board of directors to fill a vacancy in a class, including vacancies created by an increase in the number of directors, shall serve for the remainder of the full term of that class and until the director's successor is duly elected and qualified. The division of our board of directors into three classes with staggered three-year terms may delay or prevent a change of our management or a change in control of Snowflake.

Each of Dr. Dageville, Mr. Garrett, and Ms. Ullal is currently a member of our board of directors, and, at the recommendation of our nominating and governance committee, has been nominated for reelection to serve as a Class I director. Each of these nominees has agreed to stand for reelection at the Annual Meeting. Our management has no reason to believe that any nominee will be unable to serve. If elected at the Annual Meeting, each of these nominees would serve until the annual meeting of stockholders to be held in 2024 and until his or her successor has been duly elected and qualified, or until the director's earlier death, resignation, or removal.

Directors are elected by a plurality of the votes of the holders of shares present by virtual attendance or represented by proxy and entitled to vote on the election of directors. Accordingly, the three nominees receiving the highest number of "FOR" votes will be elected. Shares represented by executed proxies will be voted, if authority to do so is not withheld, for the election of the three nominees named above. If any nominee becomes unavailable for election as a result of an unexpected occurrence, shares that would have been voted for that nominee will instead be voted for the election of a substitute nominee proposed by our board of directors.

OUR BOARD OF DIRECTORS RECOMMENDS A VOTE <u>FOR</u> THE ELECTION OF EACH CLASS I DIRECTOR NOMINEE NAMED ABOVE.

#### PROPOSAL TWO

# RATIFICATION OF INDEPENDENT REGISTERED PUBLIC ACCOUNTING FIRM

The audit committee of our board of directors has selected PricewaterhouseCoopers LLP (PwC) as our independent registered public accounting firm for the fiscal year ending January 31, 2022, and has further directed that management submit the selection of PwC as our independent registered public accounting firm for ratification by the stockholders at the Annual Meeting. PwC has served as our independent registered public accounting firm since 2019. Representatives of PwC are expected to be present during the Annual Meeting. They will have an opportunity to make a statement if they so desire and will be available to respond to appropriate questions.

Neither our amended and restated bylaws nor other governing documents or law require stockholder ratification of the selection of PwC as our independent registered public accounting firm. However, the audit committee of our board of directors is submitting the selection of PwC to the stockholders for ratification as a matter of good corporate governance. If the stockholders fail to ratify the selection, the audit committee of our board of directors will review its future selection of PwC as our independent registered public accounting firm. Even if the selection is ratified, the audit committee of our board of directors may, in its sole discretion, direct the appointment of different independent auditors at any time during the fiscal year if they determine that such a change would be in the best interests of Snowflake and its stockholders.

The affirmative "FOR" vote of a majority of the voting power of the shares of our common stock present virtually or by proxy during the Annual Meeting and entitled to vote thereon will be required to ratify the selection of PwC. Abstentions are considered shares present and entitled to vote on this proposal and, thus, will have the same effect as a vote "AGAINST" this proposal.

# **Principal Accountant Fees and Services**

The following table represents aggregate fees billed to us by PwC for the periods set forth below.

	Fisc	Fiscal Year Ended January 31,			
	2021		2020		
		(in thousands)			
Audit Fees(1)	\$	4,329	\$	1,217	
Audit-Related Fees <sup>(2)</sup>		468		_	
Tax Fees <sup>(3)</sup>		250		_	
All Other Fees <sup>(4)</sup>		3		_	
Total Fees	\$	5,050	\$	1,217	

<sup>(1)</sup> Audit fees consist of fees for professional services provided in connection with the audit of our annual consolidated financial statements, reviews of our quarterly condensed consolidated financial statements, and statutory and regulatory filings or engagements. For the fiscal year ended January 31, 2021, this category also included fees for services provided in connection with our initial public offering.

# **Pre-Approval Policies and Procedures**

The audit committee approves all audit and non-audit related services that our independent registered public accounting firm provides to us in accordance with our Audit Committee Pre-Approval Policy for Services of Independent Auditor. Pre-approval may be given as part of our audit committee's approval of the scope of the engagement of the independent registered public accounting firm or on an individual, explicit, case-by-case basis before the independent registered public accounting firm is engaged to provide each service.

All of the services relating to the fees described in the table above were pre-approved by our audit committee in accordance with our audit committee's pre-approval policies and procedures.

<sup>(2)</sup> Audit-related fees consist of fees billed for assurance and related services that are reasonably related to the performance of the audit or review of our consolidated financial statements and not reported under "Audit Fees." This primarily consists of fees for services provided in connection with preparation for compliance with Section 404 the Sarbanes-Oxley Act of 2002, and fees for service organization control audits under Statement on Standards for Attestation Engagements No.18.

<sup>(3)</sup> Tax fees consist of fees for transfer pricing services and consultation on tax matters.

<sup>(4)</sup> All other fees consist of software subscription fees.

# **Change in Accountants**

On November 19, 2019, we dismissed Deloitte & Touche LLP as our independent auditors. On December 12, 2019, we retained PwC as our independent registered public accounting firm. The decision to change our independent auditors was approved by the audit committee of our board of directors.

Deloitte & Touche LLP did not issue a report on our audited financial statements for either of the fiscal years ended January 31, 2019 and January 31, 2020. We had no disagreements with Deloitte & Touche LLP on any matter of accounting principles or practices, financial statement disclosure, or auditing scope or procedure, which disagreements, if not resolved to its satisfaction, would have caused Deloitte & Touche LLP to make reference in connection with its opinion to the subject matter of the disagreement during the two fiscal years prior to its dismissal and the subsequent interim period through November 19, 2019. During the two most recent fiscal years preceding our dismissal of Deloitte & Touche LLP, and the subsequent interim period through November 19, 2019, there were no "reportable events" as such term is defined in Item 304(a)(1)(v) of Regulation S-K.

During the two years ended January 31, 2019 and through the period ended December 12, 2019, neither we, nor anyone acting on our behalf, consulted with PwC on matters that involved the application of accounting principles to a specified transaction, either completed or proposed, the type of audit opinion that might be rendered on our financial statements, or any other matter that was the subject of a disagreement as that term is used in Item 304 (a)(1)(iv) of Regulation S-K and the related instructions to Item 304 of Regulation S-K or a reportable event as that term is used in Item 304(a)(1)(v) and the related instructions to Item 304 of Regulation S-K.

Deloitte & Touche LLP has read the disclosures under the heading "Change in Accountants" included in this Proxy Statement pursuant to Section 14(a) of the Securities Exchange Act of 1934 (the Disclosures), and has the following comments:

- 1. Deloitte & Touche LLP agrees with the first sentence in the first paragraph and the statements made in the second paragraph of the Disclosures.
- 2. Deloitte & Touche LLP has no basis on which to agree or disagree with the second and third sentences in the first paragraph or the statements made in the third paragraph of the Disclosures.

OUR BOARD OF DIRECTORS RECOMMENDS A VOTE <u>FOR</u> THE RATIFICATION OF PRICEWATERHOUSECOOPERS LLP AS OUR INDEPENDENT REGISTERED PUBLIC ACCOUNTING FIRM

# REPORT OF THE AUDIT COMMITTEE OF THE BOARD OF DIRECTORS

The audit committee has reviewed and discussed the audited financial statements for the fiscal year ended January 31, 2021 with our management. The audit committee has also reviewed and discussed with PricewaterhouseCoopers LLP, our independent registered public accounting firm, the matters required to be discussed by Auditing Standard No. 1301, Communications with Audit Committees, as adopted by the Public Company Accounting Oversight Board (PCAOB). The audit committee has also received the written disclosures and the letter from PricewaterhouseCoopers LLP required by applicable requirements of the PCAOB regarding the independent accountants' communications with the audit committee concerning independence, and has discussed with PricewaterhouseCoopers LLP the accounting firm's independence. Based on the foregoing, the audit committee has recommended to our board of directors that the audited financial statements be included in our Annual Report on Form 10-K for the fiscal year ended January 31, 2021 and filed with the SEC.

Members of the Audit Committee Mark S. Garrett, Chair Teresa Briggs Kelly A. Kramer

The material in this report is not "soliciting material," is not deemed "filed" with the SEC and is not to be incorporated by reference in any filing of Snowflake under the Securities Act of 1933, as amended (Securities Act), or the Exchange Act, whether made before or after the date hereof and irrespective of any general incorporation language in any such filing.

## **EXECUTIVE OFFICERS**

The following table sets forth information for our executive officers as of April 30, 2021:

Name	Age	Title
Frank Slootman	62	Chief Executive Officer and Chairman
Michael P. Scarpelli	54	Chief Financial Officer
Benoit Dageville	54	President of Products and Director
Christopher W. Degnan	46	Chief Revenue Officer

Biographical information for Frank Slootman and Benoit Dageville is included above with the director biographies in the section titled "Information Regarding the Board of Directors and Corporate Governance."

*Michael P. Scarpelli* has served as our Chief Financial Officer since August 2019. Before joining us, Mr. Scarpelli served as Chief Financial Officer of ServiceNow, Inc. from August 2011 to August 2019. From July 2009 to August 2011, Mr. Scarpelli served as Senior Vice President of Finance and Business Operations of the Backup Recovery Systems Division at EMC Corporation. From September 2006 until its acquisition by EMC in July 2009, Mr. Scarpelli served as Chief Financial Officer of Data Domain Corporation. Mr. Scarpelli previously served as a member of the board of directors of Nutanix, Inc. from December 2013 to June 2020. Mr. Scarpelli holds a B.A. degree in Economics from the University of Western Ontario.

Christopher W. Degnan has served as our Chief Revenue Officer since August 2018, and previously served as our VP of Sales from July 2014 to August 2018, and as our Director, Sales from November 2013 to July 2014. Before joining us, Mr. Degnan served as AVP of the West at EMC Corporation from July 2013 to November 2013. From July 2012 until its acquisition by EMC in July 2013, Mr. Degnan served as VP Western Region at Aveksa, Inc., an identity and access management software company. From April 2004 to July 2012, Mr. Degnan served in various sales positions at EMC, including as District Sales Manager from June 2008 to July 2012. Mr. Degnan holds a B.A. degree in Human Resources from the University of Delaware.

#### EXECUTIVE COMPENSATION

Our compensation programs are designed to:

- attract, incentivize, and retain employees at the executive level who contribute to our long-term success;
- provide compensation packages to our executives that are fair and competitive, and that reward the achievement of our business objectives; and
- effectively align our executives' interests with those of our stockholders by focusing on long-term equity incentives that correlate with the creation of long-term value for our stockholders.

Under its charter, our compensation committee has the right to retain or obtain the advice of compensation consultants, independent legal counsel and other advisers. During the fiscal year ended January 31, 2021, our compensation committee retained Compensia to provide it with market information, analysis, and other advice relating to executive compensation on an ongoing basis. Compensia was engaged directly by our compensation committee to, among other things, assist in developing an appropriate group of peer companies to help us determine the appropriate level of overall compensation for our executive officers and non-employee directors, as well as to assess each separate element of executive officer and non-employee director compensation, with a goal of ensuring that the compensation we offer to our executive officers and non-employee directors is competitive, fair, and appropriately structured. Compensia does not provide any non-compensation related services to us.

Our named executive officers, consisting of our principal executive officer and the next two most highly compensated executive officers, for the fiscal year ended January 31, 2021 were:

- Frank Slootman, our Chief Executive Officer and Chairman;
- Michael P. Scarpelli, our Chief Financial Officer; and
- Christopher W. Degnan, our Chief Revenue Officer.

## **Summary Compensation Table**

The following table presents all of the compensation awarded to or earned by or paid to our named executive officers for the fiscal year ended January 31, 2021 and 2020.

Name and Principal Position	Fiscal Year Ended January 31,	Salary (\$)	Bonus (\$) <sup>(1)</sup>	Option Awards (\$) <sup>(2)</sup>	Non-Equity Incentive Plan Compensation (\$) <sup>(3)</sup>	All Other Compensation (\$) <sup>(4)</sup>	Total (\$)
Frank Slootman	2021	375,000	12,759	_	362,241	708	750,708
Chief Executive Officer and Chairman	2020	287,981 <sup>(5)</sup>	_	59,874,582	307,886	233	60,470,682
Michael P. Scarpelli	2021	300,000	10,207	_	289,793	708	600,708
Chief Financial Officer	2020	138,461 <sup>(6)</sup>	_	20,157,901	150,730	146	20,447,238
Christopher W. Degnan <sup>(7)</sup> Chief Revenue Officer	2021	300,000	10,207	_	289,793	708	600,708

<sup>(1)</sup> The amounts reported in this column represent additional cash bonus payments under our Cash Incentive Bonus Plan to reflect our compensation committee's assessment of the extraordinary efforts of our executives during the fiscal year.

<sup>(2)</sup> The amounts reported in this column do not reflect dollar amounts actually received by our named executive officers. Instead, these amounts reflect the aggregate grant-date fair value of each stock option granted during the fiscal year ended January 31, 2020, computed in accordance with the provisions of FASB ASC Topic 718. The assumptions used in calculating the grant-date fair value of the equity awards reported in this column are set forth in the notes to our audited consolidated financial statements included in our Annual Report on Form 10-K for the fiscal year ended January 31, 2021. Our named executive officers will only realize compensation to the extent the trading price of our Class A common stock is greater than the exercise price of the shares underlying such stock options.

<sup>(3)</sup> The amounts reported in this column represent total bonuses earned based on the achievement of company performance goals under our Cash Incentive Bonus Plan as determined by our compensation committee.

<sup>(4)</sup> The amounts reported in this column represent life insurance premiums paid by us on behalf of each named executive officer.

<sup>(5)</sup> Mr. Slootman was hired as our Chief Executive Officer in April 2019. His annualized base salary as of January 31, 2020 was \$375,000.

<sup>(6)</sup> Mr. Scarpelli was hired as our Chief Financial Officer in August 2019. His annualized base salary as of January 31, 2020 was \$300,000.

<sup>(7)</sup> Because Mr. Degnan was not a named executive officer prior to the fiscal year ended January 31, 2021, we have not reported his compensation for the fiscal year ended January 31, 2020.

# Outstanding Equity Awards as of January 31, 2021

The following table sets forth certain information about outstanding equity awards granted to our named executive officers that remain outstanding as of January 31, 2021.

	Option Awards					Stock Awards	
Name	Grant Date <sup>(1)</sup>	Number of Securities Underlying Unexercised Options Exercisable (#)	Number of Securities Underlying Unexercised Options Unexercisable (#)	Option Exercise Price (\$)	Option Expiration Date	Number of Shares or Units of Stock that Have Not Vested (#)	Market Value of Shares or Units of Stock that Have Not Vested (\$)
Frank Slootman	5/29/2019	13,677,476 <sup>(2)</sup>	_	8.88	5/28/2029	_	_
	5/29/2019	15,953 <sup>(3)</sup>	25,338 <sup>(3)</sup>	8.88	5/28/2029	_	_
Michael P. Scarpelli	8/27/2019	$3,690,560^{(4)}$	_	8.88	8/26/2029	_	_
Christopher W. Degnan	11/17/2015	96,154 <sup>(5)</sup>	_	0.65	11/16/2025	_	_
	11/17/2015	37,502 <sup>(5)</sup>	_	0.65	11/16/2025	_	_
	1/30/2017	123,000 <sup>(6)</sup>	_	0.74	1/29/2027	_	_
	8/17/2017	363,462 <sup>(7)</sup>	_	1.41	8/16/2027	_	_
	9/19/2018	125,370 <sup>(8)</sup>	_	3.74	9/18/2028	_	_
	12/11/2019	293,602 <sup>(9)</sup>	_	13.48	12/10/2029	_	_

- (1) All equity awards listed in this table were granted pursuant to our 2012 Plan.
- (2) The shares underlying the option vest in equal monthly installments over 48 months starting April 26, 2019, subject to Mr. Slootman's continuous service through each such vesting date. This option is immediately exercisable, subject to our right to repurchase unvested shares in the event that Mr. Slootman's service with us terminates. The stock option is subject to acceleration upon certain events as described in the section titled "Employment Arrangements."
- (3) The shares underlying the option vest in equal monthly installments over 48 months starting April 26, 2019, subject to Mr. Slootman's continuous service through each such vesting date. The stock option is subject to acceleration upon certain events as described in the section titled "Employment Arrangements."
- (4) The shares underlying the option vest in equal monthly installments over 48 months starting August 19, 2019, subject to Mr. Scarpelli's continuous service through each such vesting date. This option is immediately exercisable, subject to our right to repurchase unvested shares in the event that Mr. Scarpelli's service with us terminates. The stock option is subject to acceleration upon certain events as described in the section titled "Employment Arrangements."
- (5) The shares subject to this option were fully vested as of November 2019.
- (6) The shares underlying the option vest in equal monthly installments over 24 months starting November 1, 2019, subject to Mr. Degnan's continuous service through each such vesting date. This option is immediately exercisable, subject to our right to repurchase unvested shares in the event that Mr. Degnan's service with us terminates. The stock option is subject to acceleration upon certain events as described in the section titled "Employment Arrangements."
- (7) The shares underlying the option vest in equal monthly installments over 52 months starting July 1, 2017, subject to Mr. Degnan's continuous service through each such vesting date. This option is immediately exercisable, subject to our right to repurchase unvested shares in the event that Mr. Degnan's service with us terminates. The stock option is subject to acceleration upon certain events as described in the section titled "Employment Arrangements."
- (8) The shares underlying the option vest in equal monthly installments over 24 months starting November 1, 2021, subject to Mr. Degnan's continuous service through each such vesting date. This option is immediately exercisable, subject to our right to repurchase unvested shares in the event that Mr. Degnan's service with us terminates. The stock option is subject to acceleration upon certain events as described in the section titled "Employment Arrangements."
- (9) The shares underlying the option vest in equal monthly installments over 48 months starting December 11, 2019, subject to Mr. Degnan's continuous service through each such vesting date. This option is immediately exercisable, subject to our right to repurchase unvested shares in the event that Mr. Degnan's service with us terminates. The stock option is subject to acceleration upon certain events as described in the section titled "Employment Arrangements."

## **Employment Arrangements**

We have entered into offer letters with Mr. Slootman, Mr. Scarpelli, and Mr. Degnan the terms of which are described below. Each of our executive officers has also executed our standard form of proprietary information and inventions agreement.

# Frank Slootman

In April 2019, we entered into an offer letter with Frank Slootman to serve as our Chief Executive Officer. The offer letter has no specific term and provides for at-will employment. Mr. Slootman's current annual base salary is \$375,000, and he is currently eligible for a target annual discretionary performance bonus of up to \$375,000, based on individual and corporate performance goals. In May 2019, we issued to Mr. Slootman options to purchase 15,242,240 shares of our common stock with an exercise price of \$8.88 per share, which vest monthly over 48 months beginning April 2019.

In addition, under Mr. Slootman's offer letter, if Mr. Slootman's employment is terminated without cause (as defined in the offer letter) or he terminates his employment for good reason (as defined in the offer letter), and such separation is not a result of Mr. Slootman's death or disability, Mr. Slootman is entitled to a lump sum payment equal to three months of his base salary, provided that he signs and allows to become effective a general release of all claims. Upon a change in control (as defined in the 2012 Plan), all unvested shares subject to his outstanding equity awards with a time-based vesting schedule shall vest in full. If more favorable than the corresponding benefits provided under his offer letter, Mr. Slootman will be entitled to severance and change in control benefits under our Severance and Change in Control Plan. See the section titled "Severance and Change in Control Plan" below.

# Michael P. Scarpelli

In April 2019, we entered into an offer letter with Michael P. Scarpelli to serve as our Chief Financial Officer. The offer letter has no specific term and provides for at-will employment. Mr. Scarpelli's current annual base salary is \$300,000, and he is currently eligible for a target annual discretionary performance bonus of up to \$300,000, based on individual and corporate performance goals. In August 2019, we issued to Mr. Scarpelli options to purchase 3,810,560 shares of common stock with an exercise price of \$8.88 per share, which vest monthly over 48 months beginning August 2019. Under the terms of his offer letter, Mr. Scarpelli also purchased 762,112 shares of our Series F convertible preferred stock at a price per share of \$14.96125 for an aggregate purchase price of \$11.4 million.

In addition, under Mr. Scarpelli's offer letter, if Mr. Scarpelli's employment is terminated without cause (as defined in the offer letter) or he terminates his employment for good reason (as defined in the offer letter), and such separation is not a result of Mr. Scarpelli's death or disability, Mr. Scarpelli is entitled to a lump sum payment equal to three months of his base salary, provided that he signs and allows to become effective a general release of all claims. Upon a change in control (as defined in the 2012 Plan), all unvested shares subject to his outstanding equity awards with a time-based vesting schedule shall vest in full. If more favorable than the corresponding benefits provided under his offer letter, Mr. Scarpelli will be entitled to severance and change in control benefits under our Severance and Change in Control Plan. See the section titled "Severance and Change in Control Plan" below.

# Christopher W. Degnan

In August 2020, we entered into a confirmatory offer letter with Christopher W. Degnan to serve as our Chief Revenue Officer. The confirmatory offer letter has no specific term and provides for at-will employment. Mr. Degnan's current annual base salary is \$300,000, and he is currently eligible for a target annual discretionary performance bonus of up to \$300,000, based on individual and corporate performance goals.

In addition, under the terms of Mr. Degnan's stock options, if, during three months prior to a change in control (as defined in the 2012 Plan) and ending eighteen months after a change in control, Mr. Degnan's employment with us is terminated without cause (as defined in the agreements underlying his stock options) or he terminates his employment for good reason (as defined in the agreements underlying his stock options), and such separation is not a result of Mr. Degnan's death or disability, then all of the unvested shares subject to each option shall accelerate and immediately vest, provided that he signs and allows to become effective a general release of all claims. If more favorable than the corresponding benefits provided under the terms of his stock options, Mr. Degnan will be entitled to severance and change in control benefits under our Severance and Change in Control Plan. See the section titled "Severance and Change in Control Plan" below.

# Severance and Change in Control Plan

In July 2020, we adopted a Severance and Change in Control Plan (CIC Plan) that provides severance and change in control benefits to each of our executive officers, including our named executive officers, and certain other participants, under the conditions described below. The CIC Plan provides different benefits for three different "tiers" of employees. Our Chief Executive Officer and Chief Financial Officer are "tier 1" employees, and our other executive officers are "tier 2" employees.

Under the CIC Plan, upon a "change of control" (as defined in the CIC Plan), 100% of then-unvested equity awards held by tier 1 employees will accelerate and become vested (and, if applicable, exercisable). In addition, upon a termination other than for "cause," death, or "disability," or upon resignation for "good reason" (each as defined in the CIC Plan) that occurs during the period beginning three months prior to a change in control and ending 18 months following such change in control, tier 1 and tier 2 employees will each be entitled to receive (i) a cash payment equal to 12 months of base salary, (ii) a cash payment equal to the participant's target annual bonus, (iii)

reimbursement of the employer portion of COBRA premiums for up to 12 months for tier 1 employees and six months for tier 2 employees; and (iv) for tier 2 employees, acceleration of vesting (and, if applicable, exercisability) of 100% of then-unvested equity awards held by such tier 2 employee. For any equity acceleration, vesting of performance-based awards will be based on the participant's target achievement level (or actual achievement level if the performance metrics are measurable at the time of acceleration).

Upon termination other than for cause, death, or disability or upon resignation for good reason that does not occur in connection with a change of control, tier 1 and tier 2 employees will be entitled to receive (i) a cash payment equal to 12 months of base salary, and (ii) reimbursement of the employer portion of COBRA premiums for up to 12 months for tier 1 employees and six months for tier 2 employees.

All benefits upon a termination of services are subject to the participant signing a general release of all claims. If our executive officers are entitled to any benefits other than the benefits under the CIC Plan, each of his or her benefits under the CIC Plan shall be provided only to the extent more favorable than the corresponding benefit under such other arrangement.

# Non-Equity Incentive Plan Compensation

## Cash Incentive Bonus Plan

We have adopted a Cash Incentive Bonus Plan for our executive officers and other eligible employees. Each participant is eligible to receive cash bonuses based on the achievement of certain performance goals, as determined in the sole discretion of the compensation committee of our board of directors. Each participant's target award may be a percentage of a participant's annual base salary as of the beginning or end of a performance period or a fixed dollar amount. In addition, to be eligible to earn a bonus under the Cash Incentive Bonus Plan, a participant must be employed by us on the last day of the performance period, unless otherwise determined by the compensation committee of our board of directors.

#### Other Benefits

# 401(k) Plan

We maintain a tax-qualified retirement plan that provides eligible U.S. employees, including our named executive officers, with an opportunity to save for retirement on a tax advantaged basis. Eligible employees are able to defer compensation up to certain limits imposed by the Internal Revenue Code of 1986, as amended (Code). We have the ability to make matching and discretionary contributions to the 401(k) plan but have not done so to date. Employee contributions are allocated to each participant's individual account and are then invested in selected investment alternatives according to the participants' directions. Employees are immediately and fully vested in their own contributions. The 401(k) plan is intended to be qualified under Section 401(a) of the Code, with the related trust intended to be tax exempt under Section 501(a) of the Code. As a tax-qualified retirement plan, contributions by employees, and income earned on those contributions, are not taxable to employees until withdrawn or distributed from the 401(k) plan. The 401(k) plan also permits contributions to be made on a post-tax basis for those employees participating in the Roth 401(k) plan component.

# Insurance Premiums

Our U.S. employees, including our named executive officers, currently participate in various health and welfare employee benefits under plans sponsored by us. These plans offer various benefits, including medical, dental, and vision coverage; life insurance, accidental death and dismemberment, and disability coverage; and flexible spending accounts, among others. All employees, including our named executive officers, who work 20 or more hours per week are eligible for these benefits. The cost of this coverage is primarily paid for by us, with employees paying a portion of the cost through payroll deductions.

# **Limitations of Liability and Indemnification Matters**

Our amended and restated certificate of incorporation contains provisions that limit the liability of our current and former directors for monetary damages to the fullest extent permitted by Delaware law. Delaware law provides that

directors of a corporation will not be personally liable for monetary damages for any breach of fiduciary duties as directors, except liability for:

- any breach of the director's duty of loyalty to the corporation or its stockholders;
- any act or omission not in good faith or that involves intentional misconduct or a knowing violation of law;
- unlawful payments of dividends or unlawful stock repurchases or redemptions; or
- any transaction from which the director derived an improper personal benefit.

Such limitation of liability does not apply to liabilities arising under federal securities laws and does not affect the availability of equitable remedies such as injunctive relief or rescission.

Our amended and restated certificate of incorporation authorizes us to indemnify our directors, officers, employees, and other agents to the fullest extent permitted by Delaware law. Our amended and restated bylaws provide that we are required to indemnify our directors and officers to the fullest extent permitted by Delaware law and may indemnify our other employees and agents. Our amended and restated bylaws also provide that, on satisfaction of certain conditions, we will advance expenses incurred by a director or officer in advance of the final disposition of any action or proceeding, and permit us to secure insurance on behalf of any officer, director, employee, or other agent for any liability arising out of his or her actions in that capacity regardless of whether we would otherwise be permitted to indemnify him or her under the provisions of Delaware law. We have entered and expect to continue to enter into agreements to indemnify our directors, executive officers, and other employees as determined by the board of directors. With certain exceptions, these agreements provide for indemnification for related expenses including attorneys' fees, judgments, fines, and settlement amounts incurred by any of these individuals in any action or proceeding. We believe that these amended and restated certificate of incorporation and amended and restated bylaw provisions and indemnification agreements are necessary to attract and retain qualified persons as directors and officers. We also maintain customary directors' and officers' liability insurance.

The limitation of liability and indemnification provisions in our amended and restated certificate of incorporation and amended and restated bylaws may discourage stockholders from bringing a lawsuit against our directors for breach of their fiduciary duty. They may also reduce the likelihood of derivative litigation against our directors and officers, even though an action, if successful, might benefit us and other stockholders. Further, a stockholder's investment may be adversely affected to the extent that we pay the costs of settlement and damage awards against directors and officers as required by these indemnification provisions.

Insofar as indemnification for liabilities arising under the Securities Act may be permitted for directors, executive officers or persons controlling us, we have been informed that, in the opinion of the SEC, such indemnification is against public policy as expressed in the Securities Act and is therefore unenforceable.

# **Equity Compensation Plan Information**

The following table summarizes our equity compensation plan information as of January 31, 2021. Information is included for equity compensation plans approved by our stockholders. We do not have any equity compensation plans not approved by our stockholders:

			(c) Number of
			Securities
			Remaining
	(a) Number		Available for
	of		Future
	Securities to		Issuance
	be	(b) Weighted	Under
	<b>Issued Upon</b>	Average	Equity
	Exercise	Exercise	Compensation
	of	Price of	Plans
	Outstanding	Outstanding	(Excluding
	Options,	Options,	Securities
	Warrants	Warrants	Reflected
	and	and	in Column
Plan Category	Rights <sup>(1)</sup>	Rights <sup>(2)</sup>	$(a))^{(3)}$
Equity plans approved by stockholders <sup>(4)</sup>	73,923,213	\$ 7.04	38,571,367
Equity plans not approved by stockholders	_	_	_

<sup>(1)</sup> Includes the 2012 Plan and the 2020 Equity Incentive Plan (2020 Plan), but does not include future rights to purchase Class A common stock under our 2020 Employee Stock Purchase Plan (2020 ESPP), which depend on a number of factors described in our 2020 ESPP and will not be determined until the end of the applicable purchase period.

<sup>(2)</sup> The weighted-average exercise price excludes any outstanding RSUs, which have no exercise price.

<sup>(3)</sup> Includes the 2020 Plan and 2020 ESPP. Stock options, RSUs, or other stock awards granted under the 2012 Plan that are forfeited, terminated, expired, or repurchased become available for issuance under the 2020 Plan.

<sup>(4)</sup> The 2020 Plan provides that the total number of shares of our Class A common stock reserved for issuance thereunder will automatically increase on February 1st of each fiscal year for a period of up to ten years commencing on February 1, 2021 and ending on (and including) February 1, 2030, in an amount equal to 5% of the total number of shares of common stock outstanding on January 31st of the preceding fiscal year, or such lesser number of shares of Class A common stock as determined by our board of directors prior to February 1st of a given fiscal year. In addition, the 2020 ESPP provides that the total number of shares of our Class A common stock reserved for issuance thereunder will automatically increase on February 1st of each fiscal year for a period of up to ten years commencing on February 1, 2021 and ending on (and including) February 1, 2030, in an amount equal to the lesser of (i) 1% of the total number of shares of common stock outstanding on January 31st of the preceding fiscal year, and (ii) 8,500,000 shares of Class A common stock; or such lesser number of shares of Class A common stock as determined by our board of directors prior to February 1st of a given fiscal year. Accordingly, on February 1, 2021, the number of shares of Class A common stock available for issuance under the 2020 Plan and the 2020 ESPP increased by 14,395,880 shares and 2,879,176 shares, respectively, pursuant to these provisions. These increases are not reflected in the table above.

#### **SECURITY OWNERSHIP OF**

#### CERTAIN BENEFICIAL OWNERS AND MANAGEMENT

The following table sets forth certain information regarding the ownership of our common stock as of April 30, 2021 by:

- each named executive officer;
- each of our directors;
- · our directors and executive officers as a group; and
- each person or entity known by us to own beneficially more than 5% of our capital stock.

We have determined beneficial ownership in accordance with the rules and regulations of the SEC, and the information is not necessarily indicative of beneficial ownership for any other purpose. Except as indicated by the footnotes below, we believe, based on information furnished to us, that the persons and entities named in the table below have sole voting and sole investment power with respect to all shares that they beneficially own, subject to applicable community property laws.

Applicable percentage ownership is based on 295,790,115 shares of Class A common stock (Common Stock) outstanding as of April 30, 2021. In computing the number of shares beneficially owned by a person and the percentage ownership of such person, we deemed to be outstanding all shares subject to options held by the person that are currently exercisable, or would be exercisable or would vest based on service-based vesting conditions within 60 days of April 30, 2021. However, except as described above, we did not deem such shares outstanding for the purpose of computing the percentage ownership of any other person.

Unless otherwise indicated, the address for each beneficial owner listed in the table below is c/o Snowflake Inc. Suite 3A, 106 East Babcock Street, Bozeman, Montana 59715.

Name	Shares of Common Stock Beneficially Owned	Percentage of Shares Beneficially Owned (%)
Named Executive Officers and Directors		
Frank Slootman <sup>(1)</sup>	15,052,192	4.9
Michael P. Scarpelli <sup>(2)</sup>	4,567,682	1.5
Benoit Dageville <sup>(3)</sup>	8,134,324	2.7
Christopher W. Degnan <sup>(4)</sup>	1,578,488	*
Teresa Briggs <sup>(5)</sup>	50,000	*
Jeremy Burton <sup>(6)</sup>	36,459	*
Carl M. Eschenbach <sup>(7)</sup>	<del>_</del>	*
Mark S. Garrett <sup>(8)</sup>	854,018	*
Kelly A. Kramer <sup>(9)</sup>	17,708	*
John D. McMahon <sup>(10)</sup>	1,280,769	*
Michael L. Speiser <sup>(11)</sup>	4,300,827	*
Jayshree V. Ullal <sup>(12)</sup>	50,000	*
All directors and officers as a group (12 persons) <sup>(13)</sup>	35,922,467	11.3
Other 5% Stockholders		
Entities affiliated with Altimeter Partners Fund, L.P. (14)	32,925,117	11.1
Entities affiliated with ICONIQ Strategic Partners III, L.P. (15)	33,013,281	11.2
Entities affiliated with Sequoia Capital Growth Fund III, LP <sup>(16)</sup>	20,619,156	7.0

<sup>\*</sup> Less than 1 percent.

<sup>(1)</sup> Consists of (i) 68,057 shares of Common Stock held by Mr. Slootman, (ii) 1,349,106 shares of Common Stock held by the Slootman Living Trust, for which Mr. Slootman is a trustee, and (iii) 13,635,029 shares of Common Stock subject to stock options held by Mr. Slootman that are exercisable within 60 days of April 30, 2021, of which 6,986,028 shares would be unvested as of such date.

- (2) Consists of (i) 124,895 shares of Common Stock held by Mr. Scarpelli, (ii) 595,607 shares of Common Stock held by the Michael P. Scarpelli 2019 Grantor Retained Annuity Trust, for which Mr. Scarpelli is a beneficiary, (iii) 160,558 shares of Common Stock held by the Scarpelli Family Trust, for which Mr. Scarpelli is a trustee, (iv) 9,686 shares of Common Stock held by the 2020 Fintail Irrevocable GST Exempt Trust f/b/o Child 1, (v) 9,686 shares of Common Stock held by the 2020 Fintail Irrevocable GST Exempt Trust f/b/o Child 2, (vi) 9,686 shares of Common Stock held by the 2020 Fintail Irrevocable GST Exempt Trust f/b/o Child 3, (vii) 2,755 shares of Common Stock held by the 2020 Fintail Irrevocable Non-Exempt Trust f/b/o Child 1, (viii) 2,755 shares of Common Stock held by the 2020 Fintail Irrevocable Non-Exempt Trust f/b/o Child 2, (ix) 2,755 shares of Common Stock held by the 2020 Fintail Irrevocable Non-Exempt Trust f/b/o Child 3, and (x) 3,649,299 shares of Common Stock subject to a stock option held by Mr. Scarpelli that is exercisable within 60 days of April 30, 2021, of which 2,064,054 shares would be unvested as of such date.
- (3) Consists of (i) 6,024,324 shares of Common Stock held by The Snow Trust, for which Dr. Dageville is a trustee, (ii) 350,000 shares of Common Stock held by The Snow 2020 Grantor Retained Annuity Trust, for which Dr. Dageville is a trustee, (iii) 50,000 shares of Common Stock held by The Cedric Dageville GST Exempt Trust, for which Dr. Dageville is a trustee, (iv) 50,000 shares of Common Stock held by The Marine Dageville GST Exempt Trust, for which Dr. Dageville is a trustee, and (v) 1,660,000 shares of Common Stock subject to stock options held by Dr. Dageville that are exercisable within 60 days of April 30, 2021, of which 250,000 shares would be unvested as of such date.
- (4) Consists of (i) 120,085 shares of Common Stock held by Mr. Degnan, (ii) 410,439 shares of Common Stock held by the Degnan Family Trust, for which Mr. Degnan is a trustee, (iii) 60,000 shares of Common Stock held by the Degnan Gift Trust, for which Mr. Degnan's immediate family are beneficiaries, and (iv) 987,964 shares of Common Stock subject to stock options held by Mr. Degnan that are exercisable within 60 days of April 30, 2021, of which 413,512 shares would be unvested as of such date.
- (5) Consists of (i) 20,000 shares of Common Stock held by The Teresa Briggs Trust, for which Ms. Briggs is a trustee, of which 1,250 shares will be unvested and remain subject to our repurchase right within 60 days of April 30, 2021, and (ii) 30,000 shares of Common Stock subject to a stock option held by The Teresa Briggs Trust that is exercisable within 60 days of April 30, 2021, all shares of which would be unvested as of such date.
- (6) Consists of 36,459 shares of Common Stock subject to stock a stock option held by Mr. Burton that is exercisable within 60 days of April 30, 2021, of which 32,292 shares would be unvested as of such date.
- (7) Mr. Eschenbach, a member of our board of directors, is a general partner at Sequoia Capital Operations, LLC, which is an affiliate of the entities referred to in Footnote 16 below. Mr. Eschenbach disclaims beneficial ownership of all shares held by the entities referred to in Footnote 16 below.
- (8) Consists of (i) 134,018 shares of Common Stock held by the Garrett Family Investment Partnership, for which Mr. Garrett is the general partner and (ii) 720,000 shares of Common Stock subject to a stock option held by Mr. Garrett that is exercisable within 60 days of April 30, 2021, of which 362,283 shares would be unvested as of such date.
- (9) Consists of 17,708 shares of Common Stock subject to a stock option held by Ms. Kramer that is exercisable within 60 days of April 30, 2021
- (10) Consists of (i) 114,828 shares of Common Stock held by Mr. McMahon, (ii) 151,188 shares of Common Stock held by The John McMahon Software Irrevocable Trust, for which Mr. McMahon's immediate family are beneficiaries, (iii) 125,737 shares of Common Stock held by the John McMahon 1995 Family Trust, for which Mr. McMahon is a trustee, and (iv) 889,016 shares of Common Stock subject to stock options held by Mr. McMahon that are exercisable within 60 days of April 30, 2021, of which 25,000 shares would be unvested as of such date.
- (11) Consists of (i) 3,497,525 shares of Common Stock held by trusts, for which Mr. Speiser is a trustee, (ii) 783,952 shares of Common Stock held by Chatter Peak Partners, L.P., for which Mr. Speiser is a trustee of a trust which is the general partner, and (iii) 19,350 shares of Common Stock held by Wells Fargo Bank, N.A. FBO Michael L. Speiser Roth IRA, Mr. Speiser's Roth IRA account.
- (12) Consists of 50,000 shares of Common Stock subject to a stock option held by Ms. Ullal that is exercisable within 60 days of April 30, 2021, of which 37,500 shares would be unvested as of such date.
- (13) Consists of (i) 14,246,992 shares of Common Stock held by all named executive officers, executive officers, and directors as a group, of which 1,250 shares are unvested and remain subject to our repurchase right within 60 days of April 30, 2021, and (ii) 21,675,475 shares of Common Stock subject to stock options that are exercisable within 60 days of April 30, 2021, of which 10,200,669 shares would be unvested as of such date.
- (14) Based solely on Schedule 13G/A filed on February 16, 2021 and Forms 4 filed subsequent to that date, consists of (i) 9,126,337 shares of Common Stock held by Altimeter Partners Fund, L.P (APF), (ii) 12,030,328 shares of Common Stock held by Altimeter Private Partners Fund I, L.P. (APPF I), (iii) 4,111,818 shares of Common Stock held by Altimeter Private Partners Fund II, L.P. (APPF II), (iv) 4,379,699 shares of Common Stock held by Altimeter Private Partners Fund III, L.P. (AGPF III), (v) 1,798,765 shares of Common Stock held by Altimeter Growth Sierra Fund, L.P. (AGSF), (vi) 774,133 shares of Common Stock held by Altimeter Growth Partners Fund IV, L.P. (AGPF IV), and (vii) 704,037 shares of Common Stock held by Bradley Gerstner. Altimeter Private General Partner, LLC is the general partner of APPF I, Altimeter Growth General Partner II, LLC is the general partner of APPF III, Altimeter Growth Sierra General Partner, LLC is the general partner of AGPF, Altimeter Growth General Partner III, LLC is the general partner of AGPF IV (collectively, the Altimeter Fund GPs). Each of the Altimeter Fund GPs has delegated share voting and investment power to Altimeter Capital Management, LP (Investment Manager). The sole general partner of the Investment Manager is Altimeter Capital General Partner, LLC (General Partner), and Brad Gerstner is the sole managing principal of the Investment Manager and the General Partner, and may be deemed to share voting and investment power over these shares. The address for each of these entities is One International Place, Suite 4610, Boston, Massachusetts 02110.
- (15) Based solely on the Schedule 13G filed on February 16, 2021 and the Forms 4 filed subsequent to that date, consists of (i) 152,336 shares of Common Stock held by ICONIQ Strategic Partners V, L.P. (ICONIQ V), (ii) 234,670 shares of Common Stock held by ICONIQ Strategic Partners V-B, L.P. (ICONIQ V-B), (iii) 12,114,956 shares of Common Stock held by ICONIQ Strategic Partners III, L.P. (ICONIQ III), (iv) 12,944,986 shares of Common Stock held by ICONIQ Strategic Partners III Co-Invest, L.P., Series SF (ICONIQ SF), (vi) 418,033 shares of Common Stock held by ICONIQ Strategic Partners IV, L.P. (ICONIQ IV), (vii) 692,634 shares of Common Stock held by ICONIQ Strategic Partners IV-B, L.P. (ICONIQ IV-B), (viii) 14,774 shares of Common Stock held by Divesh Makan, (ix) 14,788 shares of Common Stock held by William J.G. Griffith, and (x) 4,665 shares of Common Stock held by Matthew Jacobson. ICONIQ Strategic Partners III TT GP, Ltd. (ICONIQ III GP) is the sole general partner of each of ICONIQ III GP. Divesh Makan (Makan) and William J.G. Griffith (Griffith) are the sole equity holders and directors of ICONIQ Parent GP III. ICONIQ Strategic Partners GP IV, L.P. (ICONIQ GP IV) is the sole general partner of each of ICONIQ Strategic Partners GP IV, L.P. (ICONIQ Parent GP IV). ICONIQ Strategic Partners GP IV. L.P. (ICONIQ GP IV) is the sole general partner of each of ICONIQ GP IV. ICONIQ Strategic Partners GP V, L.P. (ICONIQ GP IV) is the sole general partner of ICONIQ GP IV. ICONIQ Strategic Partners GP V, L.P. (ICONIQ GP IV) is the sole general partner of ICONIQ V-B. ICONIQ Strategic Partners GP V) is the sole general partner of ICONIQ V-B. ICONIQ Strategic Partners V TT GP, Ltd. (ICONIQ GP V) is the sole general partner of ICONIQ V-B. ICONIQ Strategic Partners V TT GP, Ltd. (ICONIQ GP V) is the sole general partner of ICONIQ GP V. Makan, Griffith and Jacobson are the

- sole equity holders and directors of each of ICONIQ Parent GP IV and ICONIQ Parent GP V. The address of each of these entities is 394 Pacific Avenue, 2nd Floor, San Francisco, California 94111.
- (16) Based solely on the Schedule 13G filed on February 16, 2021 and the Forms 4 filed subsequent to that date, consists of (i) 6,291,460 shares of Common Stock held by Sequoia Capital U.S. Growth Fund VII, L.P., (ii) 409,424 shares of Common Stock held by Sequoia Capital U.S. Growth VII Principals Fund, L.P., (iii) 10,213,048 shares of Common Stock held by Sequoia Capital Global Growth Fund III - Endurance Partners, L.P., (iv) 3,154,816 shares of Common Stock held by Sequoia Capital Growth Fund III, L.P., (v) 544,464 shares of Common Stock held by Sequoia Capital U.S. Growth Fund VI, L.P., and (vi) 5,944 shares of Common Stock held by Sequoia Capital U.S. Growth VI Principals Fund, L.P. SC US (TTGP), Ltd. is (i) the general partner of SCGGF III - Endurance Partners Management, L.P., which is the general partner of Sequoia Capital Global Growth Fund III - Endurance Partners' L.P. (GGF III); (ii) the general partner of SC U.S. Growth VI Management, L.P., which is the general partner of each of Sequoia Capital U.S. Growth Fund VI, L.P. and Sequoia Capital U.S. Growth VI Principals Fund, L.P. (collectively the GFVI Funds); and (iii) the general partner of SC U.S. Growth VII Management, L.P., which is the general partner of each of Sequoia Capital U.S. Growth Fund VII, L.P. and Sequoia Capital U.S. Growth VII Principals Fund, L.P. (collectively, the GFVII Funds). As a result, SC US (TTGP), Ltd. may be deemed to share voting and dispositive power with respect to the shares held by GGF III, the GFVI Funds, and the GFVII Funds. SCGF III Management, LLC is a general partner of Sequoia Capital Growth Fund III, L.P., and, as a result, SCGF III Management, LLC may be deemed to share voting and dispositive power with respect to the shares held by Sequoia Capital Growth Fund III, L.P. The directors and stockholders of SC US (TTGP), Ltd. who exercise voting and investment discretion with respect to GGF III are Douglas Leone and Roelof Botha. By virtue of the relationships described in this paragraph, Douglas Leone and Roelof Botha may be deemed to share voting and dispositive power with respect to the shares held by GGF III. The address for each of these entities is 2800 Sand Hill Road, Suite 101, Menlo Park, California 94025.

#### **Delinquent Section 16(a) Reports**

Section 16(a) of the Exchange Act requires our directors and executive officers, and persons who own more than 10% of a registered class of our equity securities, to file with the SEC initial reports of ownership and reports of changes in ownership of such securities. To our knowledge, based solely on a review of such reports filed with the SEC and written representations that no other reports were required, during the fiscal year ended January 31, 2021, we believe that all required reports were timely filed, except that, due to administrative error:

- one Form 4 for Mark S. Garrett to report a voluntary conversion of Class B common stock to Class A common stock on January 7, 2021 was filed late on March 3, 2021; and
- one Form 4 for Brad Gerstner and entities affiliated with Altimeter Capital to report voluntary conversions
  of Class B common stock to Class A common stock on December 21, 2020 was filed late on December 29,
  2020.

#### TRANSACTIONS WITH RELATED PERSONS

In addition to the compensation arrangements with our directors and executive officers discussed in the sections titled "Director Compensation" and "Executive Compensation," the following is a description of each transaction since the beginning of our last fiscal year and each currently proposed transaction in which:

- the amounts involved exceeded or will exceed \$120,000; and
- any of our directors, executive officers, or holders of more than 5% of our capital stock, or any member of
  the immediate family of, or person sharing the household with, the foregoing persons, had or will have a
  direct or indirect material interest.

#### Series G Preferred Stock Financing

In February 2020, we sold an aggregate of 8,480,857 shares of Series G-1 convertible preferred stock and 3,868,970 shares of Series G-2 convertible preferred stock, each at a price of \$38.77 per share, for aggregate gross proceeds of approximately \$478.8 million. Each share of Series G-1 convertible preferred stock and Series G-2 convertible preferred stock automatically converted into one share of our Class B common stock immediately upon the closing of our IPO.

The following table summarizes the participation in the foregoing transactions by our directors, executive officers, and holders of more than 5% of any class of our capital stock as of the date of the Series G preferred stock financing:

Related Party	Shares of Series G-1 Convertible Preferred Stock	Aggregate Purchase Price (\$)
Entities affiliated with Altimeter Capital <sup>(1)</sup>	967,666	37,516,411
Entities affiliated with ICONIQ Strategic Partners <sup>(2)</sup>	900,667	34,918,860
Entities affiliated with Redpoint Ventures <sup>(3)</sup>	585,179	22,687,390
Entities affiliated with Sequoia Capital Operations LLC <sup>(4)</sup>	550,408	21,339,318
Entities affiliated with Sutter Hill Ventures <sup>(5)</sup>	1,322,166	51,260,376
Michael P. Scarpelli <sup>(6)</sup>	24,594	953,509

<sup>(1)</sup> Includes shares of convertible preferred stock purchased by Altimeter Partners Fund, L.P. and Altimeter Growth Partners Fund IV, L.P. Mr. Wang, a former member of our board of directors, is a general partner at Altimeter Capital. Mr. Wang resigned from our board of directors in June 2020.

<sup>(2)</sup> Includes shares of convertible preferred stock purchased by ICONIQ Strategic Partners IV, L.P. and ICONIQ Strategic Partners IV-B, L.P.

<sup>(3)</sup> Includes shares of convertible preferred stock purchased by Redpoint Omega III, L.P., Redpoint Omega Associates III, LLC, Redpoint Ventures IV, L.P., Redpoint Associates IV, LLC, Redpoint Ventures V, L.P., and Redpoint Associates V, LLC. Mr. Walecka, a former member of our board of directors, is a founding partner of Redpoint Ventures. Mr. Walecka resigned from our board of directors in June 2020.

<sup>(4)</sup> Includes shares of convertible preferred stock purchased by Sequoia Capital U.S. Growth Fund VI, L.P. and Sequoia Capital U.S. Growth VI Principals Fund, L.P. Mr. Eschenbach, a member of our board of directors, is a general partner at Sequoia Capital Operations, LLC, which is an affiliate of these entities. Mr. Eschenbach disclaims beneficial ownership of these shares.

<sup>(5)</sup> Includes shares of convertible preferred stock purchased by Sutter Hill Ventures, a California Limited Partnership, Mr. Speiser and entities affiliated with Mr. Speiser, and individuals other than Mr. Speiser who are affiliated with Sutter Hill Ventures or entities affiliated with such individuals. Mr. Speiser, a member of our board of directors, is a managing director and member of the management committee of the general partner of Sutter Hill Ventures. Mr. Speiser may also be deemed to have shared voting and investment power with respect to the shares purchased by Sutter Hill Ventures.

<sup>(6)</sup> Includes shares of convertible preferred stock purchased by Michael P. Scarpelli, our Chief Financial Officer.

#### **Third-Party Tender Offer**

In February 2020, we entered into an agreement with entities affiliated with Coatue US 19 LLC, as lead purchaser, and several other purchasers, including entities affiliated with Sequoia Capital Operations LLC, pursuant to which we agreed to waive certain transfer restrictions in connection with, and assist in the administration of, a third-party tender offer that such entities proposed to commence. In February 2020, these entities commenced a third-party tender offer to purchase shares of our Class B common stock from certain of our security holders and this third-party tender offer was completed in March 2020. An aggregate of 8,614,597 shares of our Class B common stock were tendered pursuant to the third-party tender offer at a price of \$38.77 per share. The following table summarizes the sales of Class B common stock from our directors and executive officers in this third-party tender offer.

	Shares of	
Name	Common Stock	Purchase Price (\$)
The Cruanes Family Trust <sup>(1)</sup>	200,000	7,754,000
The Snow Trust <sup>(2)</sup>	500,000	19,385,000
Christopher W. Degnan <sup>(3)</sup>	282,538	10,953,998

Dr. Cruanes is our Chief Technology Officer, a former member of our board of directors, and a trustee of the Cruanes Family Trust. Dr. Cruanes resigned from our board of directors in June 2020.

#### Relationship with Observe, Inc.

Mr. Burton, a member of our board of directors, is currently the Chief Executive Officer of Observe, Inc. Observe has been our customer since 2018. Pursuant to our customer agreement with Observe, Observe made payments to us of \$654,056 during the fiscal year ended January 31, 2021. Our agreements with Observe are negotiated in the ordinary course of business.

#### Relationship with Cisco Systems, Inc.

Ms. Kramer, a member of our board of directors, was the Executive Vice President and Chief Financial Officer of Cisco Systems, Inc. until December 2020. Cisco, through its related entities, has been our customer since 2017. Pursuant to our customer agreements with Cisco and its related entities, Cisco made payments to us of \$8,555,975 during the fiscal year ended January 31, 2021. Our agreements with Cisco and its related entities are negotiated in the ordinary course of business.

#### **Relationship with CTP Aviation**

Frank Slootman, our Chief Executive Officer and a member of our board of directors, owns an aircraft that is used in a pool of aircraft by CTP Aviation, a charter aircraft company, pursuant to a sale and lease-back arrangement. We book charter aircraft for business travel services for Mr. Slootman and other employees through CTP Aviation, and from time to time, Mr. Slootman's plane is used for business trips chartered by us. As part of the lease-back arrangement between Mr. Slootman and CTP Aviation, when Mr. Slootman's plane is used by CTP Aviation (including any travel booked by us), he is paid a portion of the flight-related charges. We paid CTP Aviation \$55,642 for Mr. Slootman's business travel during the fiscal year ended January 31, 2021.

#### Relationship with Lacework, Inc.

In December 2020, Snowflake, as a minority investor, made a strategic investment of approximately \$20.0 million by purchasing Lacework's securities. Entities affiliated with Sutter Hill Ventures and Altimeter Partners Fund, which each held more than 5% of our capital stock at the time of our investment in Lacework, are stockholders of Lacework. Mr. Speiser and Mr. McMahon, each a member of our board of directors, are currently directors of Lacework, however Mr. McMahon did not have a direct or indirect material interest in our strategic investment in Lacework and Mr. McMahon remains a "non-employee director" as defined in Rule 16b-3 under the Exchange Act. In addition, we have entered into immaterial customer agreements and vendor contracts with Lacework since the fiscal year ended January 31, 2016 and the fiscal year ended January 31, 2018, respectively.

<sup>(2)</sup> Dr. Dageville is our President of Products, a member of our board of directors, and a trustee of The Snow Trust.

<sup>(3)</sup> Mr. Degnan is our Chief Revenue Officer.

#### Private Placement with Salesforce Ventures LLC

Immediately subsequent to the closing of our IPO, Salesforce Ventures LLC, which then held more than 5% of our capital stock, purchased from us approximately 2,083,333 shares of our Class A common stock at a price per share equal to the IPO price of \$120.00 per share in a concurrent private placement.

#### Employment Arrangement with an Immediate Family Member of our President of Products

Cedric Dageville, the son of Benoit Dageville, our President of Products and a member of our board of directors, is a corporate account executive. During the fiscal year ended January 31, 2021, Cedric Dageville earned cash compensation and commissions of \$214,265, in addition to equity. Cedric Dageville's compensation was based on reference to external market practices of similar positions or internal pay equity when compared to the compensation paid to employees in similar positions who were not related to our President of Products and directors. Cedric Dageville was also eligible for equity awards on the same general terms and conditions as applicable to employees in similar positions who were not related to our President of Products and directors.

#### **Offer Letter Agreements**

We have entered into offer letter agreements with certain of our executive officers. For more information regarding these agreements with our named executive officers, see the section titled "Executive Compensation—Employment Arrangements."

#### **Stock Option Grants to Directors and Executive Officers**

We have granted stock options to certain of our directors and executive officers. For more information regarding the stock options granted to our directors and named executive officers, see the sections titled "Executive Compensation" and "Director Compensation."

#### **Indemnification Agreements**

Our amended and restated certificate of incorporation contains provisions limiting the liability of directors, and our amended and restated bylaws provides that we will indemnify each of our directors and officers to the fullest extent permitted under Delaware law. Our amended and restated certificate of incorporation and amended and restated bylaws also provide our board of directors with discretion to indemnify our employees and other agents when determined appropriate by the board. In addition, we have entered into an indemnification agreement with each of our directors and executive officers, which requires us to indemnify them. For more information regarding these agreements, see the section titled "Executive Compensation—Limitations of Liability and Indemnification Matters."

#### Policies and Procedures for Transactions with Related Persons

In August 2020, we adopted a Related Party Transactions Policy which sets forth the procedures for our board of directors or our audit committee to identify, review, consider, and approve or ratify any transaction with an executive officer, director, nominee for election as a director, beneficial owner of more than 5% of any class of our common stock, or any member of the immediate family of any of the foregoing persons, in which the amount involved exceeds \$120,000 and such person would have a direct or indirect interest. In approving or rejecting any such transaction, our board of directors or our audit committee is to consider the material facts of the transaction, including whether the transaction is on terms no less favorable than terms generally available to an unaffiliated third party under the same or similar circumstances and the extent of the related person's interest in the transaction.

#### HOUSEHOLDING OF PROXY MATERIALS

The SEC has adopted rules that permit companies and intermediaries (e.g., brokerage firms) to satisfy the delivery requirements for Notices of Internet Availability of Proxy Materials or other Annual Meeting materials with respect to two or more stockholders sharing the same address by delivering a single Notice of Internet Availability of Proxy Materials or other Annual Meeting materials addressed to those stockholders. This process, which is commonly referred to as "householding," potentially means extra convenience for stockholders and cost savings for companies.

This year, a number of brokerage firms with account holders who are our stockholders will likely be "householding" our proxy materials. A single Notice of Internet Availability of Proxy Materials will be delivered to multiple stockholders sharing an address unless contrary instructions have been received from the affected stockholders. Once you have received notice from your brokerage firm that they will be "householding" communications to your address, "householding" will continue until you are notified otherwise or until you revoke your consent. If, at any time, you no longer wish to participate in "householding" and would prefer to receive a separate Notice of Internet Availability of Proxy Materials, please notify your brokerage firm or us. Direct your written request to us via email at IR@snowflake.com. Stockholders who currently receive multiple copies of the Notices of Internet Availability of Proxy Materials at their addresses and would like to request "householding" of their communications should contact their brokerage firm.

#### **OTHER MATTERS**

The board of directors knows of no other matters that will be presented for consideration at the Annual Meeting. If any other matters are properly brought before the Annual Meeting, it is the intention of the persons named in the accompanying proxy to vote on such matters in accordance with his or her best judgment.

May 27, 2021

We have filed our Annual Report on Form 10-K for the fiscal year ended January 31, 2021 with the SEC. It is available free of charge at the SEC's web site at www.sec.gov. Stockholders can also access this Proxy Statement and our Annual Report on Form 10-K at investors.snowflake.com. A copy of our Annual Report on Form 10-K for the fiscal year ended January 31, 2021 is also available without charge upon written request to us via email at ir.snowflake.com.

# UNITED STATES SECURITIES AND EXCHANGE COMMISSION

Washington, D.C. 20549

#### **FORM 10-K**

(Mark One)

ANNUAL REPORT PURSUANT TO SECTION 13 OR 15(d) OF THE SECURITIES EXCHANGE ACT OF 1934

For the fiscal year ended January 31, 2021 OR

TRANSITION REPORT PURSUANT TO SECTION 13 OR 15(d) OF THE SECURITIES EXCHANGE ACT OF 1934

For the transition period from to Commission file number: 001-39504



### SNOWFLAKE INC.

(Exact name of registrant as specified in its charter)

Delaware

(State or other jurisdiction of incorporation or organization)

46-0636374

(I.R.S. Employer Identification No.)

450 Concar Drive San Mateo, CA 94402 (Address of principal executive offices) (844) 766-9355

(Registrant's telephone number, including area code)

Securities registered pursuant to Section 12(b) of the Act:

	ool(s) Name of each exchange on which registered
Class A Common Stock, \$0.0001 par value SNOW	The New York Stock Exchange

#### Securities registered pursuant to section 12(g) of the Act: Not Applicable

Indicate by check mark if the registrant is a well-known seasoned issuer, as defined in Rule 405 of the Securities Act.

Yes □ No ☑

Indicate by check mark if the registrant is not required to file reports pursuant to Section 13 or Section 15(d) of the Exchange Act.

Yes □ No ☑

Indicate by check mark whether the registrant: (1) has filed all reports required to be filed by Section 13 or 15(d) of the Securities Exchange Act of 1934 during the preceding 12 months (or for such shorter period that the registrant was required to file such reports), and (2) has been subject to such filing requirements for the past 90 days.

Yes  $\boxtimes$  No  $\square$ 

Indicate by check mark whether the registrant has submitted electronically every Interactive Data File required to be submitted pursuant to Rule 405 of Regulation S-T (§232.405 of this chapter) during the preceding 12 months (or for such shorter period that the registrant was required to submit such files). Yes No  $\Box$ 

Indicate by check mark whether the registrant is a large accelerated filer, an accelerated filer, a non-accelerated filer, a smaller reporting company, or an emerging growth company. See the definitions of "large accelerated filer," "scelerated filer," "smaller reporting company," and "emerging growth company" in Rule 12b-2 of the Exchange Act. (Check one):

Large accelerated filer

Non-accelerated filer

Small reporting company

Emerging growth company

If an emerging growth company, indicate by check mark if the registrant has elected not to use the extended transition period for complying with any new or revised financial accounting standards provided pursuant to Section 13(a) of the Exchange Act.

Indicate by check mark whether the registrant has filed a report on and attestation to its management's assessment of the effectiveness of its internal control over financial reporting under Section 404(b) of the Sarbanes-Oxley Act (15 U.S.C. 7262(b)) by the registered public accounting firm that prepared or issued its audit report.

Indicate by check mark whether the registrant is a shell company (as defined in Rule 12b-2 of the Exchange Act). Yes  $\square$  No  $\square$ 

The aggregate market value of voting stock held by non-affiliates of the Registrant on March 1, 2021, based on the closing price of \$272.17 for shares of the Registrant's Class A common stock as reported by the New York Stock Exchange, was approximately \$65.9 billion. The Registrant has elected to use March 1, 2021 as the calculation date because on July 31, 2020 (the last business day of the Registrant's second fiscal quarter), the Registrant was a privately held company.

As of March 1, 2021, there were 288.7 million shares of the registrant's Class A common stock, par value of \$0.0001 per share, outstanding.

#### DOCUMENTS INCORPORATED BY REFERENCE

Portions of the registrant's definitive Proxy Statement relating to the 2021 Annual Meeting of Stockholders are incorporated herein by references in Part III of this Annual Report on Form 10-K to the extent stated herein. Such Proxy Statement will be filed with the Securities and Exchange Commission within 120 days of the registrant's fiscal year ended January 31, 2021.

#### TABLE OF CONTENTS

Special Note About Forward Leaking Statements
Special Note About Forward-Looking Statements  PART I
ITEM 1. Business.
ITEM 1A. Risk Factors.
ITEM 1B. Unresolved Staff Comments.
ITEM 2. Properties.
ITEM 3. Legal Proceedings.
ITEM 4. Mine Safety Disclosures.
PART II.
ITEM 5. Market for Registrant's Common Equity, Related Stockholder Matters and Issuer Purchases Equity Securities.
ITEM 6. Selected Financial Data.
ITEM 7. Management's Discussion and Analysis of Financial Condition and Results of Operations
ITEM 7A. Quantitative and Qualitative Disclosures About Market Risk.
ITEM 8. Financial Statements and Supplementary Data.
ITEM 9. Changes in and Disagreements With Accountants on Accounting and Financial Disclosure
ITEM 9A. Controls and Procedures.
ITEM 9B. Other Information.
PART III
ITEM 10. Directors, Executive Officers and Corporate Governance.
ITEM 11. Executive Compensation.
ITEM 12. Security Ownership of Certain Beneficial Owners and Management and Related Stockholde Matters.
ITEM 13. Certain Relationships and Related Transactions, and Director Independence.
ITEM 14. Principal Accounting Fees and Services.
PART IV
ITEM 15. Exhibits and Financial Statement Schedules.
ITEM 16. Form 10–K Summary.
Signatures

#### SPECIAL NOTE ABOUT FORWARD-LOOKING STATEMENTS

This Annual Report on Form 10-K contains forward-looking statements within the meaning of Section 27A of the Securities Act of 1933, as amended, (Securities Act), and Section 21E of the Securities Exchange Act of 1934, as amended (Exchange Act), about us and our industry that involve substantial risks and uncertainties. All statements other than statements of historical facts contained in this report, including statements regarding our future results of operations and financial condition, business strategy, and plans and objectives of management for future operations, are forward-looking statements. In some cases, forward-looking statements may be identified by words such as "anticipate," "believe," "continue," "could," "design," "estimate," "expect," "intend," "may," "plan," "potentially," "predict," "project," "should," "will," "would," or the negative of these terms or other similar expressions. These forward-looking statements include, but are not limited to, statements concerning the following:

- our expectations regarding our revenue, expenses, and other operating results, including statements relating
  to the portion of our remaining performance obligations that we expect to be recognized as revenue in
  future periods;
- our ability to acquire new customers and successfully retain existing customers;
- our ability to increase consumption on our platform;
- our ability to achieve or sustain our profitability;
- future investments in our business, our anticipated capital expenditures, and our estimates regarding our capital requirements;
- the costs and success of our sales and marketing efforts, and our ability to promote our brand;
- our growth strategies for our platform and the Data Cloud;
- our reliance on key personnel and our ability to identify, recruit, and retain skilled personnel;
- our ability to effectively manage our growth, including any international expansion;
- our ability to protect our intellectual property rights and any costs associated therewith;
- the effects of the COVID-19 pandemic or other public health crises and their related public health measures on our business, the business of our customers and partners, and the economy;
- our ability to compete effectively with existing competitors and new market entrants; and
- the growth rates of the markets in which we compete.

We caution you that the foregoing list may not contain all of the forward-looking statements made in this Annual Report on Form 10-K.

Forward-looking statements are based on our management's beliefs and assumptions and on information currently available. These forward-looking statements are subject to a number of known and unknown risks, uncertainties and assumptions, including risks described in the section titled "Risk Factors" and elsewhere in this Annual Report on Form 10-K. Other sections of this Annual Report on Form 10-K may include additional factors that could harm our business and financial performance. Moreover, we operate in a very competitive and rapidly changing environment. New risk factors emerge from time to time, and it is not possible for our management to predict all risk factors nor can we assess the impact of all factors on our business or the extent to which any factor, or combination of factors, may cause actual results to differ from those contained in, or implied by, any forward-looking statements.

You should not rely upon forward-looking statements as predictions of future events. We cannot assure you that the events and circumstances reflected in the forward-looking statements will be achieved or occur. Although we believe that the expectations reflected in the forward-looking statements are reasonable, we cannot guarantee future results, levels of activity, performance, or achievements. Except as required by law, we undertake no obligation to update publicly any forward-looking statements for any reason after the date of this report or to conform these statements to actual results or to changes in our expectations. You should read this Annual Report on Form 10-K and the documents that we reference in this Annual Report on Form 10-K and have filed as exhibits to this report with the understanding that our actual future results, levels of activity, performance, and achievements may be materially different from what we expect. We qualify all of our forward-looking statements by these cautionary statements.

Investors and others should note that we may announce material business and financial information to our investors using our investor relations website (investors.snowflake.com), our filings with the Securities and Exchange Commission (SEC), webcasts, press releases, and conference calls. We use these mediums, including our website, to communicate with investors and the general public about our company, our products, and other issues. It is possible that the information that we make available on our website may be deemed to be material information. We therefore encourage investors and others interested in our company to review the information that we make available on our website.

#### PART I

#### **ITEM 1. BUSINESS**

We believe in a data connected world where organizations have seamless access to explore, share, and unlock the value of data. To realize this vision, we deliver the Data Cloud, an ecosystem where Snowflake customers, partners, data providers, and data consumers can break down data silos and derive value from rapidly growing data sets in secure, governed, and compliant ways.

Our platform is the innovative technology that powers the Data Cloud, enabling customers to consolidate data into a single source of truth to drive meaningful business insights, build data-driven applications, and share data. We provide our platform through a customer-centric, consumption-based business model, only charging customers for the resources they use.

Snowflake solves the decades-old problem of data silos and data governance. Leveraging the elasticity and performance of the public cloud, our platform enables customers to unify and query data to support a wide variety of use cases. It also provides frictionless and governed data access so users can securely share data inside and outside of their organizations, generally without copying or moving the underlying data. As a result, customers can blend existing data with new data for broader context, augment data science efforts, and create new monetization streams. Delivered as a service, our platform requires near-zero maintenance, enabling customers to focus on deriving value from their data rather than managing infrastructure.

Our cloud-native architecture consists of three independently scalable layers across storage, compute, and cloud services. The storage layer ingests massive amounts and varieties of structured and semi-structured data to create a unified data record. The compute layer provides dedicated resources to enable users to simultaneously access common data sets for many use cases without latency. The cloud services layer intelligently optimizes each use case's performance requirements with no administration. This architecture is built on three major public clouds across 23 regional deployments around the world. These deployments are interconnected to deliver the Data Cloud, enabling a consistent, global user experience.

Our platform supports a wide range of use cases that enable our customers' most important business objectives, including data warehousing, data lakes, data engineering, data science, data application development, and data sharing. From January 1, 2021 to January 31, 2021, we processed an average of over 777 million daily queries across all of our customer accounts, up from an average of over 364 million daily queries during the corresponding month of the prior fiscal year.

Our business benefits from powerful network effects. The Data Cloud will continue to grow as organizations move their siloed data from cloud-based repositories and on-premises data centers to the Data Cloud. The more customers adopt our platform, the more data can be exchanged with other Snowflake customers, partners, data providers, and data consumers, enhancing the value of our platform for all users. We believe this network effect will help us drive our vision of the Data Cloud.

Our platform is used globally by organizations of all sizes across a broad range of industries. As of January 31, 2021, we had 4,139 total customers, increasing from 2,392 customers as of January 31, 2020. As of January 31, 2021, our customers included 186 of the Fortune 500, based on the 2020 Fortune 500 list, and those customers contributed approximately 27% of our revenue for the fiscal year ended January 31, 2021. Our Fortune 500 customer count is subject to adjustments for annual updates to the Fortune 500 list by Fortune, as well as acquisitions, consolidations, spin-offs, and other market activity with respect to such customers. As our customers experience the benefits of our platform, they typically expand their usage significantly, as evidenced by our net revenue retention rate, which was 168% as of January 31, 2021. The number of customers that contributed more than \$1 million in trailing 12-month product revenue increased from 41 to 77 as of January 31, 2020 and 2021, respectively.

We have achieved significant growth in recent periods. For the fiscal years ended January 31, 2021, 2020, and 2019, our revenue was \$592.0 million, \$264.7 million, and \$96.7 million, respectively, representing year-over-year growth of 124% and 174%, respectively. Our net loss was \$539.1 million, \$348.5 million, and \$178.0 million for the fiscal years ended January 31, 2021, 2020, and 2019, respectively.

#### The Rise of the Data Cloud

Data exists everywhere, but is often held hostage in silos by machines, applications, networks, and clouds. In order to access the value of this data, organizations are undergoing massive digital transformation initiatives, and data is driving operations for many modern enterprises. In an effort to mobilize data, companies have invested billions of dollars in disparate on-premises systems, infrastructure clouds, and application clouds. Yet, there are a myriad of challenges associated with legacy data solutions and the data silo problem persists.

We believe the Data Cloud can enable a world without data silos, allowing organizations to effortlessly discover, access, derive insights from, and share data from a variety of sources. Customers can share and provide access to each other's data, augment data science and machine learning algorithms with more data sets, connect global supply chains through data hubs, and create new monetization channels by connecting data providers and consumers. As the Data Cloud grows through broad adoption and increasing usage, there are enhanced benefits from greater data availability.

#### **Our Solution**

Our platform is built on a cloud-native architecture that leverages the massive scalability and performance of the public cloud. Our platform allows customers to consolidate data into a single source of truth to drive meaningful business insights, power applications, and share data across regions and public clouds. Key elements of our platform include:

- **Diverse data types.** Our platform integrates and optimizes both structured and semi-structured data as a common data set, without sacrificing performance or flexibility.
- *Massive scalability of data volumes*. Our platform leverages the scalability and performance of the public cloud to support growing data sets without sacrificing performance.
- Multiple use cases and users simultaneously. Our platform makes compute resources dynamically
  available to address the demand of as many users and use cases as needed. Because the storage layer is
  independent of compute, the data is centralized and simultaneously accessible by many users without
  compromising performance or data integrity.
- Optimized price-performance. Our platform uses advanced optimizations to efficiently access only the data
  required to deliver the desired results. It delivers speed without the need for tuning or the expense of
  manually organizing data prior to use. Organizations can adjust their consumption to precisely match their
  needs, always optimizing for price-performance.
- *Easy to use.* Our platform can be up and running in seconds and is priced based on a consumption-based business model, reducing hidden costs and ensuring customers pay only for what they use. We also use a familiar programming model and query language, saving organizations from additional time and costs to learn new skills or hire specialized analysts or data scientists.
- **Delivered as a service with no overhead.** Our platform is delivered as a service, eliminating the cost, time, and resources associated with managing underlying infrastructure. We deliver automated platform updates regularly with minimal planned downtime, eliminating expensive and time-consuming version and patch management. This gives customers the ability to consume more data at a lower total cost of ownership compared with other solutions.
- Multi-cloud and multi-region. Our platform is available on three major public clouds across 23 regional
  deployments around the world. These deployments are interconnected to provide a global and consistent
  user experience.
- **Seamless and secure data sharing.** Our platform enables governed and secure sharing of live data within an organization and externally across customers and partners, generally without copying or moving the underlying data. When sharing data across regions and public clouds, our platform allows customers to easily replicate data and maintain a single source of truth.

#### **Key Benefits to our Customers**

Our platform enables customers to:

- *Transform into data-driven businesses.* Our platform eliminates data silos, empowers secure and governed access to data, and removes data management and infrastructure complexities. This enables organizations to drive greater insights, improve products and services, and pursue new business opportunities.
- Consolidate data into a single, analytics-ready source of truth. Our platform simplifies our customers' data infrastructure by centralizing data in an analytics-ready format. As a result, organizations are able to deliver secure, fast, and accurate decision making. It also simplifies governance and minimizes the errors, complexity, and costs associated with managing data silos.
- Increase agility and augment insights through seamless data sharing. Our platform allows customers to seamlessly share and consume live data across their organizations, and with their partners, customers, and suppliers, without moving the underlying data. By simplifying data access across the organization, our customers can make faster, better decisions. Through data sharing within and outside of their ecosystems, our customers are able to blend their existing data with broader context to gain deeper insights and enhance their partnerships.
- Create new monetization streams and data-driven applications. Our platform allows customers to unlock previously untapped monetization streams and create new data-driven applications. This enables organizations to better reach, engage, and retain their end customers.
- Benefit from a global multi-cloud strategy. Our platform delivers a consistent product experience across
  regions and public clouds. With a global multi-cloud strategy, organizations can optimize for the best
  features and functionality each public cloud provides, without becoming overly reliant on a single public
  cloud provider. Our customers can optimize their cloud costs, seamlessly migrate data among public clouds
  without having to alter existing security policies, and implement regional strategies, including to meet
  regulatory and data sovereignty requirements.
- Reduce time spent managing infrastructure. Because we deliver our platform as a service, our customers
  can focus on driving immediate value from their data and not on managing complex and expensive
  infrastructure.
- Enable greater data access through enhanced data governance. Security and governance, including the encryption of data in transit and at rest, were designed into our platform architecture. This provides customers with the confidence to share their data inside their organizations, as well as with their partners, customers, and suppliers, to unlock new insights.

#### **Our Growth Strategies**

We intend to invest in our business to advance the Data Cloud through the adoption of our platform. Our growth strategies include:

- Innovate and advance our platform. We have a history of technological innovation, releasing new features on a regular basis and making frequent updates to our platform. We intend to continue making significant investments in research and development and hiring top technical talent to enable new use cases, strengthen our technical lead in our platform's architecture, and increase our differentiation through enhanced data sharing capabilities. For example, we introduced our Data Marketplace in 2019, significantly enhancing our data sharing capabilities and advancing our vision of the Data Cloud.
- **Drive growth by acquiring new customers.** We believe that nearly all organizations will eventually embrace a cloud strategy, and that the opportunity to continue growing our customer base, particularly with larger organizations, is substantial. To drive new customer growth, we intend to continue investing in sales and marketing, with a focus on replacing legacy database solutions and big data offerings.
- **Drive increased usage within our existing customer base.** As customers realize the benefits of our platform, they typically increase their platform consumption by processing, storing, and sharing more data. We plan to continue investing in sales and marketing, with a focus on driving more consumption on our platform to grow large customer relationships, which lead to scale and operating leverage in our business model.

- Expand our global footprint. As organizations around the world increase their public cloud adoption, we believe there is a significant opportunity to expand the use of our platform outside of North America. We have made investments in sales and marketing, research and development, customer support, and public cloud deployments across the EMEA and Asia-Pacific regions.
- Expand data content and data sharing across our global ecosystem. Our platform provides an innovative way for organizations to share, collaborate, and connect with data. We plan to continue investing in adding new customers, partners, data providers, and data consumers to connect on our platform, and to drive market awareness of the Data Cloud.
- **Grow and invest in our partner network.** Our Snowflake Partner Network is comprised of system integrators, resellers, and other services partners who help accelerate the adoption of our platform, and technology partners, who help provide end-to-end solutions to our customers. We plan to continue investing in building out our partner program to drive more consumption on our platform, broaden our distribution footprint, acquire new customers, and drive greater awareness of our platform.

#### **Our Platform**

Our platform unifies data and supports a growing variety of use cases, including data warehousing, data lakes, data engineering, data science, data application development, and data sharing. Customers can leverage our platform for any one of these use cases, but when taken together, it provides an integrated, end-to-end solution that delivers greater insights, faster data transformations, and improved data sharing. Delivered as a service, our platform is deployed across multiple public clouds and regions, is easy to use, and requires near-zero maintenance.

#### Use Cases

Organizations use our platform to power the following use cases:

- **Data Warehouse.** Our platform provides reporting and analytics to increase business intelligence. For Data Warehouse, our platform enables organizations to:
  - Support multiple users and activities concurrently. Enable multiple activities, such as repeatable analytics, rendering of dashboards, or ad hoc explorations, such as data science model training, with flexible compute capacity, no resource contention, and no provisioning of any infrastructure.
  - Generate comprehensive data insights. Customers can run SQL-based queries on both structured and semi-structured data to capitalize on a more comprehensive view of their data to drive maximum insights.
  - Simplify data governance. Gain immediate insight into data and usage patterns and set policies and configurations to maximize governance.
- **Data Lake.** Our platform can serve as a central data repository without trade-offs in performance, security, or data governance. It can also augment existing data lakes with seamless access to external data and open formats. For Data Lake, our platform enables organizations to:
  - Build a modern scalable data lake in the cloud. Consolidate all structured and semi-structured data into
    one centralized place with the scalability, security, and analytical power of data warehousing in the
    cloud to enable real-time analytics on all data. Customers can rely on this centralized data repository to
    address a variety of use cases.
  - Enact better governance and security to enable broader data access. Simplify data governance and provide rich security and controls to ensure data is managed and accessed according to regulatory and corporate requirements.
- **Data Engineering.** Our platform enables data engineers, IT departments, data science teams, and business analytics teams to efficiently build and manage data pipelines using SQL to transform raw data into actionable data for business insights. For Data Engineering, our platform enables organizations to:
  - Drive faster decision making. Ingest data and transform it in real time to ensure access to up-to-date information to drive better business outcomes.

- Dynamically meet peak business demands. Meet fluctuating business demands by instantly scaling resources up and down.
- **Data Science.** A majority of data science efforts involve transforming massive amounts of raw data at scale to enable advanced analytics, such as advanced statistical analysis and machine learning techniques. For Data Science, our platform enables organizations to:
  - Accelerate transformations across massive data sets. Store and transform data at scale with the massive scalability and performance of the public cloud.
  - Integrate with leading data science tools and languages. Manage resources for data transformation and use leading data science tools, with the support of Scala, R, Java, and Python, to build machine learning algorithms in a single cloud platform.
- **Data Application Development.** Our platform can power new applications as well as enable existing applications with capabilities for reporting and analytics. For Data Application Development, our platform enables organizations to:
  - Develop analytical applications. Build data-driven applications with our platform serving as the analytical engine to provide massive scalability and insights.
  - *Embed Snowflake into existing applications.* Feed data and analytics directly into business applications in the context of daily workstreams.
- **Data Sharing.** Our platform enables organizations to securely share, connect, collaborate, monetize, and acquire live data sets. For Data Sharing, our platform enables organizations to:
  - Create a private data hub. Build a private data hub for employees across all parts of the organization to access, collaborate, and analyze data.
  - Acquire data sets to enrich analytics. Leverage public data sets on our Data Marketplace to enrich insights, augment analysis, and inform machine learning algorithms.
  - Monetize new data sets. Upload data sets to our Data Marketplace and tap into new monetization streams.
  - *Invite external parties to access governed data.* Invite customers, suppliers, and partners, to securely access their data to streamline operations and increase transparency.
  - Easy data replication. Our platform allows for easy replication of data for multiple users across multiple public cloud providers and regions without compromising data integrity and governance, enabling our customers and their users to rely on a single source of truth.

#### Architecture

Our platform was built from the ground up to take advantage of the cloud, and is built on an innovative multicluster, shared data architecture. It consists of three independently scalable layers deployed and connected globally across public clouds and regions:

- *Centralized storage*. The storage layer is based on scalable cloud storage and can manage both structured and semi-structured data. It can be grown independently of compute resources, allowing for maximum scalability and elasticity, and ensures a single, persistent copy of the data. The stored data is automatically partitioned, and metadata is extracted during loading to enable efficient processing.
- *Multi-cluster compute.* The compute layer is designed to capitalize on the instant elasticity and performance of the public cloud. Compute clusters can be spun up and down easily within seconds, enabling our platform to retrieve the optimal data required from the storage layer to answer queries and transform data with optimized price-performance. This functionality allows a multitude of users and use cases to operate on a single copy of the data.

• **Cloud services.** The cloud services layer acts as the brain of the platform ensuring the different components work in unison to deliver a consistent user-friendly customer experience. It performs a variety of tasks, including security operations, system monitoring, query optimization, and metadata and state tracking throughout the platform.

This architecture is built on three major public clouds across 23 regional deployments around the world. These deployments are interconnected to deliver the Data Cloud, enabling a global and consistent user experience.

#### **Our Technology**

Innovation is at the core of our culture. We have developed innovative technology across our platform, including managed service, storage, query capabilities, compute model, data sharing, global infrastructure, and integrated security.

#### Managed Service

- High availability. Within a region, all components of our platform are distributed over multiple data centers to ensure high availability. Hardware and software problems are automatically detected and addressed by the system, with full transparency to our customers.
- *Transactions*. Our platform supports full ACID compliant transactional integrity, ensuring that data remains consistent even when our platform is concurrently used by many users and use cases.
- Data availability and recovery. Our platform provides customers the ability to replicate data across various deployments, create point-in-time consistent snapshots of data, and view or recover deleted or changed data over a configured period of time. This allows customers to avoid difficult trade-offs between high recovery times, data loss, or downtime.

#### Storage

- Columnar data. Our platform stores data in a proprietary columnar representation, which optimizes the
  performance of analytical and reporting queries. It also provides high compression ratios, resulting in
  economic benefits for customers.
- Micro-partitioning. Our platform automatically partitions all data it stores without the need for user specification or configuration. It creates small files called "micro partitions" based on size, enabling optimizations in query processing to retrieve only the data relevant for user queries, simplifying user administration and enhancing performance.
- Metadata. When data is ingested, our platform automatically extracts and stores metadata to speed up query processing. It does so by collecting data distribution information for all columns in every micropartition.
- Semi-structured data. Our platform supports semi-structured data, including JSON, Avro, and Parquet.
   Data in these formats can be ingested and queried with performance comparable to a relational, structured representation.
- **Query Capabilities.** Our platform is engineered to query petabytes of data. It implements support for a large subset of the ANSI SQL standard for read operations and data modification operations. Our platform provides additional features, including:
  - Time travel. Our platform keeps track of all changes happening to a table, which enables customers to query previous versions based on their preferences. Customers can query as of a relative point in time or as of an absolute point in time. This has a broad array of use cases for customers, including error recovery, time-based analysis, and data quality checks.
  - Cloning. Our architecture enables us to offer zero-copy cloning, an operation by which entire tables, schemas, or databases can be duplicated—or cloned—without having to copy or duplicate the underlying data. Our platform leverages the separation between cloud services and storage to be able to track independent clones of objects sharing the same physical copy of the underlying data. This enables a variety of customer use cases such as making copies of production data for data scientists, creating custom snapshots in time, or testing data pipelines.

- **Compute Model.** Our platform offers a variety of capabilities to operate on data, from ingestion to transformation, as well as rich query and analysis. Our compute services are primarily presented to users in one of two models, either through explicit specification of compute clusters we call virtual warehouses or through a number of serverless services.
  - Virtual warehouses. Our platform exposes compute clusters as a core concept called virtual warehouses. Our customers are able to create as few or as many virtual warehouses as they want and specify compute capacity at tiered levels. These clusters can be configured to run only when needed, with cluster instantiation operations typically completed in seconds. Virtual warehouses can also be configured as a multi-cluster warehouse in which our platform can automatically add and remove additional instances of a given cluster to address variations in query demands. This gives us the ability to offer extremely high levels of concurrency with a simple configuration specification.
  - Serverless services. We offer a number of additional services that automatically provide the capacity our customers require. For example, our data ingestion service automatically ingests data from cloud storage and allocates compute capacity based on the amount of data ingested; our clustering service continuously rearranges the physical layout of data to ensure conformity with clustering key specifications, improving performance; our materialized views service propagates changes from underlying tables to views that have materialized subsets or summaries; our replication service moves data between regions or clouds; and our search optimization service analyzes changes in data and maintains information that speeds up lookup queries.
- **Data Sharing.** In our platform, data sharing is defined through access control and not through data movement. As such, the data consumer sees no latency relative to updates from the data provider, and incurs no cost to move or transform data to make it usable.

#### • Global Infrastructure

- Database replication. Our platform enables customers to replicate data from one region or public cloud to another region or public cloud while maintaining transactional integrity.
- Business continuity. Our platform enables failing over and failing back a database and redirecting clients transparently across regions or public clouds. This provides an integrated and global disaster recovery capability.
- Global listings for sharing. Our platform enables a listing to be published globally to access consumers across regions or public clouds.
- **Built-in Security.** We built our platform with security as a core tenet. Our platform provides a number of capabilities for customers to confidently use our platform while preserving the security requirements of their organizations, including:
  - Authentication. Our platform supports rich authentication capabilities, including federated authentication with a variety of identity providers, as well as support for multi-factor authentication.
  - Access control. Our platform provides a fine-grained security model based on role-based access control. It provides granular privileges on system objects and actions.
  - Data encryption. Our platform encrypts all data, both in motion and at rest, and simplifies operations
    by providing automatic re-keying of data. It also supports customer-managed keys, where an additional
    layer of encryption is provided by keys controlled by customers, giving them the ability to control
    access to the data.

#### Sales and Marketing

We sell our platform primarily through our direct sales team, which consists of field sales and inside sales professionals segmented by customer size, region, and recently, industry. Our direct sales team is primarily focused on new customer acquisitions and driving increased usage of our platform by existing customers. The breadth of our platform allows us to engage at every level of an organization, including data analysts and data engineers through our self-service model and senior executives through our direct sales team. The substantial majority of our global sales and marketing efforts are carried out by teams located in North America. Outside of North America, we have dedicated direct sales teams for the EMEA and Asia-Pacific regions for organizations of all sizes.

Many organizations initially adopt our platform through a self-service trial on our website. We deploy a range of marketing strategies to drive traffic to our website and usage of our platform. Our marketing team combines the creation of inbound demand with direct marketing, business development, and marketing efforts targeted at business and technology leaders.

#### **Partnerships**

Our partnership strategy is focused on delivering complete end-to-end solutions for our customers, driving general awareness of our platform, and broadening our distribution and reach to new customers. Our Snowflake Partner Network is a global program that manages our business relationships with a broad-based network of companies. Our partnerships consist of channel partners, system integrators, and technology partners. Collectively, these partners help us source leads, execute transactions, and provide training and implementation of our platform. Our system integrator partners help make the adoption and migration of our platform easier by providing implementations, value-added professional services, managed services, and resale services. Our technology partners provide strategic value to our customers by providing software tools, such as data loading, business intelligence, machine learning, data governance, and security, as well as data sets on our Data Marketplace, to augment the capabilities of our platform. We continue to invest in formal alliances with the leading consulting, data management, and implementation service providers to help our customers migrate their legacy database solutions to the cloud. Over time, we expect our partner network to drive more customers and consumption to our platform.

#### **Research and Development**

Our research and development organization is responsible for the design, development, testing, and delivery of new technologies, features, integrations, and improvements of our platform. It is also responsible for operating and scaling our platform, including the underlying public cloud infrastructure. Research and Development employees are currently working remotely. When our Research and Development employees return to an office, we expect them to be located primarily in or around Bellevue, Washington; Berlin, Germany; San Mateo, California; Toronto, Canada; and Warsaw, Poland.

Our research and development organization consists of teams specializing in software engineering, user experience, product management, data science, technical program management, and technical writing. As of January 31, 2021, we had 478 employees in our research and development organization. We intend to continue to invest in our research and development capabilities to expand our platform.

#### **Our Competition**

The markets we serve are highly competitive and rapidly evolving. With the introduction of new technologies and innovations, we expect the competitive environment to remain intense. Our competition includes the following:

- large, well-established, public cloud providers that generally compete in all of our markets, including Amazon Web Services (AWS), Microsoft Azure (Azure), and Google Cloud Platform (GCP);
- less-established public and private cloud companies with products that compete in some of our markets;
   and
- other established vendors of legacy database solutions or big data offerings.

We believe we compete favorably based on the following competitive factors:

- ability to provide and innovate around an architecture that is purpose-built for the cloud;
- ability to efficiently and seamlessly ingest diverse data types in one location at scale;
- ability to drive business value and ROI;
- ability to support multiple use cases in one platform;
- ability to provide seamless and secure access of data to many users simultaneously;
- ability to seamlessly and securely share and move data across public clouds or regions;

- ability to provide a consistent user experience across multiple public cloud providers;
- ability to provide pricing transparency and optimized price-performance benefits;
- ability to elastically scale up and scale down in high-intensity use cases;
- ease of deployment, implementation, and use;
- performance, scalability, and reliability;
- · security and governance; and
- quality of service and customer satisfaction.

See the section titled "Risk Factors" for a more comprehensive description of risks related to competition.

#### Seasonality

Historically, we have received a higher volume of orders from new and existing customers in the fourth fiscal quarter of each year as a result of industry buying patterns. As a result, our sequential growth in remaining performance obligations has historically been highest in the fourth fiscal quarter of each year. For more information, see the section titled "Management's Discussion and Analysis of Financial Condition and Results of Operations."

#### **Human Capital Resources**

#### General

As of January 31, 2021, we had 2,495 employees operating across 19 countries. None of our employees are represented by a labor union with respect to his or her employment. In certain countries in which we operate, such as France, we are subject to, and comply with, local labor law requirements, which include works councils and industry-wide collective bargaining agreements. We have not experienced any work stoppages, and we consider our relations with our employees to be good.

#### Location

We are a Delaware corporation with a globally distributed workforce. We recruit and hire employees in jurisdictions around the world based on a range of factors, including the available talent pool, the type of work being performed, the relative cost of labor, regulatory requirements and costs, and other considerations. Since April 2020, the vast majority of our workforce has been working remotely. Although we expect most of our employees to return to physical offices in the future, the nature and extent of that return is uncertain.

#### **Culture and Engagement**

We consider our culture and employees to be important to our success. Our culture is driven by our core company values:

- **Put Customers First**: We only succeed when our customers succeed, so we focus on what matters most to them.
- Integrity Always: We are open, honest, and respectful.
- Think Big: We set big goals that will make a positive impact and a lasting difference.
- Be Excellent: We hold ourselves to the highest standards to achieve quality and excellence in everything
  we do.
- Make Each Other the Best: We bring ideas and people together through respect and collaboration.
- **Get it Done**: We follow through on our commitments and deliver results.
- Own It: We hold ourselves accountable at all times.

• Embrace Each Other's Differences: We are mindful that everyone has different experiences, and we use our differences to strengthen who we are.

We have invested substantial time and resources in building our team, and we measure employee performance against our company values. We are dependent on our management, highly-skilled software engineers, and sales personnel, and it is crucial that we continue to attract and retain valuable employees. To facilitate attraction and retention, we strive to provide opportunities for our employees to grow and develop in their careers, supported by strong compensation and benefits programs, including equity-based compensation that is designed to align our employees' interests with those of our stockholders.

#### **Intellectual Property**

Intellectual property rights are important to the success of our business. We rely on a combination of patent, copyright, trademark, and trade secret laws in the United States and other jurisdictions, as well as license agreements, confidentiality procedures, non-disclosure agreements with third parties, and other contractual protections, to protect our intellectual property rights, including our proprietary technology, software, know-how, and brand. We use open source software in our platform.

As of January 31, 2021, we held 89 issued U.S. patents and had 216 U.S. patent applications pending. We also held 50 issued patents in foreign jurisdictions. Our issued patents are scheduled to expire between January 2024 and May 2040. As of January 31, 2021, we held 13 registered trademarks in the United States, and also held 80 registered or protected trademarks in foreign jurisdictions. We continually review our development efforts to assess the existence and patentability of new intellectual property.

Although we rely on intellectual property rights, including patents, copyrights, trademarks, and trade secrets, as well as contractual protections to establish and protect our proprietary rights, we believe that factors such as the technological and creative skills of our personnel, creation of new services, features and functionality, and frequent enhancements to our platform are more essential to establishing and maintaining our technology leadership position.

We control access to and use of our proprietary technology and other confidential information through the use of internal and external controls, including contractual protections with employees, contractors, customers, and partners. We require our employees, consultants, and other third parties to enter into confidentiality and proprietary rights agreements, and we control and monitor access to our software, documentation, proprietary technology, and other confidential information. Our policy is to require all employees and independent contractors to sign agreements assigning to us any inventions, trade secrets, works of authorship, developments, processes, and other intellectual property generated by them on our behalf and under which they agree to protect our confidential information. In addition, we generally enter into confidentiality agreements with our customers and partners. See the section titled "Risk Factors" for a more comprehensive description of risks related to our intellectual property.

#### **Available Information**

Our website address is www.snowflake.com. Information found on, or accessible through, our website is not a part of, and is not incorporated into, this Annual Report on Form 10-K. We file electronically with the SEC our annual reports on Form 10-K, quarterly reports on Form 10-Q, current reports on Form 8-K, and amendments to those reports filed or furnished pursuant to Section 13(a) or 15(d) of the Exchange Act. We make available on our website at www.snowflake.com, free of charge, copies of these reports and other information as soon as reasonably practicable after we electronically file such material with, or furnish it to, the SEC.

#### ITEM 1A. RISK FACTORS

Our operations and financial results are subject to various risks and uncertainties, including those described below. You should consider and read carefully all of the risks and uncertainties described below, together with all of the other information contained in this Annual Report on Form 10-K, including the section titled "Management's Discussion and Analysis of Financial Condition and Results of Operations" and our consolidated financial statements and related notes, before making an investment decision. The risks described below are not the only ones we face. The occurrence of any of the following risks or additional risks and uncertainties not presently known to us or that we currently believe to be immaterial could materially and adversely affect our business, financial condition, or results of operations. In such case, the trading price of our common stock could decline.

#### **Risk Factors Summary**

Below is a summary of the principal factors that make an investment in our common stock speculative or risky:

- We have a limited operating history, which makes it difficult to forecast our future results of operations.
- We may not have visibility into our financial position and results of operations.
- We have a history of operating losses and may not achieve or sustain profitability in the future.
- The markets in which we operate are highly competitive, and if we do not compete effectively, our business, financial condition, and results of operations could be harmed.
- If we fail to innovate in response to changing customer needs and new technologies and other market requirements, our business, financial condition, and results of operations could be harmed.
- If we or our third-party service providers experience an actual or perceived security breach or unauthorized
  parties otherwise obtain access to our customers' data, our data, or our platform, our platform may be
  perceived as not being secure, our reputation may be harmed, demand for our platform may be reduced, and
  we may incur significant liabilities.
- We could suffer disruptions, outages, defects, and other performance and quality problems with our platform or with the public cloud and internet infrastructure on which it relies.
- We expect fluctuations in our financial results, making it difficult to project future results, and if we fail to
  meet the expectations of securities analysts or investors with respect to our results of operations, our stock
  price could decline.
- Failure to effectively develop and expand our sales and marketing capabilities could harm our ability to increase our customer base and achieve broader market acceptance of our products and platform.
- Sales efforts to large customers involve risks that may not be present or that are present to a lesser extent with respect to sales to smaller organizations.
- The COVID-19 pandemic could have an adverse impact on our business, operations, and the markets and communities in which we, our partners, and customers operate.

#### Risks Related to Our Business and Operations

#### We have a limited operating history, which makes it difficult to forecast our future results of operations.

We were founded in 2012 and first offered our platform for sale in 2014. Our revenue was \$592.0 million, \$264.7 million, and \$96.7 million for the fiscal years ended January 31, 2021, 2020, and 2019, respectively. However, you should not rely on the revenue growth of any prior quarterly or annual period as an indication of our future performance. As a result of our limited operating history, our ability to accurately forecast our future results of operations, including revenue, remaining performance obligations (RPO), and the percentage of RPO we expect to be recognized as revenue in future periods, is limited and subject to a number of uncertainties, including our ability to plan for and model future growth and platform consumption. Our historical revenue growth should not be considered indicative of our future performance.

Further, in future periods, our revenue growth could slow or our revenue could decline for a number of reasons, including slowing demand for our platform, increased competition, changes to technology, a decrease in the growth of our overall market, or our failure, for any reason, to continue to take advantage of growth opportunities. We have also encountered, and will continue to encounter, risks and uncertainties frequently experienced by growing companies in rapidly changing industries, such as the risks and uncertainties described below. If our assumptions regarding these risks and uncertainties and our future revenue growth are incorrect or change, or if we do not address these risks successfully, our operating and financial results could differ materially from our expectations, and our business could suffer.

#### We may not have visibility into our financial position and results of operations.

Customers consume our platform by using compute, storage, and data transfer resources. Unlike a subscription-based business model, in which revenue is recognized ratably over the term of the subscription, we generally recognize revenue on consumption. Because our customers have flexibility in the timing of their consumption, we do not have the visibility into the timing of revenue recognition that a typical subscription-based software company has. There is a risk that customers will consume our platform more slowly than we expect, and our actual results may differ from our forecasts. Further, investors and securities analysts may not understand how our consumption-based business model differs from a subscription-based business model, and our business model may be compared to subscription-based business models. If our quarterly results of operations fall below the expectations of investors and securities analysts who follow our stock, the price of our common stock could decline substantially, and we could face costly lawsuits, including securities class actions.

#### We have a history of operating losses and may not achieve or sustain profitability in the future.

We have experienced net losses in each period since inception. We generated net losses of \$539.1 million, \$348.5 million, and \$178.0 million for the fiscal years ended January 31, 2021, 2020, and 2019, respectively. As of January 31, 2021 and 2020, we had an accumulated deficit of \$1.2 billion and \$700.3 million, respectively. We expect our costs and expenses to increase in future periods. In particular, we intend to continue to invest significant resources to further develop our platform and expand our sales, marketing, and professional services teams. In addition, our platform currently operates on public cloud infrastructure provided by AWS, Azure, and GCP, and our costs and gross margins are significantly influenced by the prices we are able to negotiate with these public cloud providers, which in certain cases are also our competitors. We will also incur increased general and administrative expenses associated with our growth, including costs related to internal systems and operating as a public company. Our efforts to grow our business may be costlier than we expect, or our revenue growth rate may be slower than we expect, and we may not be able to increase our revenue enough to offset the increase in operating expenses resulting from these investments. If we are unable to achieve and sustain profitability, or if we are unable to achieve the revenue growth that we expect from these investments, the value of our business and common stock may significantly decrease.

## The markets in which we operate are highly competitive, and if we do not compete effectively, our business, financial condition, and results of operations could be harmed.

The markets in which we operate are rapidly evolving and highly competitive. As these markets continue to mature and new technologies and competitors enter such markets, we expect competition to intensify. Our current competitors include:

- large, well-established, public cloud providers that generally compete in all of our markets, including AWS, Azure, and GCP;
- less-established public and private cloud companies with products that compete in some of our markets;
- other established vendors of legacy database solutions or big data offerings; and
- new or emerging entrants seeking to develop competing technologies.

We compete based on various factors, including price, performance, breadth of use cases, multi-cloud availability, brand recognition and reputation, customer support, and differentiated capabilities, including ease of implementation and data migration, ease of administration and use, scalability and reliability, data governance, security, and compatibility with existing standards and third-party products. Many of our competitors have substantially greater brand recognition, customer relationships, and financial, technical, and other resources than we do, and may be able to respond more effectively than us to new or changing opportunities, technologies, standards, customer requirements, and buying practices.

We currently only offer our platform on the public clouds provided by AWS, Azure, and GCP, which are also some of our primary competitors. Currently, a substantial majority of our business is run on the AWS public cloud. There is risk that one or more of these public cloud providers could use its respective control of its public clouds to embed innovations or privileged interoperating capabilities in competing products, bundle competing products, provide us unfavorable pricing, leverage its public cloud customer relationships to exclude us from opportunities, and treat us and our customers differently with respect to terms and conditions or regulatory requirements than it would treat its similarly situated customers. Further, they have the resources to acquire, invest in, or partner with existing and emerging providers of competing technology and thereby accelerate adoption of those competing technologies. All of the foregoing could make it difficult or impossible for us to provide products and services that compete favorably with those of the public cloud providers.

For all of these reasons, competition may negatively impact our ability to maintain and grow consumption of our platform or put downward pressure on our prices and gross margins, any of which could materially harm our reputation, business, results of operations, and financial condition.

### If we fail to innovate in response to changing customer needs and new technologies and other market requirements, our business, financial condition, and results of operations could be harmed.

We compete in markets that evolve rapidly. We believe that the pace of innovation will continue to accelerate as customers increasingly base their purchases of cloud data platforms on a broad range of factors, including performance and scale, markets addressed, types of data processed, ease of data ingestion, user experience, and data governance and regulatory compliance. We introduced data warehousing on our platform in 2014 as our core use case, and our customers subsequently began using our platform for additional use cases, including data lake, data engineering, data science, data application development, and data sharing. Our future success depends on our ability to continue to innovate and increase customer adoption of our platform and the Data Cloud. Further, the value of our platform to customers is increased to the extent they are able to use it for all of their data. We need to continue to invest in technologies, services, and partnerships that increase the types of data available and processed on our platform and the ease with which customers can ingest data into our platform. We must also continue to enhance our data sharing and data marketplace capabilities so customers can share their data with internal business units, customers, and other third parties, and acquire additional third-party data to combine with their own data in order to gain additional business insights. In addition, our platform requires third-party public cloud infrastructure to operate. Currently, we use public cloud offerings provided by AWS, Azure, and GCP. We will need to continue to innovate to optimize our offerings for these and other public clouds that our customers require, particularly as we expand internationally. Further, the markets in which we compete are subject to evolving industry standards and regulations, resulting in increasing data governance and compliance requirements for us and our customers. To the extent we expand further into the public sector and highly regulated industries, our platform may need to address additional requirements specific to those industries.

If we are unable to enhance our platform to keep pace with these rapidly evolving customer requirements, or if new technologies emerge that are able to deliver competitive products at lower prices, more efficiently, more conveniently, or more securely than our platform, our business, financial condition, and results of operations could be adversely affected.

If we or our third-party service providers experience an actual or perceived security breach or unauthorized parties otherwise obtain access to our customers' data, our data, or our platform, our platform may be perceived as not being secure, our reputation may be harmed, demand for our platform may be reduced, and we may incur significant liabilities.

Our platform processes, stores, and transmits our customers' and partners' proprietary, confidential, and sensitive data, such as personal information, protected health information, and financial data. Our platform is built to be available on the infrastructure of third-party public cloud providers, such as AWS, Azure, and GCP. We also use third-party service providers and sub-processors to help us deliver services to our customers and their end-users. These vendors may store or process proprietary, confidential, and sensitive data such as personal information, protected health information, or other information of our employees, our partners, our customers, or our customers' end-users. We collect such information from individuals located both in the United States and abroad and may store or process such information outside the country in which it was collected. While we, our third-party service providers, and our sub-processors have implemented or are contractually obligated to implement security measures designed to protect against security breaches, these measures could fail or may be insufficient, resulting in the unauthorized disclosure, access, acquisition, modification, misuse, destruction, or loss of our, our customers', or our partners' data. Any security breach of our platform, our operational systems, our software (including open source software), physical facilities, or the systems of our third-party service providers or sub-processors, or the perception that one has occurred, could result in litigation, indemnity obligations, regulatory enforcement actions, investigations, fines, penalties, mitigation and remediation costs, disputes, reputational harm, diversion of management's attention, and other liabilities and damage to our business. Even though we may not control the security measures of our third-party service providers or sub-processors, we may be responsible for any breach of such measures.

Cyber-attacks, denial-of-service attacks, ransomware attacks, business email compromises, computer malware, viruses, and social engineering (including phishing) are prevalent in our industry and our customers' industries. In addition to such attacks, we may experience unavailable systems, unauthorized accidental or unlawful access, acquisition, or disclosure of information due to employee error, theft or misuse, sophisticated nation-state and nation-state supported actors, and advanced persistent threat intrusions. The techniques used to sabotage or to obtain unauthorized access to our platform, systems, networks, or physical facilities in which data is stored or through which data is transmitted change frequently, and we may be unable to implement adequate preventative measures or stop security breaches prior to or while they are occurring. The recovery systems, security protocols, network protection mechanisms, and other security measures that we have integrated into our platform, systems, networks, and physical facilities, which are designed to protect against, detect, and minimize security breaches, may not be adequate to prevent or detect service interruption, system failure, or data loss. We have previously been, and may in the future become, the target of cyber-attacks by third parties seeking unauthorized access to our or our customers' or partners' data or to disrupt our operations or ability to provide our services. Third parties may also exploit vulnerabilities in, or obtain unauthorized access to, platforms, systems, networks, or physical facilities utilized by our third-party processors.

We have contractual and other legal obligations to notify relevant stakeholders of security breaches. Most jurisdictions have enacted laws requiring companies to notify individuals, regulatory authorities, and others of security breaches involving certain types of data. In addition, our agreements with certain customers and partners may require us to notify them in the event of a security breach. Such mandatory disclosures are costly, could lead to negative publicity, may cause our customers or partners to lose confidence in the effectiveness of our security measures, divert management's attention, lead to governmental investigations, and require us to expend significant capital and other resources to respond to or alleviate problems caused by the actual or perceived security breach. Any security breach or effort to mitigate security vulnerabilities could result in unexpected interruptions, delays, cessation of service, and other harm to our business and our competitive position.

A security breach may cause us to breach customer contracts. Our agreements with certain customers may require us to use industry-standard or reasonable measures to safeguard proprietary, personal, or confidential information. A security breach could lead to claims by our customers, their end-users, or other relevant stakeholders that we have failed to comply with such contractual or other legal obligations. As a result, we could be subject to legal action (including the imposition of fines or penalties) and our customers could end their relationships with us. There can be no assurance that any limitations of liability in our contracts would be enforceable or adequate or would otherwise protect us from liabilities or damages.

Litigation resulting from security breaches may adversely affect our business. Unauthorized access to our platform, systems, networks, or physical facilities could result in litigation with our customers, our customers' endusers, or other relevant stakeholders. These proceedings could force us to spend money in defense or settlement, divert management's time and attention, increase our costs of doing business, or adversely affect our reputation. We could be required to fundamentally change our business activities and practices or modify our platform capabilities in response to such litigation, which could have an adverse effect on our business. If a security breach were to occur, and the confidentiality, integrity or availability of our data or the data of our partners, our customers, or our customers' end-users was disrupted, we could incur significant liability, or our platform, systems, or networks may be perceived as less desirable, which could negatively affect our business and damage our reputation.

If we fail to detect or remediate a security breach in a timely manner, or a breach otherwise affects a large amount of data of one or more customers or partners, or if we suffer a cyber-attack that impacts our ability to operate our platform, we may suffer material damage to our reputation, business, financial condition, and results of operations. Further, our insurance coverage may not be adequate for data security, indemnification obligations, or other liabilities. The successful assertion of one or more large claims against us that exceeds our available insurance coverage or results in changes to our insurance policies (including premium increases or the imposition of large deductible or co-insurance requirements) could have an adverse effect on our business. In addition, we cannot be sure that our existing insurance coverage and coverage for errors and omissions will continue to be available on acceptable terms or that our insurers will not deny coverage as to any future claim. Our risks are likely to increase as we continue to expand our platform and geographic footprint, grow our customer and partner base, and process, store, and transmit increasingly large amounts of data.

In addition, our workforce is generally working remotely and may continue to do so following the COVID-19 pandemic, which could increase our cyber security risk, create data accessibility concerns, and make us more susceptible to security breaches or business disruptions. Any of the foregoing could have a material adverse effect on our business, financial condition, results of operations, or prospects.

### We could suffer disruptions, outages, defects, and other performance and quality problems with our platform or with the public cloud and internet infrastructure on which it relies.

Our business depends on our platform to be available without disruption. We have experienced, and may in the future experience, disruptions, outages, defects, and other performance and quality problems with our platform. We have also experienced, and may in the future experience, disruptions, outages, defects, and other performance and quality problems with the public cloud and internet infrastructure on which our platform relies. These problems can be caused by a variety of factors, including introductions of new functionality, vulnerabilities and defects in proprietary and open source software, human error or misconduct, natural disasters (such as tornadoes, earthquakes, or fires), capacity constraints, design limitations, or denial of service attacks or other security-related incidents.

Further, if our contractual and other business relationships with our public cloud providers are terminated, suspended, or suffer a material change to which we are unable to adapt, such as the elimination of services or features on which we depend, we could be unable to provide our platform and could experience significant delays and incur additional expense in transitioning customers to a different public cloud provider.

Any disruptions, outages, defects, and other performance and quality problems with our platform or with the public cloud and internet infrastructure on which it relies, or any material change in our contractual and other business relationships with our public cloud providers, could result in reduced use of our platform, increased expenses, including service credit obligations, and harm to our brand and reputation, any of which could have a material adverse effect on our business, financial condition, and results of operations.

#### We expect fluctuations in our financial results, making it difficult to project future results, and if we fail to meet the expectations of securities analysts or investors with respect to our results of operations, our stock price could decline.

Our results of operations have fluctuated in the past and are expected to fluctuate in the future due to a variety of factors, many of which are outside of our control. As a result, our past results may not be indicative of our future performance. In addition to the other risks described herein, factors that may affect our results of operations include the following:

- fluctuations in demand for or pricing of our platform;
- fluctuations in usage of our platform;

- our ability to attract new customers;
- our ability to retain existing customers;
- customer expansion rates;
- timing, amount, and cost of our investments to expand the capacity of our public cloud providers;
- seasonality;
- investments in new features and functionality;
- fluctuations in customer consumption resulting from our introduction of new features or capabilities to our systems that may impact customer consumption;
- the timing of our customers' purchases;
- the speed with which customers are able to migrate data onto our platform after purchasing capacity;
- fluctuations or delays in purchasing decisions in anticipation of new products or enhancements by us or our competitors;
- changes in customers' budgets and in the timing of their budget cycles and purchasing decisions;
- our ability to control costs, including our operating expenses;
- the amount and timing of payment for operating expenses, particularly research and development and sales and marketing expenses, including commissions;
- the amount and timing of non-cash expenses, including stock-based compensation, goodwill impairments, and other non-cash charges;
- the amount and timing of costs associated with recruiting, training, and integrating new employees and retaining and motivating existing employees;
- the effects and timing of acquisitions and their integration;
- general economic conditions, both domestically and internationally, as well as economic conditions specifically affecting industries in which our customers and partners participate;
- health epidemics or pandemics, such as the coronavirus outbreak (COVID-19);
- the impact, or timing of our adoption, of new accounting pronouncements;
- changes in regulatory or legal environments that may cause us to incur, among other things, expenses associated with compliance;
- the overall tax rate for our business, which may be affected by the mix of income we earn in the United States and in jurisdictions with different tax rates, the effects of stock-based compensation, and the effects of changes in our business;
- the impact of changes in tax laws or judicial or regulatory interpretations of tax laws, which are recorded in the period such laws are enacted or interpretations are issued and may significantly affect the effective tax rate of that period;
- fluctuations in currency exchange rates and changes in the proportion of our revenue and expenses denominated in foreign currencies;
- fluctuations in the market values of our portfolio or strategic investments and in interest rates;
- changes in the competitive dynamics of our market, including consolidation among competitors or customers; and

• significant security breaches of, technical difficulties with, or interruptions to, the delivery and use of our platform.

Any of these and other factors, or the cumulative effect of some of these factors, may cause our results of operations to vary significantly. If our quarterly results of operations fall below the expectations of investors and securities analysts who follow our stock, the price of our common stock could decline substantially, and we could face costly lawsuits, including securities class actions.

### Failure to effectively develop and expand our sales and marketing capabilities could harm our ability to increase our customer base and achieve broader market acceptance of our products and platform.

We must expand our sales and marketing organization to increase our sales to new and existing customers. We plan to continue expanding our direct sales force, both domestically and internationally, particularly our direct enterprise sales organization focused on sales to the world's largest organizations. It may require significant time and resources to effectively onboard new sales and marketing personnel, and our shift to a remote workforce could result in less effective, more operationally complicated, or lengthier onboarding processes. We also plan to dedicate significant resources to sales and marketing programs that are focused on these large organizations. Once a new customer begins using our platform, our sales team will need to continue to focus on expanding consumption with that customer. All of these efforts will require us to invest significant financial and other resources, including in industries and sales channels in which we have limited experience to date. Our business and results of operations will be harmed if our sales and marketing efforts generate increases in revenue that are smaller than anticipated. We may not achieve anticipated revenue growth from expanding our sales force if we are unable to hire, develop, integrate, and retain talented and effective sales personnel, if our new and existing sales personnel are unable to achieve desired productivity levels in a reasonable period of time, or if our sales and marketing programs are not effective.

### Sales efforts to large customers involve risks that may not be present or that are present to a lesser extent with respect to sales to smaller organizations.

Sales to large customers involve risks that may not be present or that are present to a lesser extent with sales to smaller organizations, such as longer sales cycles, more complex customer requirements, including our ability to partner with third-parties that advise such customers or help them integrate their IT solutions, substantial upfront sales costs, and less predictability in completing some of our sales. For example, large customers may require considerable time to evaluate and test our platform prior to making a purchase decision and placing an order. In addition, large customers may be switching from legacy on-premises solutions when purchasing our products, and may rely on third-parties with whom we do not have relationships when making purchasing decisions. A number of factors also influence the length and variability of our sales cycle, including the need to educate potential customers about the uses and benefits of our platform, the discretionary nature of purchasing and budget cycles, and the competitive nature of evaluation and purchasing approval processes. As a result, the length of our sales cycle, from identification of the opportunity to deal closure, may vary significantly from customer to customer, with sales to large enterprises typically taking longer to complete. Moreover, large customers often begin to deploy our products on a limited basis but nevertheless demand implementation services and negotiate pricing discounts, which increase our upfront investment in the sales effort with no guarantee that sales to these customers will justify our substantial upfront investment. If we fail to effectively manage these risks associated with sales cycles and sales to large customers, our business, financial condition, and results of operations may be affected.

### The COVID-19 pandemic could have an adverse impact on our business, operations, and the markets and communities in which we, our partners, and customers operate.

The potential impact and duration of the COVID-19 pandemic (including any new strains or mutations) on the global economy and our business are difficult to assess or predict. Potential impacts include:

- Our customer prospects and our existing customers may experience slowdowns in their businesses, which
  in turn may result in reduced demand for our platform, lengthening of sales cycles, loss of customers, and
  difficulties in collections.
- Our employees are working and may continue to work remotely, which may result in decreased employee productivity, collaboration, and morale, with increased unwanted employee attrition.
- We continue to incur fixed costs, particularly for real estate, and are deriving reduced or no benefit from those costs.

- We may continue to experience disruptions to our growth planning, such as for facilities and international expansion.
- We anticipate incurring costs in returning to work from our facilities around the world, including changes
  to the workplace, such as space planning, food service, and amenities, as well as costs associated with
  complying with new or evolving regulatory requirements, which may vary significantly depending on the
  jurisdiction.
- Our operating lease right-of-use assets may be impaired due to potential loss of sublease income.
- We may be subject to legal liability for safe workplace claims.
- Our critical vendors or partners could go out of business.
- Our in-person marketing events, including customer user conferences, have been canceled and we may
  continue to experience prolonged delays in our ability to reschedule or conduct in-person marketing events
  and other sales and marketing activities.
- Our marketing, sales, professional services, and support organizations are accustomed to extensive face-toface customer and partner interactions, and conducting business virtually is unproven.

As global economic conditions recover from the COVID-19 pandemic, business activity may not recover as quickly as anticipated. Conditions will be subject to the effectiveness of government policies, vaccine administration rates, and other factors that may not be foreseeable. Any of the foregoing could adversely affect our business, financial condition, and results of operations.

#### Our growth depends on the development, expansion, and success of our partner relationships.

As part of our vision for the Data Cloud, we are building, and will need to grow and maintain, a partner ecosystem of data providers, data consumers, and data application developers. The relationships we have with these partners, and that our partners have with our customers, provide our customers with enhanced value from our platform and the Data Cloud. Our future growth will be increasingly dependent on the success of these relationships, and if we are unsuccessful in growing and maintaining these relationships or the types and quality of data supported by or available for consumption on our platform, our business, financial condition, and results of operations could be adversely affected.

Additionally, a small but increasing portion of our revenue is generated as a result of our relationships with global system integrators, managed service providers, and resellers. Increasingly, we and our customers rely on these partners to provide professional services, including customer implementations and migrations from legacy solutions, and there may not be enough qualified partners available, or we may not be able to develop or maintain relationships with enough partners, to meet customer demand. While we provide our partners with training and other enablement programs, these programs may not be effective or utilized consistently, and our return on these investments may be lower than expected. In addition, new partners may require extensive training or significant time and resources to achieve productivity. If we fail to effectively manage and grow our network of these partners, or properly monitor the quality and efficacy of their interactions with our customers, our ability to attract and retain new customers and expand customer consumption of our platform may be impacted, and our operating results and growth rate may be harmed.

### If we are unable to successfully manage the growth of our professional services business and improve our profit margin from these services, our operating results will be harmed.

Our professional services business, which performs implementation services for our customers, has grown as our product revenue has grown. We believe our future success depends in part on investment in professional services to facilitate customer migration from legacy solutions and adoption of our platform, especially with large enterprises. As a result, our sales efforts have and will continue to be focused on helping our customers more quickly realize the value of our platform rather than on the profitability of our professional services business. In the future, we intend to price our professional services based on the anticipated cost of those services and, as a result, expect to improve the gross profit percentage of our professional services business. If we are unable to manage the growth of our professional services business and improve our profit margin from these services, our operating results, including our profit margins, will be harmed.

If we lose key members of our management team or are unable to attract and retain the executives and employees we need to support our operations and growth, our business and future growth prospects may be harmed.

Our success depends in part on the continued services of Frank Slootman, our Chairman and Chief Executive Officer, Michael P. Scarpelli, our Chief Financial Officer, and our other executive officers, as well as our other key employees in the areas of research and development and sales and marketing.

From time to time, there may be changes in our executive management team or other key employees resulting from the hiring or departure of these personnel. Our executive officers and other key employees are employed on an at-will basis, which means that these personnel could terminate their employment with us at any time. The loss of one or more of our executive officers, or the failure by our executive team to effectively work with our employees and lead our company, including as a result of remote working conditions, could harm our business.

In addition, to execute our growth plan, we must attract and retain highly qualified personnel. Competition for these personnel is intense, especially for engineers experienced in designing and developing cloud-based data platform products, experienced sales professionals, and expert customer support personnel. We also are dependent on the continued service of our existing software engineers because of the sophistication of our platform.

In order to continue to hire and retain highly qualified personnel, we will need to continue to hire in new locations around the world, which may add to the complexity and costs of our business operations. From time to time, we have experienced, and we expect to continue to experience, difficulty in hiring and retaining employees with appropriate qualifications. Many of the companies with which we compete for experienced personnel have greater resources than we have. If we hire employees from competitors or other companies, their former employers may attempt to assert that these employees or we have breached their legal obligations, resulting in a diversion of our time and resources. In addition, prospective and existing employees often consider the value of the equity awards they receive in connection with their employment. If the perceived value of our equity awards declines, experiences significant volatility, or increases such that prospective employees believe there is limited upside to the value of our equity awards, or if our existing employees receive significant proceeds from liquidating their previously vested equity awards, it may adversely affect our ability to recruit and retain key employees.

We also believe our culture has been a key contributor to our success to date and that the critical nature of the platform that we provide promotes a sense of greater purpose and fulfillment in our employees. As our workforce becomes more distributed around the world, we may not be able to maintain important aspects of our culture. Any failure to preserve our culture could negatively affect our ability to retain and recruit personnel. If we fail to attract new personnel or fail to retain and motivate our current personnel, our business and future growth prospects would be harmed.

### If the availability of our platform does not meet our service-level commitments to our customers, our current and future revenue may be negatively impacted.

We typically commit to our customers that our platform will maintain a minimum service-level of availability. If we are unable to meet these commitments, we may be obligated to provide customers with additional capacity, which could significantly affect our revenue. We rely on public cloud providers, such as AWS, Azure, and GCP, and any availability interruption in the public cloud could result in us not meeting our service-level commitments to our customers. In some cases, we may not have a contractual right with our public cloud providers that compensates us for any losses due to availability interruptions in the public cloud. Further, any failure to meet our service-level commitments could damage our reputation and adoption of our platform, and we could face loss of revenue from reduced future consumption of our platform. Any service-level failures could adversely affect our business, financial condition, and results of operations.

#### We agree to indemnify customers and other third parties, which exposes us to substantial potential liability.

Our contracts with customers, investors, and other third parties may include indemnification provisions under which we agree to defend and indemnify them against claims and losses arising from alleged infringement, misappropriation, or other violation of intellectual property rights, data protection violations, breaches of representations and warranties, damage to property or persons, or other liabilities arising from our products or such contracts. Although we attempt to limit our indemnity obligations, we may not be successful in doing so, and an event triggering our indemnity obligations could give rise to multiple claims involving multiple customers or other third parties. There is no assurance that our applicable insurance coverage, if any, would cover, in whole or in part, any such indemnity obligations. We may be liable for up to the full amount of the indemnified claims, which could result in substantial liability or material disruption to our business or could negatively impact our relationships with customers or other third parties, reduce demand for our products, and adversely affect our business, financial condition, and results of operations.

Acquisitions, strategic investments, partnerships, or alliances could be difficult to identify, pose integration challenges, divert the attention of management, disrupt our business, dilute stockholder value, and adversely affect our business, financial condition, and results of operations.

We have in the past and may in the future seek to acquire or invest in businesses, joint ventures, and platform technologies that we believe could complement or expand our platform, enhance our technology, or otherwise offer growth opportunities. Further, the proceeds we received from our initial public offering (IPO) in September 2020 increased the likelihood that we will devote resources to exploring larger and more complex acquisitions and investments than we have previously attempted. Any such acquisitions or investments may divert the attention of management and cause us to incur various expenses in identifying, investigating, and pursuing suitable opportunities, whether or not the transactions are completed, and may result in unforeseen operating difficulties and expenditures. In particular, we may encounter difficulties assimilating or integrating the businesses, technologies, products, personnel, or operations of any acquired companies, particularly if the key personnel of an acquired company choose not to work for us, their software is not easily adapted to work with our platform, or we have difficulty retaining the customers of any acquired business due to changes in ownership, management, or otherwise. Any such transactions that we are able to complete may not result in the synergies or other benefits we expect to achieve, which could result in substantial impairment charges. These transactions could also result in dilutive issuances of equity securities or the incurrence of debt, which could adversely affect our results of operations.

#### Seasonality may cause fluctuations in our remaining performance obligations.

Historically, we have received a higher volume of orders from new and existing customers in the fourth fiscal quarter of each year. We believe that this results from the procurement, budgeting, and deployment cycles of many of our customers, particularly our large enterprise customers. This seasonality has an impact on our RPO. We expect this seasonality to become more pronounced as we continue to target large enterprise customers.

We do business with federal, state, and local governments and agencies, and heavily regulated U.S. and foreign organizations; as a result, we face risks related to the procurement process, budget decisions driven by statutory and regulatory determinations, termination of contracts, and compliance with government contracting requirements.

We provide our platform to the U.S. government, state and local governments, and heavily regulated organizations directly and through our partners. We have made, and may continue to make, significant investments to support future sales opportunities in the federal, state, and local government sectors, including obtaining government certifications. However, government certification requirements may change, or we may be unable to achieve or sustain one or more required government certifications. As a result, our ability to sell into the government sector could be restricted until we obtain such certifications.

A substantial majority of our sales to date to government entities have been made indirectly through our distribution and reseller partners. Doing business with government entities presents a variety of risks. The procurement process for governments and their agencies is highly competitive, time-consuming, and may, in certain circumstances, be subject to political influence. We incur significant up-front time and expense, which subjects us to additional compliance risks and costs, without any assurance that we (or a third-party distributor or reseller) will win a contract. Beyond this, demand for our platform may be adversely impacted by public sector budgetary cycles, and funding availability that in any given fiscal cycle may be reduced or delayed, including in connection with an extended federal government shutdown. Further, if we are or our partners are successful in receiving a bid award, that award could be challenged by one or more competitive bidders. Bid protests may result in an increase in expenses related to obtaining contract awards or an unfavorable modification or loss of an award. In the event a bid protest is unsuccessful, the resulting delay in the startup and funding of the work under these contracts may cause our actual results to differ materially and adversely from those anticipated. As a result of these lengthy and uncertain sales cycles, it is difficult for us to predict the timing of entering into customer agreements with government entities.

In addition, public sector customers may have contractual, statutory, or regulatory rights to terminate current contracts with us or our third-party distributors or resellers for convenience or due to a default, though such risk may be assumed by such third-party distributors or resellers. If a contract is terminated for convenience, we may only be able to collect fees for platform consumption prior to termination and settlement expenses. If a contract is terminated due to a default, we may be liable for excess costs incurred by the customer for procuring alternative products or services or be precluded from doing further business with government entities. Further, entities providing services to governments are required to comply with a variety of complex laws, regulations, and contractual provisions relating to the formation, administration, or performance of government contracts that give public sector customers substantial rights and remedies, many of which are not typically found in commercial contracts. These may include rights with respect to price protection, the accuracy of information provided to the government, contractor compliance with supplier diversity policies, and other terms that are particular to government contracts, such as termination rights. These rules may apply to us or third-party resellers or distributors whose practices we may not control. Such parties' non-compliance could result in repercussions with respect to contractual and customer satisfaction issues.

In addition, federal, state, and local governments routinely investigate and audit contractors for compliance with these requirements. If, as a result of an audit, it is determined that we have failed to comply with these requirements, we may be subject to civil and criminal penalties and administrative sanctions, including termination of contracts, forfeiture of profits, costs associated with the triggering of price reduction clauses, fines, and suspensions or debarment from future government business, and we may suffer reputational harm.

Further, we are increasingly doing business in heavily regulated industries, such as the financial services and health care industries. Current and prospective customers, such as those in these industries, may be required to comply with more stringent regulations in connection with subscribing to and implementing our services or particular regulations regarding third-party vendors that may be interpreted differently by different customers. In addition, regulatory agencies may impose requirements toward third-party vendors generally, or our company in particular, that we may not be able to, or may not choose to, meet. In addition, customers in these heavily regulated areas often have a right to conduct audits of our systems, products, and practices. In the event that one or more customers determine that some aspect of our business does not meet regulatory requirements, we may be limited in our ability to continue or expand our business.

Our customers also include a number of non-U.S. governments, to which similar procurement, budgetary, contract, and audit risks of U.S. government contracting also apply, particularly in certain emerging markets where our customer base is less established. In addition, compliance with complex regulations and contracting provisions in a variety of jurisdictions can be expensive and consume significant management resources. In certain jurisdictions, our ability to win business may be constrained by political and other factors unrelated to our competitive position in the market. Each of these difficulties could materially adversely affect our business and results of operations.

#### Any future litigation against us could be costly and time-consuming to defend.

From time to time, we may become subject to legal proceedings and claims, such as claims brought by our customers in connection with commercial disputes, employment claims made by our current or former employees, including claims related to the loss of employee equity grants upon termination, intellectual property claims, or securities class actions or other claims related to any volatility in the trading price of our common stock. Litigation might result in substantial costs and may divert management's attention and resources, which might seriously harm our business, financial condition, and results of operations. Insurance might not cover such claims, might not provide sufficient payments to cover all the costs to resolve one or more such claims, and might not continue to be available on terms acceptable to us (including premium increases or the imposition of large deductible or coinsurance requirements). A claim brought against us that is uninsured or underinsured could result in unanticipated costs, potentially harming our business, financial position, and results of operations. In addition, we cannot be sure that our existing insurance coverage and coverage for errors and omissions will continue to be available on acceptable terms or that our insurers will not deny coverage as to any future claim.

### Unfavorable conditions in our industry or the global economy, or reductions in cloud spending, could limit our ability to grow our business and negatively affect our results of operations.

Our results of operations may vary based on the impact of changes in our industry or the global economy on us or our customers and potential customers. Negative conditions in the general economy both in the United States and abroad, including conditions resulting from changes in gross domestic product growth, financial and credit market fluctuations, international trade relations, pandemic (such as the COVID-19 pandemic), political turmoil, natural catastrophes, warfare, and terrorist attacks on the United States, Europe, the Asia-Pacific region, Japan, or elsewhere, could cause a decrease in business investments, including spending on cloud technologies, and negatively affect the growth of our business. Competitors, many of whom are larger and have greater financial resources than we do, may respond to challenging market conditions by lowering prices in an attempt to attract our customers. We cannot predict the timing, strength, or duration of any economic slowdown, instability, or recovery, generally or within any particular industry.

### Our current operations are international in scope, and we plan further geographic expansion, creating a variety of operational challenges.

A component of our growth strategy involves the further expansion of our operations and customer base internationally. Customer accounts outside the United States generated 16% of our revenue for the fiscal year ended January 31, 2021. We are continuing to adapt to and develop strategies to address international markets, but there is no guarantee that such efforts will have the desired effect. For example, we anticipate that we will need to establish relationships with new partners in order to expand into certain countries, and if we fail to identify, establish, and maintain such relationships, we may be unable to execute on our expansion plans. We expect that our international activities will continue to grow for the foreseeable future as we continue to pursue opportunities in existing and new international markets, which will require significant dedication of management attention and financial resources.

Our current and future international business and operations involve a variety of risks, including:

- slower than anticipated public cloud adoption by international businesses;
- changes in a specific country's or region's political, economic, or legal and regulatory environment, including the effects of Brexit, pandemics, tariffs, trade wars, or long-term environmental risks;
- the need to adapt and localize our platform for specific countries;
- greater difficulty collecting accounts receivable and longer payment cycles;
- unexpected changes in trade relations, regulations, or laws;
- new, evolving, and more stringent regulations relating to privacy and data security and the unauthorized use of, or access to, commercial and personal information, particularly in Europe;
- differing and potentially more onerous labor regulations, especially in Europe, where labor laws are
  generally more advantageous to employees as compared to the United States, including deemed hourly
  wage and overtime regulations in these locations;

- challenges inherent in efficiently managing, and the increased costs associated with, an increased number
  of employees over large geographic distances, including the need to implement appropriate systems,
  policies, benefits, and compliance programs that are specific to each jurisdiction;
- difficulties in managing a business in new markets with diverse cultures, languages, customs, legal systems, alternative dispute systems, and regulatory systems;
- increased travel, real estate, infrastructure, and legal compliance costs associated with international operations;
- currency exchange rate fluctuations and the resulting effect on our revenue and expenses, and the cost and risk of entering into hedging transactions if we choose to do so in the future;
- limitations on, or charges or taxes associated with, our ability to reinvest earnings from operations in one country to fund the capital needs of our operations in other countries;
- laws and business practices favoring local competitors or general market preferences for local vendors;
- limited or insufficient intellectual property protection or difficulties obtaining, maintaining, protecting, or enforcing our intellectual property rights, including our trademarks and patents;
- political instability or terrorist activities;
- COVID-19 or any other pandemics or epidemics that could result in decreased economic activity in certain
  markets, additional costs associated with travel, return to work, or other restrictions that are specific to
  certain markets, decreased use of our products and services, or in our decreased ability to import, export, or
  sell our products and services to existing or new customers in international markets;
- exposure to liabilities under anti-corruption and anti-money laundering laws, including the U.S. Foreign Corrupt Practices Act of 1977, as amended (the FCPA), U.S. bribery laws, the U.K. Bribery Act, and similar laws and regulations in other jurisdictions;
- burdens of complying with laws and regulations related to taxation; and
- regulations, adverse tax burdens, and foreign exchange controls that could make it difficult or costly to repatriate earnings and cash.

We expect to invest substantial time and resources to further expand our international operations and, if we are unable to do so successfully and in a timely manner, our business and results of operations will suffer.

### We may require additional capital to support the growth of our business, and this capital might not be available on acceptable terms, if at all.

We have funded our operations since inception primarily through equity financings, payments received from our customers, and more recently, proceeds from our IPO. We cannot be certain when or if our operations will generate sufficient cash to fully fund our ongoing operations or the growth of our business. We intend to continue to make investments to support our business, which may require us to engage in equity or debt financings to secure additional funds. Additional financing may not be available on terms favorable to us, if at all. If adequate funds are not available on acceptable terms, we may be unable to invest in future growth opportunities, which could harm our business, operating results, and financial condition. If we incur debt, the debt holders would have rights senior to holders of common stock to make claims on our assets, and the terms of any debt could restrict our operations, including our ability to pay dividends on our common stock. Furthermore, if we issue additional equity securities, stockholders will experience dilution, and the new equity securities could have rights senior to those of our common stock. Because our decision to issue securities in the future will depend on numerous considerations, including factors beyond our control, we cannot predict or estimate the amount, timing, or nature of any future issuances of debt or equity securities. As a result, our stockholders bear the risk of future issuances of debt or equity securities reducing the value of our common stock and diluting their interests.

### We are exposed to fluctuations in currency exchange rates and interest rates, which could negatively affect our results of operations and our ability to invest and hold our cash.

Our sales are currently denominated in U.S. dollars and in Euros, and will potentially be denominated in other currencies in the future. Our revenue is, therefore, subject to foreign currency risk. If we are not able to successfully hedge against the risks associated with currency fluctuations, our results of operations could be adversely affected. For example, for international customers with sales denominated in U.S. dollars, a strengthening of the U.S. dollar could increase the real cost of our platform to such customers, which could adversely affect our results of operations. In addition, an increasing portion of our operating expenses is incurred outside the United States. These operating expenses are denominated in foreign currencies and are subject to fluctuations due to changes in foreign currency exchange rates. In addition, we are exposed to fluctuations in interest rates, which may result in a negative interest rate environment, in which interest rates drop below zero. In such a zero interest rate environment, any cash that we may hold with financial institutions will yield a storage charge instead of earning interest income, which may encourage us to spend our cash or make high-risk investments, all of which could adversely affect our financial position, results of operations, and cash flows.

### If our estimates or judgments relating to our critical accounting policies prove to be incorrect, our results of operations could be adversely affected.

The preparation of financial statements in conformity with U.S. generally accepted accounting principles (GAAP) requires management to make estimates and assumptions that affect the amounts reported in our consolidated financial statements and accompanying notes appearing elsewhere herein. We base our estimates on historical experience and on various other assumptions that we believe to be reasonable under the circumstances, as provided in the section titled "Management's Discussion and Analysis of Financial Condition and Results of Operations—Critical Accounting Policies and Estimates." The results of these estimates form the basis for making judgments about the carrying values of assets, liabilities, and equity, and the amount of revenue and expenses that are not readily apparent from other sources. Significant estimates and judgments involve those related to the standalone selling prices (SSP) for each distinct performance obligation, valuation of our common stock prior to the IPO, and stock-based compensation, among others. Our results of operations may be adversely affected if our assumptions change or if actual circumstances differ from those in our assumptions, which could cause our results of operations to fall below the expectations of securities analysts and investors, resulting in a decline in the market price of our common stock.

#### Our business could be disrupted by catastrophic occurrences and similar events.

Our platform and the public cloud infrastructure on which our platform relies are vulnerable to damage or interruption from catastrophic occurrences, such as earthquakes, floods, fires, power loss, telecommunication failures, terrorist attacks, criminal acts, sabotage, other intentional acts of vandalism and misconduct, geopolitical events, disease, such as the COVID-19 pandemic, and similar events. Some of our United States corporate offices and certain of the public cloud data centers in which we operate are located in the San Francisco Bay Area and Pacific Northwest, regions known for seismic activity. Despite any precautions we may take, the occurrence of a natural disaster or other unanticipated problems at our facilities or the facilities of our public cloud providers could result in disruptions, outages, and other performance and quality problems. If we are unable to develop adequate plans to ensure that our business functions continue to operate during and after a disaster and to execute successfully on those plans in the event of a disaster or emergency, our business would be seriously harmed.

#### **Risks Related to Our Intellectual Property**

#### Our intellectual property rights may not protect our business or provide us with a competitive advantage.

To be successful, we must protect our technology and brand in the United States and other jurisdictions through trademarks, trade secrets, patents, copyrights, service marks, invention assignments, contractual restrictions, and other intellectual property rights and confidentiality procedures. Despite our efforts to implement these protections, they may not protect our business or provide us with a competitive advantage for a variety of reasons, including:

- the failure by us to obtain patents and other intellectual property rights for important innovations or maintain appropriate confidentiality and other protective measures to establish and maintain our trade secrets;
- uncertainty in, and evolution of, legal standards relating to the validity, enforceability, and scope of
  protection of intellectual property rights;

- potential invalidation of our intellectual property rights through administrative processes or litigation;
- any inability by us to detect infringement or other misappropriation of our intellectual property rights by third parties; and
- other practical, resource, or business limitations on our ability to enforce our rights.

Further, the laws of certain foreign countries, particularly certain developing countries, do not provide the same level of protection of corporate proprietary information and assets, such as intellectual property, trademarks, trade secrets, know-how, and records, as the laws of the United States. As a result, we may encounter significant problems in protecting and defending our intellectual property or proprietary rights abroad. Additionally, we may also be exposed to material risks of theft or unauthorized reverse engineering of our proprietary information and other intellectual property, including technical data, data sets, or other sensitive information. Our efforts to enforce our intellectual property rights in such foreign countries may be inadequate to obtain a significant commercial advantage from the intellectual property that we develop, which could have a material adverse effect on our business, financial condition, and results of operations. Moreover, if we are unable to prevent the disclosure of our trade secrets to third parties, or if our competitors independently develop any of our trade secrets, we may not be able to establish or maintain a competitive advantage in our market, which could seriously harm our business.

Litigation may be necessary to enforce our intellectual property or proprietary rights, protect our trade secrets, or determine the validity and scope of proprietary rights claimed by others. Any litigation, whether or not resolved in our favor, could result in significant expense to us, divert the efforts of our technical and management personnel, and result in counterclaims with respect to infringement of intellectual property rights by us. If we are unable to prevent third parties from infringing upon or misappropriating our intellectual property or are required to incur substantial expenses defending our intellectual property rights, our business, financial condition, and results of operations may be materially adversely affected.

# We may become subject to intellectual property disputes, which are costly and may subject us to significant liability and increased costs of doing business.

We compete in markets where there are a large number of patents, copyrights, trademarks, trade secrets, and other intellectual and proprietary rights, as well as disputes regarding infringement of these rights. In addition, many of the holders of patents, copyrights, trademarks, trade secrets, and other intellectual and proprietary rights have extensive intellectual property portfolios and greater resources than we do to enforce their rights. As compared to our large competitors, our patent portfolio is relatively undeveloped and may not provide a material deterrent to such assertions or provide us with a strong basis to counterclaim or negotiate settlements. Further, to the extent assertions are made against us by entities that hold patents but are not operating companies, our patent portfolio may not provide deterrence because such entities are not concerned with counterclaims.

Any intellectual property litigation to which we become a party may require us to do one or more of the following:

- cease selling, licensing, or using products or features that incorporate the intellectual property rights that we allegedly infringe, misappropriate, or violate;
- require us to change the name of our products or services;
- make substantial payments for legal fees, settlement payments, or other costs or damages, including indemnification of third parties;
- obtain a license or enter into a royalty agreement, either of which may not be available on reasonable terms or at all, in order to obtain the right to sell or use the relevant intellectual property; or
- redesign the allegedly infringing products to avoid infringement, misappropriation, or violation, which could be costly, time-consuming, or impossible.

Intellectual property litigation is typically complex, time consuming, and expensive to resolve and would divert the time and attention of our management and technical personnel. It may also result in adverse publicity, which could harm our reputation and ability to attract or retain employees, customers, or partners. As we grow, we may experience a heightened risk of allegations of intellectual property infringement. An adverse result in any litigation claims against us could have a material adverse effect on our business, financial condition, and results of operations.

If we use open source software inconsistent with our policies and procedures or the license terms applicable to such software, we could be subject to legal expenses, damages, or costly remediation or disruption to our business.

We use open source software in our platform. From time to time, companies that use third-party open source software have faced claims challenging the use of such open source software and their compliance with the terms of the applicable open source license. We may be subject to suits by parties claiming ownership of what we believe to be open source software or claiming non-compliance with the applicable open source licensing terms. Additionally, while we have policies and procedures in place designed to govern our use of open source software, there is a risk that we may incorporate open source software with onerous licensing terms, including the obligation to make our source code available for others to use or modify without compensation to us, or inadvertently use third-party open source software in a manner that exposes us to claims of non-compliance with the applicable terms of such license, including claims for infringement of intellectual property rights or for breach of contract. If we receive an allegation that we have violated an open source license, we may incur significant legal expenses, be subject to damages, be required to redesign our product to remove the open source software or publicly release certain portions of our proprietary source code, or be required to comply with onerous license restrictions, all of which could have a material impact on our business. Even in the absence of a claim, if we discover the use of open source software inconsistent with our policies, we could expend significant time and resources to replace the open source software or obtain a commercial license, if available. All of these risks are heightened by the fact that the ownership of open source software can be uncertain, leading to litigation, and many of the licenses applicable to open source software have not been interpreted by courts, and these licenses could be construed to impose unanticipated conditions or restrictions on our ability to commercialize our products. Any use of open source software inconsistent with our policies or licensing terms could harm our business and financial position.

# Risks Related to Our Tax, Legal, and Regulatory Environment

Complying with evolving privacy and other data related laws as well as contractual and other requirements may be expensive and force us to make adverse changes to our business, and the failure or perceived failure to comply with such laws, contracts, and other requirements could result in significant fines and liability or otherwise result in substantial harm to our business and prospects.

We are subject to data privacy and protection laws, regulations, policies, and contractual obligations that apply to the collection, transmission, storage, processing, and use of personal information or personal data, which among other things, impose certain requirements relating to the privacy and security of personal information. Laws and regulations governing data privacy and protection, the use of the internet as a commercial medium, the use of data in artificial intelligence and machine learning, and data sovereignty requirements are rapidly evolving, extensive, complex, and include inconsistencies and uncertainties. Examples of recent and anticipated developments that have or could impact our business include the following:

- The General Data Protection Regulation (GDPR) took effect in May 2018 and established requirements applicable to the handling of personal information of residents of the European Union (EU).
- The EU has proposed the Regulation on Privacy and Electronic Communications (ePrivacy Regulation), which, if adopted, would impose new obligations on the use of personal information in the context of electronic communications, particularly with respect to online tracking technologies and direct marketing.
- The United Kingdom's (U.K.) withdrawal from the EU, which is commonly referred to as "Brexit."
   Although U.K. privacy, data protection, and data security laws are designed to be consistent with the GDPR, uncertainty remains regarding how data transfers to and from the U.K. will be regulated notwithstanding Brexit.
- We are following developments regarding the frameworks that address the transfer of personal information
  outside of the EU and Switzerland, including the Privacy Shield frameworks and the standard contractual
  clauses, such as the invalidation of the EU-U.S. Privacy Shield framework and proposed new standard
  contractual clauses and recommendations by the European Data Protection Board in November 2020 on
  measures that supplement transfer tools (such as standard contractual clauses) to ensure the EU level of
  protection of personal information.

- In January 2020, the California Consumer Privacy Act (CCPA) took effect, providing California residents increased privacy rights and protections, including the ability to opt out of specific disclosures of their personal information. Further, in November 2020, California voters approved the California Privacy Rights Act of 2020 (CPRA), which takes effect January 1, 2023 and, in part, is expected to (i) provide California residents with the ability to limit use of sensitive information, (ii) increase the maximum penalties for specific data protection violations affecting California residents under the age of 16, and (iii) establish the California Privacy Protection Agency for purposes of implementing and enforcing the CPRA. Other U.S. states are considering adopting similar laws.
- Both U.S. and non-U.S. governments are considering regulating artificial intelligence and machine learning.
- The certifications we may maintain and the standards that may be applicable to our business, such as the U.S. Federal Risk and Authorization Management Program, PCI-DSS, ISO/IEC 27001, HI-TRUST CSF, among others, are becoming more stringent.

These and other similar legal and regulatory developments could contribute to legal and economic uncertainty, increase our exposure to liability, affect how we design, market, sell, and operate our platform, how our customers and partners process and share data, how we process and use data, and how we transfer personal data from one jurisdiction to another, any of which could require us to take on more onerous obligations in our contracts, impact our ability to operate in certain jurisdictions, and/or negatively impact the types of data available on or the demand for our platform. It is possible that new and existing laws may be interpreted and applied in a manner that is inconsistent with our practices and our efforts to comply with the evolving data protection rules may be unsuccessful. We may incur substantial costs to comply with such laws and regulations, to meet the demands of our customers relating to their own compliance with applicable laws and regulations, and to establish and maintain internal policies, self-certifications, and third-party certifications supporting our compliance programs. Our customers may delegate their GDPR compliance or other privacy law obligations to us via contract, and we may otherwise be required to expend resources to assist our customers with such compliance obligations. In addition, any actual or perceived non-compliance with applicable laws, regulations, policies, contractual obligations, or certifications could result in proceedings, investigations, or claims against us by regulatory authorities, customers, or others, leading to reputational harm, significant fines, litigation costs, and damages. For example, if regulators assert that we have failed to comply with the GDPR, we may be subject to fines of up to EUR 20 million or 4% of our worldwide annual revenue, whichever is greater, as well as potential data processing restrictions and penalties for a violation of certain GDPR requirements. Even if we are not determined to have violated these laws and other obligations, investigations into these issues typically require the expenditure of significant resources and generate negative publicity. In addition, any failure by our third-party processors to comply with applicable law, regulations, or contractual obligations could result in proceedings against us by governmental entities or others. All of these impacts could have a material adverse effect on our business, financial condition, and results of operations.

We may publish privacy policies and other documentation regarding our collection, processing, use, and disclosure of personal information, or other confidential information. Although we endeavor to comply with our published policies, certifications, and documentation, we may at times fail to do so or may be perceived to have failed to do so. Moreover, despite our efforts, we may not be successful in achieving compliance if our employees or vendors fail to comply with our published policies, certifications, and documentation. Such failures can subject us to potential foreign, local, state, and federal action if they are found to be deceptive, unfair, or misrepresentative of our actual practices. Claims that we have violated individuals' privacy rights or failed to comply with data protection laws or applicable privacy notices even if we are not found liable, could be expensive and time-consuming to defend and could result in adverse publicity that could harm our business.

We are subject to anti-corruption, anti-bribery, anti-money laundering, and similar laws, and non-compliance with such laws can subject us to criminal or civil liability and harm our business, financial condition, and results of operations.

We are subject to the FCPA, U.S. domestic bribery laws, the U.K. Bribery Act 2010, and other anti-corruption and anti-money laundering laws in the countries in which we conduct business. Anti-corruption and anti-bribery laws have been enforced aggressively in recent years and are interpreted broadly to generally prohibit companies, their employees, and their third-party intermediaries from authorizing, offering, or providing, directly or indirectly, improper payments or benefits to recipients in the public or private sector. As we increase our international sales and business and sales to the public sector, we may engage with business partners and third-party intermediaries to market or resell our products and to obtain necessary permits, licenses, and other regulatory approvals. In addition, we or our third-party intermediaries may have direct or indirect interactions with officials and employees of government agencies or state-owned or affiliated entities. We can be held liable for the corrupt or other illegal activities of these third-party intermediaries, our employees, representatives, contractors, partners, and agents, even if we do not explicitly authorize such activities.

While we have policies and procedures to address compliance with such laws, there is a risk that our employees, agents, and other third parties with which we do business, including reseller and system integrator partners, will take actions in violation of our policies and applicable law, for which we may be ultimately held responsible. As we expand internationally, our risks under these laws may increase.

Detecting, investigating, and resolving actual or alleged violations of anti-corruption laws can require a significant diversion of time, resources, and attention from senior management. In addition, noncompliance with anti-corruption, anti-bribery, or anti-money laundering laws could subject us to whistleblower complaints, investigations, sanctions, settlements, prosecution, enforcement actions, fines, damages, other civil or criminal penalties or injunctions, suspension or debarment from contracting with certain persons, reputational harm, adverse media coverage, and other collateral consequences. If any subpoenas or investigations are launched, or governmental or other sanctions are imposed, or if we do not prevail in any possible civil or criminal proceeding, our business, financial condition, and results of operations could be harmed.

# We are subject to governmental export and import controls that could impair our ability to compete in international markets or subject us to liability if we violate the controls.

Our platform is subject to U.S. export controls, including the U.S. Export Administration Regulations, and we incorporate encryption technology into our platform. This encryption technology may be exported outside of the United States only with the required export authorizations, including by license, a license exception, or other appropriate government authorizations, including the filing of an encryption classification request or self-classification report.

Obtaining the necessary export license or other authorization for a particular sale may be time-consuming and may result in the delay or loss of sales opportunities. Furthermore, our activities are subject to U.S. economic sanctions laws and regulations administered by various U.S. agencies, including the U.S. Treasury Department's Office of Foreign Assets Control, that prohibit the sale or supply of most products and services to embargoed jurisdictions or sanctioned parties. Violations of U.S. sanctions or export control regulations can result in significant fines or penalties and possible incarceration for responsible employees and managers.

If our channel partners fail to obtain appropriate import, export, or re-export licenses or permits, we may also be adversely affected through reputational harm, as well as other negative consequences, including government investigations and penalties.

Also, various countries, in addition to the United States, regulate the import and export of certain encryption and other technology, including import and export licensing requirements, and have enacted laws that could limit our ability to distribute our platform in those countries. Changes in our platform or future changes in export and import regulations may create delays in the introduction of our platform in international markets, prevent our customers with international operations from using our platform globally or, in some cases, prevent the export or import of our platform to certain countries, governments, or persons altogether. From time to time, various governmental agencies have proposed additional regulation of encryption technology. Any change in export or import regulations, economic sanctions, or related legislation, increased export and import controls, or change in the countries, governments, persons, or technologies targeted by such regulations, could result in decreased use of our platform by, or in our decreased ability to export or sell our platform to, existing or potential customers with international operations. Any decreased use of our platform or limitation on our ability to export or sell our platform would adversely affect our business, financial condition, and results of operations.

#### Our international operations may subject us to greater than anticipated tax liabilities.

We are expanding our international operations to better support our growth into international markets. Our corporate structure and associated transfer pricing policies contemplate future growth in international markets, and consider the functions, risks, and assets of the various entities involved in intercompany transactions. The amount of taxes we pay in different jurisdictions may depend on the application of the tax laws of various jurisdictions, including the United States, to our international business activities, changes in tax rates, new or revised tax laws or interpretations of existing tax laws and policies, and our ability to operate our business in a manner consistent with our corporate structure and intercompany arrangements. The taxing authorities of the jurisdictions in which we operate may challenge our methodologies for pricing intercompany transactions pursuant to our intercompany arrangements or disagree with our determinations as to the income and expenses attributable to specific jurisdictions. If such a challenge or disagreement were to occur, and our position was not sustained, we could be required to pay additional taxes, interest, and penalties, which could result in one-time tax charges, higher effective tax rates, reduced cash flows, and lower overall profitability of our operations. Our financial statements could fail to reflect adequate reserves to cover such a contingency.

# Changes in tax laws or tax rulings could materially affect our financial position, results of operations, and cash flows.

The tax regimes we are subject to or operate under, including income and non-income taxes, are unsettled and may be subject to significant change. Changes in tax laws, regulations, or rulings, or changes in interpretations of existing laws and regulations, could materially affect our financial position and results of operations. For example, the 2017 Tax Cuts and Jobs Act (Tax Act) made broad and complex changes to the U.S. tax code, including changes to U.S. federal tax rates, additional limitations on the deductibility of interest, both positive and negative changes to the utilization of future net operating loss (NOL) carryforwards, allowing for the expensing of certain capital expenditures, and putting into effect the migration from a "worldwide" system of taxation to a territorial system. The issuance of additional regulatory or accounting guidance related to the Tax Act could materially affect our tax obligations and effective tax rate in the period issued. In addition, many countries in Europe, as well as a number of other countries and organizations (including the Organization for Economic Cooperation and Development and the European Commission), have recently proposed, recommended, or (in the case of countries) enacted or otherwise become subject to changes to existing tax laws or new tax laws that could significantly increase our tax obligations in the countries where we do business or require us to change the manner in which we operate our business. These proposals, recommendations and enactments include changes to the existing framework in respect of income taxes, as well as new types of non-income taxes (such as taxes based on a percentage of revenue or taxes applicable to digital services) which could apply to our business.

Due to the large and expanding scale of our international business activities, these types of changes to the taxation of our activities could increase our worldwide effective tax rate, increase the amount of taxes imposed on our business, and harm our financial position. Such changes may also apply retroactively to our historical operations and result in taxes greater than the amounts estimated and recorded in our financial statements.

#### Our ability to use our net operating loss carryforwards may be limited.

We have incurred substantial losses during our history, do not expect to become profitable in the near future, and may never achieve profitability. Unused U.S. federal NOLs for taxable years beginning before January 1, 2018, may be carried forward to offset future taxable income, if any, until such unused NOLs expire. Under legislation enacted in 2017, informally titled the Tax Act, as modified by legislation enacted on March 27, 2020, entitled the Coronavirus Aid, Relief, and Economic Security Act (the CARES Act), U.S. federal NOLs incurred in taxable years beginning after December 31, 2017, can be carried forward indefinitely, but the deductibility of such U.S. federal NOLs in taxable years beginning after December 31, 2020 is limited to 80% of taxable income. It is uncertain if and to what extent various states will conform to the Tax Act or the CARES Act. For instance, for California income tax purposes, California NOLs will be suspended for tax years beginning after 2019 but before 2023.

As of January 31, 2021, we had U.S. federal and state net operating loss carryforwards of \$1.9 billion and \$1.4 billion, respectively. Of the \$1.9 billion U.S. federal net operating loss carryforwards, \$1.8 billion may be carried forward indefinitely with utilization limited to 80% of taxable income, and the remaining \$0.1 billion will begin to expire in 2031. The state net operating loss carryforwards begin to expire in 2024.

In addition, under Section 382 of the Internal Revenue Code of 1986, as amended (the Code), and corresponding provisions of state law, if a corporation undergoes an "ownership change," which is generally defined as one or more stockholders or groups of stockholders who own at least 5% of our stock increasing their ownership by more than 50 percentage points over their lowest ownership percentage within a rolling three-year period, the corporation's ability to use its pre-change NOL carryforwards to offset its post-change income or taxes may be limited. It is possible that we may experience ownership changes as a result of our initial public offering or in the future as a result of subsequent shifts in our stock ownership, some of which may be outside of our control. This could limit the amount of NOLs that we can utilize annually to offset future taxable income or tax liabilities. Subsequent ownership changes and changes to the U.S. tax rules in respect of the utilization of NOLs may further affect the limitation in future years. In addition, at the state level, there may be periods during which the use of NOLs is suspended or otherwise limited, which could accelerate or permanently increase state taxes owed.

# Changes in our effective tax rate or tax liability may have an adverse effect on our results of operations.

We are subject to income taxes in the United States and various foreign jurisdictions. The determination of our worldwide provision for income taxes and other tax liabilities requires significant judgment by management, and there are many transactions where the ultimate tax determination is uncertain. We believe that our provision for income taxes is reasonable, but the ultimate tax outcome may differ from the amounts recorded in our consolidated financial statements and may materially affect our financial results in the period or periods in which such outcome is determined.

Our effective tax rate could increase due to several factors, including:

- changes in the relative amounts of income before taxes in the various jurisdictions in which we operate that have differing statutory tax rates;
- changes in tax laws, tax treaties, and regulations or the interpretation of them, including the Tax Act and the CARES Act;
- changes to our assessment about our ability to realize our deferred tax assets that are based on estimates of
  our future results, the prudence and feasibility of possible tax planning strategies, and the economic and
  political environments in which we do business;
- the outcome of current and future tax audits, examinations, or administrative appeals; and
- the effects of acquisitions.

Any of these developments could adversely affect our results of operations.

#### Risks Related to the Ownership of Our Common Stock

# Our stock price may be volatile, and the value of our common stock may decline.

The market price of our common stock has been and may continue to be highly volatile and may fluctuate or decline substantially as a result of a variety of factors, some of which are beyond our control, including:

- actual or anticipated fluctuations in our financial condition or results of operations;
- variance in our financial performance from expectations of securities analysts;
- changes in the pricing or consumption of our platform;
- changes in our projected operating and financial results;
- changes in laws or regulations applicable to our platform;
- announcements by us or our competitors of significant business developments, acquisitions, or new offerings;
- significant data breaches, disruptions to, or other incidents involving our platform;
- our involvement in litigation;
- future sales of our common stock by us or our stockholders, including as a result of our IPO lock-up release in March 2021;
- changes in senior management or key personnel;
- the trading volume of our common stock;
- changes in the anticipated future size and growth rate of our market; and
- general economic and market conditions.

Broad market and industry fluctuations, as well as general economic, political, regulatory, and market conditions, such as recessions, interest rate changes, or international currency fluctuations, may also negatively impact the market price of our common stock. In addition, technology stocks have historically experienced high levels of volatility. In the past, companies that have experienced volatility in the market price of their securities have been subject to securities class action litigation. We may be the target of this type of litigation in the future, which could result in substantial expenses and divert our management's attention.

# Future sales of our common stock in the public market could cause the market price of our common stock to decline.

Sales of a substantial number of shares of our common stock in the public market, or the perception that these sales might occur, could depress the market price of our common stock and could impair our ability to raise capital through the sale of additional equity securities. Many of our stockholders who held our capital stock prior to completion of our IPO have substantial unrecognized gains on the value of the equity they hold based upon the price at which shares were sold in our IPO, and therefore, they may take steps to sell their shares or otherwise secure the unrecognized gains on those shares. We are unable to predict the timing of or the effect that such sales may have on the prevailing market price of our common stock.

The 4,166,666 shares of common stock purchased in the two concurrent private placements completed in September 2020, and the 4,042,043 shares of common stock purchased in September 2020 in the secondary transaction from one of our stockholders, are subject to a market standoff agreement with us for a period of up to 365 days after September 15, 2020. Additionally, the shares of common stock subject to outstanding options and restricted stock unit awards under our equity incentive plans, and the shares reserved for future issuance under our equity incentive plans will become eligible for sale in the public market upon issuance, subject to compliance with applicable securities laws.

Further, certain holders of our common stock have rights, subject to some conditions, to require us to file registration statements covering the sale of their shares or to include their shares in registration statements that we may file for ourselves or other stockholders.

# Our issuance of additional capital stock in connection with financings, acquisitions, investments, our equity incentive plans, or otherwise will dilute all other stockholders.

We expect to issue additional capital stock in the future that will result in dilution to all other stockholders. We expect to grant equity awards to employees, directors, and consultants under our equity incentive plans. We may also raise capital through equity financings in the future. As part of our business strategy, we may acquire or make investments in companies, products, or technologies and issue equity securities to pay for any such acquisition or investment. Any such issuances of additional capital stock may cause stockholders to experience significant dilution of their ownership interests and the per share value of our common stock to decline.

# If securities or industry analysts do not publish research or publish unfavorable or inaccurate research about our business, the market price and trading volume of our common stock could decline.

The market price and trading volume of our common stock is heavily influenced by the way analysts interpret our financial information and other disclosures. We do not have control over these analysts. If securities analysts or industry analysts cease coverage of us, our stock price would be negatively affected. If securities or industry analysts do not publish research or reports about our business, downgrade our common stock, or publish negative reports about our business, our stock price would likely decline. If one or more of these analysts cease coverage of us or fail to publish reports on us regularly, demand for our common stock could decrease, which might cause our stock price to decline and could decrease the trading volume of our common stock.

# We do not intend to pay dividends for the foreseeable future and, as a result, the ability of the holders of our common stock to achieve a return on their investment will depend on appreciation in the price of our common stock.

We have never declared or paid any cash dividends on our capital stock, and we do not intend to pay any cash dividends in the foreseeable future. Any determination to pay dividends in the future will be at the discretion of our board of directors. Accordingly, holders of our common stock may need to rely on sales of our common stock after price appreciation, which may never occur, as the only way to realize any future gains on their investment.

# We are an "emerging growth company," and we cannot be certain if the reduced reporting and disclosure requirements applicable to emerging growth companies will make our common stock less attractive to investors.

We are an "emerging growth company," as defined in the JOBS Act, and we may take advantage of certain exemptions from reporting requirements that are applicable to other public companies that are not "emerging growth companies," including the auditor attestation requirements of Section 404 of the Sarbanes-Oxley Act (Section 404), reduced disclosure obligations regarding executive compensation in our periodic reports and proxy statements, and exemptions from the requirements of holding a non-binding advisory vote on executive compensation and stockholder approval of any golden parachute payments not previously approved. Pursuant to Section 107 of the JOBS Act, as an emerging growth company, we have elected to use the extended transition period for complying with new or revised accounting standards until those standards would otherwise apply to private companies. As a result, our consolidated financial statements may not be comparable to the financial statements of issuers who are required to comply with the effective dates for new or revised accounting standards that are applicable to public companies, which may make our common stock less attractive to investors. In addition, if we cease to be an emerging growth company, we will no longer be able to use the extended transition period for complying with new or revised accounting standards.

We will remain an emerging growth company until the earliest of: (1) January 31, 2026, the last day of the fiscal year following the fifth anniversary of the IPO; (2) the last day of the first fiscal year in which our annual gross revenue is \$1.07 billion or more; (3) the date on which we have, during the previous rolling three-year period, issued more than \$1 billion in non-convertible debt securities; and (4) the date we qualify as a "large accelerated filer," with at least \$700 million of equity securities held by non-affiliates.

We cannot predict if investors will find our common stock less attractive if we choose to rely on these exemptions. For example, if we do not adopt a new or revised accounting standard, our future results of operations may not be comparable to the results of operations of certain other companies in our industry that adopted such standards. If some investors find our common stock less attractive as a result, there may be a less active trading market for our common stock, and our stock price may be more volatile.

We incur significant costs as a result of operating as a public company, and our management is required to devote substantial time to compliance with our public company responsibilities and corporate governance practices.

As a public company, we incur significant legal, accounting, and other expenses that we did not incur as a private company, which we expect to further increase after we are no longer an "emerging growth company." The Sarbanes-Oxley Act, the Dodd-Frank Wall Street Reform and Consumer Protection Act, the listing requirements of the New York Stock Exchange, and other applicable securities rules and regulations impose various requirements on public companies. Our management and other personnel devote a substantial amount of time to compliance with these requirements. Moreover, these rules and regulations have increased our legal and financial compliance costs and will make some activities more time-consuming and costly. We cannot predict or estimate the amount of additional costs we will incur as a public company or the specific timing of such costs.

As a result of being a public company, we are obligated to develop and maintain proper and effective internal control over financial reporting, and any failure to maintain the adequacy of these internal controls may adversely affect investor confidence in our company and, as a result, the value of our common stock.

We will be required, pursuant to Section 404, to furnish a report by management on, among other things, the effectiveness of our internal control over financial reporting as of January 31, 2022. This assessment will need to include disclosure of any material weaknesses identified by our management in our internal control over financial reporting. In addition, our independent registered public accounting firm will be required to attest to the effectiveness of our internal control over financial reporting in our first annual report required to be filed with the SEC following the date we are no longer an "emerging growth company." We have recently commenced the costly and challenging process of compiling the system and processing documentation necessary to perform the evaluation needed to comply with Section 404, but we may not be able to complete our evaluation, testing, and any required remediation in a timely fashion once initiated. Our compliance with Section 404 will require that we incur substantial expenses and expend significant management efforts. We have only recently established an internal audit group, and as we continue to grow, we will hire additional accounting and financial staff with appropriate public company experience and technical accounting knowledge and compile the system and process documentation necessary to perform the evaluation needed to comply with Section 404.

During the evaluation and testing process of our internal controls, if we identify one or more material weaknesses in our internal control over financial reporting, we will be unable to certify that our internal control over financial reporting is effective. We cannot assure you that there will not be material weaknesses or significant deficiencies in our internal control over financial reporting in the future. Any failure to maintain internal control over financial reporting could severely inhibit our ability to accurately report our financial condition or results of operations. If we are unable to conclude that our internal control over financial reporting is effective, or if our independent registered public accounting firm determines we have a material weakness or significant deficiency in our internal control over financial reporting, we could lose investor confidence in the accuracy and completeness of our financial reports, the market price of our common stock could decline, and we could be subject to sanctions or investigations by the SEC or other regulatory authorities. Failure to remedy any material weakness in our internal control over financial reporting, or to implement or maintain other effective control systems required of public companies, could also restrict our future access to the capital markets.

Anti-takeover provisions in our charter documents and under Delaware law could make an acquisition of our company more difficult, limit attempts by our stockholders to replace or remove our current management, and limit the market price of our common stock.

Provisions in our amended and restated certificate of incorporation and amended and restated bylaws may have the effect of delaying or preventing a change of control or changes in our management. Our amended and restated certificate of incorporation and amended and restated bylaws include provisions that:

authorize our board of directors to issue, without further action by the stockholders, shares of undesignated
preferred stock with terms, rights, and preferences determined by our board of directors that may be senior
to our common stock;

- require that any action to be taken by our stockholders be effected at a duly called annual or special meeting and not by written consent;
- specify that special meetings of our stockholders can be called only by our board of directors, the chairperson of our board of directors, or our Chief Executive Officer;
- establish an advance notice procedure for stockholder proposals to be brought before an annual meeting, including proposed nominations of persons for election to our board of directors;
- establish that our board of directors is divided into three classes, with each class serving three-year staggered terms;
- prohibit cumulative voting in the election of directors;
- provide that our directors may only be removed for cause;
- provide that vacancies on our board of directors may be filled only by a majority of directors then in office, even though less than a quorum; and
- require the approval of our board of directors or the holders of at least 66 2/3% of our outstanding shares of voting stock to amend our bylaws and certain provisions of our certificate of incorporation.

These provisions may frustrate or prevent any attempts by our stockholders to replace or remove our current management by making it more difficult for stockholders to replace members of our board of directors, which is responsible for appointing the members of our management. In addition, because we are incorporated in Delaware, we are governed by the provisions of Section 203 of the Delaware General Corporation Law, which generally, subject to certain exceptions, prohibits a Delaware corporation from engaging in any of a broad range of business combinations with any "interested" stockholder for a period of three years following the date on which the stockholder became an "interested" stockholder. Any of the foregoing provisions could limit the price that investors might be willing to pay in the future for shares of our common stock, and they could deter potential acquirers of our company, thereby reducing the likelihood that holders of our common stock would receive a premium for their shares of our common stock in an acquisition.

Our amended and restated certificate of incorporation designates the Court of Chancery of the State of Delaware and, to the extent enforceable, the federal district courts of the United States of America as the exclusive forums for certain disputes between us and our stockholders, which will restrict our stockholders' ability to choose the judicial forum for disputes with us or our directors, officers, or employees.

Our amended and restated certificate of incorporation provides that the Court of Chancery of the State of Delaware is the exclusive forum for the following types of actions or proceedings under Delaware statutory or common law: any derivative action or proceeding brought on our behalf, any action asserting a breach of a fiduciary duty, any action asserting a claim against us arising pursuant to the Delaware General Corporation Law, our amended and restated certificate of incorporation, or our amended and restated bylaws, or any action asserting a claim against us that is governed by the internal affairs doctrine. This choice of forum provision does not apply to suits brought to enforce a duty or liability created by the Exchange Act or any other claim for which the federal courts have exclusive jurisdiction.

Furthermore, Section 22 of the Securities Act creates concurrent jurisdiction for federal and state courts over all such Securities Act actions. Accordingly, both state and federal courts have jurisdiction to entertain such claims. To prevent having to litigate claims in multiple jurisdictions and the threat of inconsistent or contrary rulings by different courts, among other considerations, our amended and restated certificate of incorporation provides that the federal district courts of the United States of America will be the exclusive forum for resolving any complaint asserting a cause of action arising under the Securities Act. While the Delaware courts have determined that such choice of forum provisions are facially valid, a stockholder may nevertheless seek to bring a claim in a venue other than those designated in the exclusive forum provisions. In such instance, we would expect to vigorously assert the validity and enforceability of the exclusive forum provisions of our amended and restated certificate of incorporation. This may require significant additional costs associated with resolving such action in other jurisdictions and there can be no assurance that the provisions will be enforced by a court in those other jurisdictions.

These choice of forum provisions may limit a stockholder's ability to bring a claim in a judicial forum that it finds favorable for disputes with us or our directors, officers, or other employees. If a court were to find either exclusive-forum provision in our amended and restated certificate of incorporation to be inapplicable or unenforceable in an action, we may incur additional costs associated with resolving the dispute in other jurisdictions, which could seriously harm our business.

#### ITEM 1B. UNRESOLVED STAFF COMMENTS

None.

#### **ITEM 2. PROPERTIES**

We are a Delaware corporation with a globally distributed workforce. We recruit and hire employees in jurisdictions around the world based on a range of factors, including the available talent pool, the type of work being performed, the relative cost of labor, regulatory requirements and costs, and other considerations. Since April 2020, the vast majority of our workforce has been working remotely. Although we expect most of our employees to return to physical offices in the future, the nature and extent of that return is uncertain. We currently lease offices in the United States in Atlanta, Georgia; Bellevue, Washington; Boston, Massachusetts; Chicago, Illinois; Denver, Colorado; Dublin, California; McLean, Virginia; New York, New York; Philadelphia, Pennsylvania; and San Mateo, California, currently our largest lease, where we occupy facilities totaling approximately 210,115 square feet. We also have offices in multiple locations in Canada, Europe, the Asia-Pacific region, and Japan. All of our offices are leased, and we do not own any real property. While we believe that our current facilities are adequate to meet our foreseeable needs, we intend to expand our facilities in the future as we continue to add employees around the world. We believe that suitable additional or alternative space will be available to accommodate our future growth.

# **ITEM 3. LEGAL PROCEEDINGS**

From time to time, we have been and will continue to be subject to legal proceedings and claims. We are not presently a party to any legal proceedings that, if determined adversely to us, would individually or taken together have a material adverse effect on our business, results of operations, financial condition, or cash flows. We have received, and may in the future continue to receive, claims from third parties asserting, among other things, infringement of their intellectual property rights. Future litigation may be necessary to defend ourselves, our partners, and our customers by determining the scope, enforceability, and validity of third-party proprietary rights, or to establish our proprietary rights. The results of any current or future litigation cannot be predicted with certainty, and regardless of the outcome, litigation can have an adverse impact on us because of defense and settlement costs, diversion of management resources, and other factors.

## ITEM 4. MINE SAFETY DISCLOSURES

None.

#### PART II

# ITEM 5. MARKET FOR REGISTRANT'S COMMON EQUITY, RELATED STOCKHOLDER MATTERS AND ISSUER PURCHASES OF EQUITY SECURITIES

#### Market Price of Our Class A Common Stock

Our Class A common stock, par value \$0.0001 per share, is listed on the New York Stock Exchange, under the symbol "SNOW" and began trading on September 16, 2020. Prior to that date, there was no public trading market for our Class A common stock.

#### Holders of Record

As of March 1, 2021, there were 512 stockholders of record of our Class A common stock. The actual number of holders of our Class A common stock is greater than the number of record holders and includes stockholders who are beneficial owners, but whose shares are held in street name by brokers or other nominees. The number of holders of record presented here also does not include stockholders whose shares may be held in trust by other entities.

On March 1, 2021, all shares of our then-outstanding Class B common stock were automatically converted into the same number of shares of Class A common stock pursuant to the terms of our amended and restated certificate of incorporation. See Note 16, Subsequent Events, in the notes to our consolidated financial statements included elsewhere in this Annual Form on Form 10-K for further details.

# **Dividend Policy**

We have never declared or paid cash dividends on our capital stock. We currently intend to retain all available funds and future earnings, if any, to fund the development and expansion of our business, and we do not anticipate paying any cash dividends in the foreseeable future. Any future determination regarding the declaration and payment of dividends, if any, will be at the discretion of our board of directors and will depend on then-existing conditions, including our financial condition, operating results, contractual restrictions, capital requirements, business prospects, and other factors our board of directors may deem relevant.

# **Recent Sales of Unregistered Equity Securities**

The following sets forth information regarding all unregistered securities sold since January 31, 2020:

- In February 2020, we issued and sold an aggregate of 8,480,857 shares of Series G-1 convertible preferred stock and 3,868,970 shares of Series G-2 convertible preferred stock to 55 accredited investors at \$38.77 per share for an aggregate consideration of approximately \$478.8 million.
- From February 1, 2020 to September 16, 2020 (the date of the filing of our registration statement on Form S-8, File No. 333-248830), we granted stock options to purchase an aggregate of 876,961 shares of our Class B common stock to our employees at exercise prices ranging from \$25.32 to \$80.00 per share under our 2012 Equity Incentive Plan.
- From February 1, 2020 to September 16, 2020 (the date of the filing of our registration statement on Form S-8, File No. 333-248830), we issued an aggregate of 8,924,816 shares of our Class B common stock upon the exercise of options under our 2012 Equity Incentive Plan at exercise prices ranging from \$0.07 to \$13.48 per share, for an aggregate purchase price of \$30.5 million.
- From February 1, 2020 to September 16, 2020 (the date of the filing of our registration statement on Form S-8, File No. 333-248830), we granted an aggregate of 7,724,604 restricted stock units to our employees to be settled in shares of our Class B common stock under our 2012 Equity Incentive Plan.
- On September 17, 2020, we issued 32,241 shares of our Class B common stock upon the net exercise of an outstanding warrant to purchase 32,336 shares of our Class B common stock at an exercise price of \$0.74 per share.
- On September 18, 2020, each of Salesforce Ventures LLC and Berkshire Hathaway Inc. purchased from us 2,083,333 shares of our Class A common stock at a price per share equal to the IPO price in two concurrent private placements. We received aggregate proceeds of \$500.0 million and did not pay underwriting discounts with respect to the shares of Class A common stock that were sold in these private placements.

The offers, sales, and issuances of the securities described above were deemed to be exempt from registration under the Securities Act in reliance on Section 4(a)(2) of the Securities Act or Regulation D promulgated thereunder or Rule 701 promulgated under the Securities Act as transactions by an issuer not involving a public offering or under benefit plans and contracts relating to compensation as provided under Rule 701. The recipients of the securities in each of these transactions represented their intentions to acquire the securities for investment only and not with a view to or for sale in connection with any distribution thereof. All recipients had adequate access through their relationships with us, or otherwise to information about us. The issuances of these securities were made without any general solicitation or advertising.

#### Use of Proceeds

On September 18, 2020, we closed our IPO of 32,200,000 shares of our Class A common stock at an offering price of \$120.00 per share, including 4,200,000 shares pursuant to the exercise of the underwriters' option to purchase additional shares of our Class A common stock, resulting in gross proceeds to us of \$3.7 billion, net of the underwriting discounts. All of the shares issued and sold in our IPO were registered under the Securities Act pursuant to a registration statement on Form S-1 (File No. 333-248280), which was declared effective by the SEC on September 15, 2020. We incurred offering expenses of approximately \$0.3 million.

Immediately subsequent to the closing of our IPO, each of Salesforce Ventures LLC and Berkshire Hathaway Inc. purchased from us approximately 2,083,333 shares of our Class A common stock at a price per share equal to the IPO price of \$120.00 per share in two concurrent private placements. We received aggregate proceeds of \$500.0 million and did not pay underwriting discounts with respect to the shares of Class A common stock that were sold in these private placements.

There has been no material change in the planned use of proceeds from our IPO as described in our Final Prospectus for our IPO dated as of September 15, 2020 and filed with the SEC pursuant to Rule 424(b)(4) on September 16, 2020.

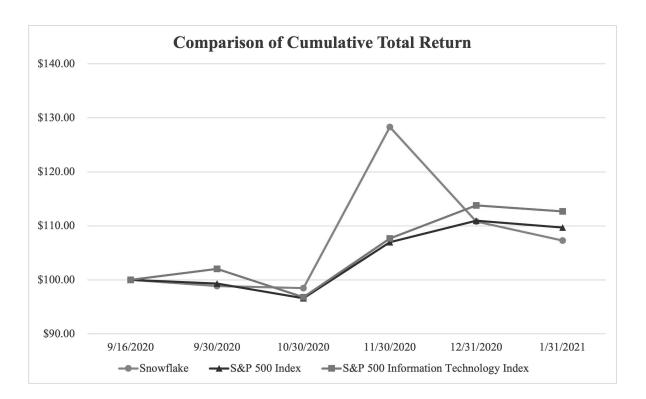
# **Issuer Purchases of Equity Securities**

None.

#### **Stock Performance Graph**

This performance graph shall not be deemed "soliciting material" or to be "filed" with the SEC, for purposes of Section 18 of the Exchange Act, or otherwise subject to the liabilities under that Section, and shall not be deemed to be incorporated by reference into any of our filings under the Securities Act.

The graph below shows the cumulative total return to our stockholders between September 16, 2020 (the date that our Class A common stock commenced trading on the New York Stock Exchange) through January 31, 2021 in comparison to the S&P 500 Index and the S&P 500 Information Technology Index. The graph assumes (i) that \$100 was invested in each of our Class A common stock, the S&P 500 Index, and the S&P 500 Information Technology Index at their respective closing prices on September 16, 2020 and (ii) reinvestment of gross dividends. The stock price performance shown in the graph represents past performance and should not be considered an indication of future stock price performance.



#### ITEM 6. SELECTED FINANCIAL DATA

The following selected consolidated statements of operations data for the fiscal years ended January 31, 2021, 2020, and 2019 and the selected consolidated balance sheet data as of January 31, 2021 and 2020 have been derived from our audited consolidated financial statements included elsewhere in this Annual Report on Form 10-K. The selected consolidated balance sheet data as of January 31, 2019 is derived from our audited consolidated financial statements which are not included in this Annual Report on Form 10-K. Our historical results are not necessarily indicative of the results that may be expected for any other period in the future. You should read this information in conjunction with the section titled "Management's Discussion and Analysis of Financial Condition and Results of Operations" and our consolidated financial statements, the accompanying notes, and other financial information included elsewhere in this Annual Report on Form 10-K.

	Fiscal Year Ended January 31,							
		2021	2020			2019		
	(in thousands, except share and per sha					share data)		
<b>Consolidated Statements of Operations Data:</b>								
Revenue	\$	592,049	\$	264,748	\$	96,666		
Cost of revenue <sup>(1)</sup>		242,588		116,557		51,753		
Gross profit		349,461		148,191		44,913		
Operating expenses <sup>(1)</sup> :								
Sales and marketing		479,317		293,577		125,642		
Research and development		237,946		105,160		68,681		
General and administrative		176,135		107,542		36,055		
Total operating expenses		893,398		506,279		230,378		
Operating loss		(543,937)		(358,088)		(185,465)		
Interest income		7,507		11,551		8,759		
Other expense, net		(610)		(1,005)		(502)		
Loss before income taxes		(537,040)		(347,542)		(177,208)		
Provision for income taxes		2,062		993		820		
Net loss	\$	(539,102)	\$	(348,535)	\$	(178,028)		
Net loss per share attributable to Class A and Class B common stockholders – basic and diluted <sup>(2)</sup>	\$	(3.81)	\$	(7.77)	\$	(4.67)		
Weighted-average shares used in computing net loss per share attributable to Class A and Class B common stockholders – basic and diluted <sup>(2)</sup>		141,613,196		44,847,442		38,162,228		

<sup>(1)</sup> Includes stock-based compensation expense as follows:

	Fiscal Year Ended January 31,						
	2021		2020			2019	
			(1	in thousands)			
Cost of revenue	\$	33,642	\$	3,650	\$	1,895	
Sales and marketing		97,879		20,757		15,647	
Research and development.		99,223		15,743		28,284	
General and administrative		70,697		38,249		6,912	
Total stock-based compensation expense	\$	301,441	\$	78,399	\$	52,738	

During the fiscal year ended January 31, 2021, we began recognizing, using an accelerated attribution method, stock-based compensation expense associated with our RSUs granted prior to our IPO as the performance-based vesting condition applicable to such RSUs was satisfied upon the effectiveness of our IPO in September 2020. We recognized stock-based compensation expense of \$178.7 million associated with such RSUs for the fiscal year ended January 31, 2021.

Stock-based compensation expense for the fiscal year ended January 31, 2019 included \$30.3 million of compensation expense related to the amount paid in excess of the estimated fair value of common stock at the date of transaction in connection with two issuer tender offers.

See Note 11 to our consolidated financial statements included elsewhere in this Annual Report on Form 10-K for further details.

(2) See Note 2 and Note 13 to our consolidated financial statements included elsewhere in this Annual Report on Form 10-K for an explanation of the calculations of our net loss per share attributable to Class A and Class B common stockholders, basic and diluted, and the weighted-average shares used to compute these amounts.

			A	s of January 31,	
	2021(1)		2020		2019
				(in thousands)	
<b>Consolidated Balance Sheet Data:</b>					
Cash, cash equivalents, and short-term and long-term investments.	\$	5,073,339	\$	457,582	\$ 608,798
Total assets		5,921,739		1,012,720	764,288
Working capital <sup>(2)</sup>		3,511,388		248,739	554,047
Redeemable convertible preferred stock		_		936,474	910,853
Additional paid-in capital		6,175,425		155,340	39,296
Accumulated deficit		(1,239,421)		(700,319)	(351,784)
Total stockholders' equity (deficit)		4,936,471		(544,757)	(312,467)

<sup>(1)</sup> In September 2020, we completed our IPO, in which we issued and sold 32,200,000 shares of our Class A common stock, including 4,200,000 shares issued upon the exercise of the underwriters' option to purchase additional shares, at \$120.00 per share, resulting in net proceeds of \$3.7 billion, after deducting underwriting discounts. In connection with the closing of the IPO, (i) all shares of outstanding convertible preferred stock were automatically converted into an equivalent number of shares of Class B common stock and (ii) Salesforce Ventures LLC and Berkshire Hathaway Inc. each purchased 2,083,333 shares of our Class A common stock at \$120.00 per share in concurrent private placements that closed immediately subsequent to the closing of the IPO, resulting in additional proceeds of \$500.0 million. We did not pay underwriting discounts with respect to the shares of Class A common stock that were sold in these private placements. For additional information, see Note 1 to our consolidated financial statements included elsewhere in this Annual Report on Form 10-K.

<sup>(2)</sup> Working capital is defined as current assets less current liabilities.

# ITEM 7. MANAGEMENT'S DISCUSSION AND ANALYSIS OF FINANCIAL CONDITION AND RESULTS OF OPERATIONS

The following discussion and analysis of our financial condition and results of operations should be read in conjunction with our consolidated financial statements and related notes appearing elsewhere in this Annual Report on Form 10-K. This discussion, particularly information with respect to our future results of operations or financial condition, business strategy and plans, and objectives of management for future operations, includes forward-looking statements that involve risks and uncertainties as described under the heading "Special Note About Forward-Looking Statements" in this Annual Report on Form 10-K. You should review the disclosure under the heading "Risk Factors" in this Annual Report on Form 10-K for a discussion of important factors that could cause our actual results to differ materially from those anticipated in these forward-looking statements.

Unless the context otherwise requires, all references in this report to "Snowflake," the "Company", "we," "our," "us," or similar terms refer to Snowflake Inc. and its subsidiaries.

A discussion regarding our financial condition and results of operations for the fiscal year ended January 31, 2021 compared to the fiscal year ended January 31, 2020 is presented below. A discussion regarding our financial condition and results of operations for the fiscal year ended January 31, 2020 compared to the fiscal year ended January 31, 2019 can be found in "Management's Discussion and Analysis of Financial Condition and Results of Operations" in our Final Prospectus dated September 15, 2020 and filed with the SEC pursuant to Rule 424(b)(4) on September 16, 2020.

#### Overview

We believe in a data connected world where organizations have seamless access to explore, share, and unlock the value of data. To realize this vision, we deliver the Data Cloud, an ecosystem where Snowflake customers, partners, data providers, and data consumers can break down data silos and derive value from rapidly growing data sets in secure, governed, and compliant ways.

Our platform is the innovative technology that powers the Data Cloud, enabling customers to consolidate data into a single source of truth to drive meaningful business insights, build data-driven applications, and share data. We provide our platform through a customer-centric, consumption-based business model, only charging customers for the resources they use.

Our cloud-native architecture consists of three independently scalable layers across storage, compute, and cloud services. The storage layer ingests massive amounts and varieties of structured and semi-structured data to create a unified data record. The compute layer provides dedicated resources to enable users to simultaneously access common data sets for many use cases without latency. The cloud services layer intelligently optimizes each use case's performance requirements with no administration. This architecture is built on three major public clouds across 23 regional deployments around the world. These deployments are interconnected to deliver the Data Cloud, enabling a consistent, global user experience.

We generate the substantial majority of our revenue from fees charged to our customers based on the storage, compute, and data transfer resources consumed on our platform as a single, integrated offering. For storage resources, consumption fees are based on the average terabytes per month of all of the customer's data stored in our platform. For compute resources, consumption fees are based on the type of compute resource used and the duration of use or, for some features, the volume of data processed. For data transfer resources, consumption fees are based on terabytes of data transferred, the public cloud provider used, and the region to and from which the transfer is executed.

Our customers typically enter into capacity arrangements with a term of one to four years, or consume our platform under on-demand arrangements in which we charge for use of our platform monthly in arrears. Consumption for most customers accelerates from the beginning of their usage to the end of their contract terms and often exceeds their initial capacity commitment amounts. When this occurs, our customers have the option to amend their existing agreement with us to purchase additional capacity or request early renewals. When a customer's consumption during the contract term does not exceed its capacity commitment amount, it may have the option to roll over any unused capacity to future periods, generally on the purchase of additional capacity. For these reasons, we believe our deferred revenue is not a meaningful indicator of future revenue that will be recognized in any given time period.

Our go-to-market strategy is focused on acquiring new customers and driving continued use of our platform for existing customers. We primarily focus our selling efforts on large organizations and primarily sell our platform through a direct sales force, which targets technical and business leaders who are adopting a cloud strategy and leveraging data to improve their business performance. Our sales organization is comprised of sales development, inside sales, and field sales personnel and is segmented by the size, region, and recently, industry of prospective customers. Once our platform has been adopted, we focus on increasing the migration of additional customer workloads to our platform to drive increased consumption, as evidenced by our net revenue retention rate, which exceeded 165% as of January 31, 2021 and 2020.

Our platform is used globally by organizations of all sizes across a broad range of industries. As of January 31, 2021, we had 4,139 total customers, increasing from 2,392 customers as of January 31, 2020. Our platform has been adopted by many of the world's largest organizations that view Snowflake as a key strategic partner in their cloud and data transformation initiatives. As of January 31, 2021, our customers included 186 of the Fortune 500, based on the 2020 Fortune 500 list, and those customers contributed approximately 27% of our revenue for the fiscal year ended January 31, 2021. Our Fortune 500 customer count is subject to adjustments for annual updates to the Fortune 500 list by Fortune, as well as acquisitions, consolidations, spin-offs, and other market activity with respect to such customers.

# Initial Public Offering and Private Placements

In September 2020, we completed our initial public offering (IPO) in which we issued and sold 32,200,000 shares of our Class A common stock at \$120.00 per share, including 4,200,000 shares issued upon the exercise of the underwriters' option to purchase additional shares. We received net proceeds of \$3.7 billion after deducting underwriting discounts. In connection with the IPO:

- all 182,271,099 shares of our outstanding redeemable convertible preferred stock automatically converted into an equivalent number of shares of Class B common stock on a one-to-one basis; and
- Salesforce Ventures LLC and Berkshire Hathaway Inc. each purchased 2,083,333 shares of our Class A common stock at \$120.00 per share in concurrent private placements that closed immediately subsequent to the closing of the IPO. We received aggregate proceeds of \$500.0 million in these concurrent private placements and did not pay underwriting discounts with respect to the shares of Class A common stock that were sold in these private placements.

On March 1, 2021, all shares of our then-outstanding Class B common stock were automatically converted into the same number of shares of Class A common stock pursuant to the terms of our amended and restated certificate of incorporation. See Note 16, Subsequent Events, in the notes to our consolidated financial statements included elsewhere in this Annual Form on Form 10-K for further details.

#### **Key Factors Affecting Our Performance**

# Adoption of our Platform and Expansion of the Data Cloud

Our future success depends in large part on the market adoption of our platform. While we see growing demand for our platform, particularly from large enterprises, many of these organizations have invested substantial technical, financial, and personnel resources in their legacy database products or big data offerings, despite their inherent limitations. While this makes it difficult to predict customer adoption rates and future demand, we believe that the benefits of our platform put us in a strong position to capture the significant market opportunity ahead.

Our platform powers the Data Cloud, an ecosystem of data providers, data consumers, and data application developers that enables our customers to securely share, connect, collaborate, monetize, and acquire live data sets. Our future growth will be increasingly dependent on our ability to increase consumption of our platform by building and expanding this ecosystem and the types and quality of data available on the Data Cloud.

# Expanding Within our Existing Customer Base

Our large base of customers represents a significant opportunity for further consumption of our platform. While we have seen a rapid increase in the number of customers that have contributed more than \$1 million in product revenue in the trailing 12 months, we believe that there is a substantial opportunity to continue growing these customers further, as well as continuing to expand the usage of our platform within our other existing customers. We plan to continue investing in our direct sales force to encourage increased consumption and adoption of new use cases among our existing customers.

Once deployed, our customers often expand their use of our platform more broadly within the enterprise and across their ecosystem of customers and partners as they migrate more data to the public cloud, identify new use cases, and realize the benefits of our platform and the Data Cloud. However, because we generally recognize product revenue on consumption and not ratably over the term of the contract, we do not have visibility into the timing of revenue recognition from any particular customer. In any given period, there is a risk that customer consumption of our platform will be slower than we expect, which may cause fluctuations in our revenue and results of operations. New software releases or hardware improvements may make our platform more efficient, enabling customers to consume fewer compute, storage, and data transfer resources to accomplish the same workloads. Our ability to increase usage of our platform by, and sell additional contracted capacity to, existing customers, and, in particular, large enterprise customers, will depend on a number of factors, including our customers' satisfaction with our platform, competition, pricing, overall changes in our customers' spending levels, the effectiveness of our efforts to help our customers realize the benefits of our platform, and the extent to which customers migrate new workloads to our platform over time.

# **Acquiring New Customers**

We believe there is a substantial opportunity to further grow our customer base by continuing to make significant investments in sales and marketing and brand awareness. Our ability to attract new customers will depend on a number of factors, including our success in recruiting and scaling our sales and marketing organization, competitive dynamics in our target markets, and our ability to build and maintain partner relationships, including with global system integrators, resellers, and technology partners. We intend to expand our direct sales force, with a focus on increasing sales to large organizations. While our platform is built for organizations of all sizes and industries, we have only recently focused our selling efforts on large enterprise customers. We may not achieve anticipated revenue growth from expanding our sales force to focus on large enterprises if we are unable to hire, develop, integrate, and retain talented and effective sales personnel; if our new and existing sales personnel are unable to achieve desired productivity levels in a reasonable period of time; or if our sales and marketing programs are not effective.

# Investing in Growth and Scaling our Business

We are focused on our long-term revenue potential. We believe that our market opportunity is large, and we will continue to invest significantly in scaling across all organizational functions in order to grow our operations both domestically and internationally. We have a history of introducing successful new features and capabilities on our platform, and we intend to continue to invest heavily to grow our business to take advantage of our expansive market opportunity rather than optimize for profitability or cash flow in the near future.

#### **Key Business Metrics**

We monitor the key business metrics set forth below to help us evaluate our business and growth trends, establish budgets, measure the effectiveness of our sales and marketing efforts, and assess operational efficiencies. The calculation of the key business metrics discussed below may differ from other similarly titled metrics used by other companies, securities analysts, or investors.

#### Product Revenue

Product revenue is a key metric for us because we recognize revenue based on platform consumption, which is inherently variable at our customers' discretion, and not based on the amount and duration of contract terms. Product revenue includes compute, storage, and data transfer resources, which are consumed by customers on our platform as a single, integrated offering. Customers have the flexibility to consume more than their contracted capacity during the contract term and may have the ability to roll over unused capacity to future periods, generally on the purchase of additional capacity at renewal. Our consumption-based business model distinguishes us from subscription-based software companies that generally recognize revenue ratably over the contract term and may not permit rollover. Because customers have flexibility in the timing of their consumption, which can exceed their contracted capacity or extend beyond the original contract term in many cases, the amount of product revenue recognized in a given period is an important indicator of customer satisfaction and the value derived from our platform. While customer use of our platform in any period is not necessarily indicative of future use, we estimate future revenue using predictive models based on customers' historical usage to plan and determine financial forecasts. Product revenue excludes our professional services and other revenue, which has been less than 10% of revenue for each of the periods presented.

## Remaining Performance Obligations

Remaining performance obligations (RPO) represent the amount of contracted future revenue that has not yet been recognized, including both deferred revenue and non-cancelable contracted amounts that will be invoiced and recognized as revenue in future periods. RPO excludes performance obligations from on-demand arrangements and certain time and materials contracts that are billed in arrears. RPO is not necessarily indicative of future product revenue growth because it does not account for the timing of customers' consumption or their consumption of more than their contracted capacity. Moreover, RPO is influenced by a number of factors, including the timing of renewals, the timing of purchases of additional capacity, average contract terms, seasonality, and the extent to which customers are permitted to roll over unused capacity to future periods, generally upon the purchase of additional capacity at renewal. Due to these factors, it is important to review RPO in conjunction with product revenue and other financial metrics disclosed elsewhere herein.

#### **Total Customers**

We count the total number of customers at the end of each period. For purposes of determining our customer count, we treat each customer account, including accounts for end-customers under a reseller arrangement, that has at least one corresponding capacity contract as a unique customer, and a single organization with multiple divisions, segments, or subsidiaries may be counted as multiple customers. For purposes of determining our customer count, we do not include customers that consume our platform only under on-demand arrangements. Our customer count is subject to adjustments for acquisitions, consolidations, spin-offs, and other market activity. We believe that the number of customers is an important indicator of the growth of our business and future revenue trends.

#### Net Revenue Retention Rate

We believe the growth in use of our platform by our existing customers is an important measure of the health of our business and our future growth prospects. We monitor our dollar-based net revenue retention rate to measure this growth. To calculate this metric, we first specify a measurement period consisting of the trailing two years from our current period end. Next, we define as our measurement cohort the population of customers under capacity contracts that used our platform at any point in the first month of the first year of the measurement period. We then calculate our net revenue retention rate as the quotient obtained by dividing our product revenue from this cohort in the second year of the measurement period by our product revenue from this cohort in the first year of the measurement period. Any customer in the cohort that did not use our platform in the second year remains in the calculation and contributes zero product revenue in the second year. Our net revenue retention rate is subject to adjustments for acquisitions, consolidations, spin-offs, and other market activity. Since we will continue to attribute the historical product revenue to the consolidated contract, consolidation of capacity contracts within a customer's organization typically will not impact our net revenue retention rate unless one of those customers was not a customer at any point in the first month of the first year of the measurement period. We expect our net revenue retention rate to decrease over time as customers that have consumed our platform for an extended period of time become a larger portion of both our overall customer base and our product revenue that we use to calculate net revenue retention rate, and as their consumption growth primarily relates to existing use cases rather than new use cases.

# Customers with Trailing 12-Month Product Revenue Greater than \$1 Million

Large customer relationships lead to scale and operating leverage in our business model. Compared with smaller customers, large customers present a greater opportunity for us to sell additional capacity because they have larger budgets, a wider range of potential use cases, and greater potential for migrating new workloads to our platform over time. As a measure of our ability to scale with our customers and attract large enterprises to our platform, we count the number of customers under capacity arrangements that contributed more than \$1 million in product revenue in the trailing 12 months. Our customer count is subject to adjustments for acquisitions, consolidations, spin-offs, and other market activity.

	Fiscal Year Ended January 31,					
		2021		2020		2019
Product revenue (in millions)	\$	553.8	\$	252.2	\$	95.7

	<b>January 31, 2021</b>	<b>January 31, 2020</b>	<b>January 31, 2019</b>
Remaining performance obligations (in millions) <sup>(1)</sup>	\$ 1,332.8	\$ 426.3	\$ 128.0
Total customers	4,139	2,392	948
Net revenue retention rate	168%	169%	180%
Customers with trailing 12-month product revenue greater than \$1 million.	77	41	14

<sup>(1)</sup> As of January 31, 2021, our RPO was approximately \$1.3 billion, of which we expect approximately 55% to be recognized as revenue in the twelve months ending January 31, 2022 based on historical customer consumption patterns and revenue results. The weighted-average remaining life of our contracts was 1.9 years as of January 31, 2021. However, the amount and timing of revenue recognition are generally driven by customers' consumption, which is inherently variable at our customers' discretion and can extend beyond the original contract term in cases where customers are permitted to roll over unused capacity to future periods, generally upon the purchase of additional capacity at renewal. In addition, our historical customer consumption patterns and revenue results are not necessarily indicative of future results

#### **Impact of COVID-19**

The COVID-19 pandemic has caused general business disruption worldwide beginning in January 2020. The full extent to which the COVID-19 pandemic, including any new strains or mutations, will directly or indirectly impact our business, results of operations, cash flows, and financial condition will depend on future developments that are highly uncertain and cannot be accurately predicted. Although our results of operations, cash flows, and financial condition were not adversely impacted in the fiscal year ended January 31, 2021, we have experienced, and may continue to experience, an adverse impact on certain parts of our business as a result of governmental restrictions and other measures to mitigate the spread of COVID-19, including a lengthening of the sales cycle for some prospective customers and delays in the delivery of professional services and trainings to our customers. We have also experienced, and may continue to experience, a modest positive impact on other aspects of our business, including an increase in consumption of our platform by existing customers. Moreover, during the fiscal year ended January 31, 2021, we saw slower growth in certain operating expenses due to reduced business travel, deferred hiring for some positions, and the virtualization or cancellation of customer, partner, and employee events. While a reduction in operating expenses had a positive impact on our results of operations for the fiscal year ended January 31, 2021, we do not yet have visibility into the full impact this will have on our business. We cannot predict how long we will continue to experience these impacts as shelter-in-place orders and other related measures are expected to change over time, and the availability, efficacy, and acceptance of vaccines or other preventative measures is unclear. However, if our customers or partners experience downturns or uncertainty in their own business operations or revenue resulting from the spread or resurgence of COVID-19, they may decrease or delay their spending, request pricing discounts, or seek renegotiations of their contracts, any of which may result in decreased revenue and cash receipts for us in future periods. In addition, we may experience customer losses, including due to bankruptcy or our customers ceasing operations, which may result in an inability to collect accounts receivable from these customers.

In addition, in response to the spread of COVID-19, we have required virtually all of our employees to work remotely to minimize the risk of the virus to our employees and the communities in which we operate, and we may take further actions as may be required by government authorities or that we determine are in the best interests of our employees, customers, and business partners. Although we expect most of our employees to return to physical offices in the future, the nature and extent of that return is uncertain. Given the uncertainty regarding the length, severity, and ability to combat the COVID-19 pandemic, we cannot reasonably estimate the impact on our future results of operations, cash flows, or financial condition. For additional details, see the section titled "Risk Factors."

#### **Components of Results of Operations**

#### Revenue

We deliver our platform over the internet as a service. Customers choose to consume our platform under either capacity arrangements, in which they commit to a certain amount of consumption at specified prices, or under ondemand arrangements, in which we charge for use of our platform monthly in arrears. Under capacity arrangements, from which a majority of our revenue is derived, we typically bill our customers annually in advance of their consumption. However, in future periods, we expect to see an increase in capacity contracts providing for quarterly upfront billings and monthly in arrears billings as our customers increasingly want to align consumption and timing of payments. Revenue from on-demand arrangements typically relates to initial consumption as part of customer onboarding and, to a lesser extent, overage consumption beyond a customer's contracted usage amount or following the expiration of a customer's contract. Revenue from on-demand arrangements represented 4%, 4%, and 5% of our revenue for the fiscal years ended January 31, 2021, 2020 and 2019, respectively.

We recognize revenue as customers consume compute, storage, and data transfer resources under either of these arrangements. In limited instances, customers pay an annual deployment fee to gain access to a dedicated instance of a virtual private deployment. We recognize the deployment fee ratably over the contract term. Such deployment revenue represented approximately 1% of our revenue for all periods presented.

Our customer contracts for capacity typically have a term of one to four years. The weighted-average term of capacity contracts entered into during the fiscal year ended January 31, 2021 is 2.1 years. To the extent our customers enter into such contracts and either consume our platform in excess of their capacity commitments or continue to use our platform after expiration of the contract term, they are charged for their incremental consumption. In many cases, our customer contracts permit customers to roll over any unused capacity to a subsequent order, generally on the purchase of additional capacity. For those customers who do not have a capacity arrangement, our on-demand arrangements generally have a monthly stated contract term and can be terminated at any time by either the customer or us.

We generate the substantial majority of our revenue from fees charged to our customers based on the storage, compute, and data transfer resources consumed on our platform as a single, integrated offering. We do not make any one of these resources available for consumption without the others. Instead, each of compute, storage, and data transfer work together to drive consumption on our platform. For storage resources, consumption for a given customer is based on the average terabytes per month of all of such customer's data stored in our platform. For compute resources, consumption is based on the type of compute resource used and the duration of use or, for some features, the volume of data processed. For data transfer resources, consumption is based on terabytes of data transferred, the public cloud provider used, and the region to and from which the transfer is executed.

Because customers have flexibility in their consumption, and we generally recognize revenue on consumption and not ratably over the term of the contract, we do not have the visibility into the timing of revenue recognition from any particular customer contract that typical subscription-based software companies may have. As our customer base grows, we expect our ability to forecast customer consumption in the aggregate will improve. However, in any given period, there is a risk that customers will consume our platform more slowly than we expect, which may cause fluctuations in our revenue and results of operations.

Our revenue also includes professional services and other revenue, which consists of consulting, on-site technical solution services, and training related to our platform. Our professional services revenue is recognized over time based on input measures, including time and materials costs incurred relative to total costs, with consideration given to output measures, such as contract deliverables, when applicable. Other revenue consists of fees from customer training delivered on-site or through publicly available classes.

# Allocation of Overhead Costs

Overhead costs that are not substantially dedicated for use by a specific functional group are allocated based on headcount. Such costs include costs associated with office facilities, depreciation of property and equipment, and information technology (IT) related personnel and other expenses, such as software and subscription services.

# Cost of Revenue

Cost of revenue consists of cost of product revenue and cost of professional services and other revenue. Cost of revenue also includes allocated overhead costs.

Cost of product revenue. Cost of product revenue consists primarily of (i) third-party cloud infrastructure expenses incurred in connection with our customers' use of our platform and the deployment and maintenance of our platform on public clouds, including different regional deployments, and (ii) personnel-related costs associated with customer support and maintaining service availability and security of our platform, including salaries, benefits, bonuses, and stock-based compensation. We periodically receive credits from third-party cloud providers that are recorded as a reduction to the third-party cloud infrastructure expenses. Cost of product revenue also includes amortization of internal-use software development costs, amortization of acquired developed technology intangible assets, and expenses associated with software and subscription services dedicated for use by our customer support team and our engineering team responsible for maintaining our platform.

Cost of professional services and other revenue. Cost of professional services and other revenue consists primarily of personnel-related costs associated with our professional services and training departments, including salaries, benefits, bonuses, and stock-based compensation, and costs of contracted third-party partners and software tools.

We intend to continue to invest additional resources in our platform infrastructure and our customer support and professional services organizations to support the growth of our business. Some of these investments, including certain support costs and costs of expanding our business internationally, are incurred in advance of generating revenue, and either the failure to generate anticipated revenue or fluctuations in the timing of revenue could affect our gross margin from period to period.

# **Operating Expenses**

Our operating expenses consist of sales and marketing, research and development, and general and administrative expenses. Personnel costs are the most significant component of operating expenses and consist of salaries, benefits, bonuses, stock-based compensation, and sales commissions. Operating expenses also include allocated overhead costs.

## Sales and Marketing

Sales and marketing expenses consist primarily of personnel-related expenses associated with our sales and marketing staff, including salaries, benefits, bonuses, and stock-based compensation. Sales and marketing expenses also include draws and sales commissions paid to our sales force and referral fees paid to independent third parties, including amortization of deferred commissions. Prior to the fiscal year ended January 31, 2021, we primarily amortized sales commissions over a period of benefit that we determined to be five years as they were earned on new customer or expansion of existing customer contracts. As a result of modifications to our sales compensation plan during the fiscal year ended January 31, 2021, we now expense a portion of these sales commissions in the period earned, as they are earned based on the rate of our customers' consumption of our platform, which we expect will accelerate our sales and marketing expenses in the near term. The remaining portion of the sales commissions is earned upon origination of the new customer or customer expansion contract and is deferred and amortized over the period of benefit, which we determined to be five years. Sales and marketing expenses also include advertising costs and other expenses associated with our marketing and business development programs, including Summit, our annual user conference, offset by proceeds from such conferences and programs. In addition, sales and marketing expenses are comprised of travel-related expenses, software and subscription services dedicated for use by our sales and marketing organizations, and outside services contracted for sales and marketing purposes. We expect that our sales and marketing expenses will increase in absolute dollars and continue to be our largest operating expense for the foreseeable future as we grow our business. However, we expect that our sales and marketing expenses will decrease as a percentage of our revenue over time.

# Research and Development

Research and development expenses consist primarily of personnel-related expenses associated with our research and development staff, including salaries, benefits, bonuses, and stock-based compensation. Research and development expenses also include contractor or professional services fees, third-party cloud infrastructure expenses incurred in developing our platform, and computer equipment, software, and subscription services dedicated for use by our research and development organization. We expect that our research and development expenses will increase in absolute dollars as our business grows, particularly as we incur additional costs related to continued investments in our platform. However, we expect that our research and development expenses will decrease as a percentage of our revenue over time. In addition, research and development expenses that qualify as internal-use software development costs are capitalized, the amount of which may fluctuate significantly from period to period.

#### General and Administrative

General and administrative expenses consist primarily of personnel-related expenses for our finance, legal, human resources, facilities, and administrative personnel, including salaries, benefits, bonuses, and stock-based compensation. General and administrative expenses also include external legal, accounting, and other professional services fees, software and subscription services dedicated for use by our general and administrative functions, insurance and other corporate expenses.

As a result of the closing of our IPO, we have incurred and expect to continue to incur additional expenses as a result of operating as a public company, including costs to comply with the rules and regulations applicable to companies listed on a national securities exchange, costs related to compliance and reporting obligations, and increased expenses for insurance, investor relations, and professional services. We expect that our general and administrative expenses will increase in absolute dollars as our business grows but will decrease as a percentage of our revenue over time.

#### Interest Income

Interest income consists primarily of interest income earned on our cash equivalents and short-term and long-term investments, net of associated fees.

#### Other Income (Expense), Net

Other income (expense), net consists primarily of the effect of exchange rates on our foreign currency-denominated asset and liability balances.

# Provision for (Benefit from) Income Taxes

Provision for (benefit from) income taxes consists primarily of income taxes in certain foreign and U.S. state jurisdictions in which we conduct business. We maintain a full valuation allowance against our U.S. and U.K. deferred tax assets because we have concluded that it is more likely than not that the deferred tax assets will not be realized.

# **Results of Operations**

The following table sets forth our consolidated statements of operations data for the periods indicated (in thousands):

	Fiscal Year Ended January 31,						
	2021		2020			2019	
Revenue	\$	592,049	\$	264,748	\$	96,666	
Cost of revenue <sup>(1)</sup>		242,588		116,557		51,753	
Gross profit		349,461		148,191		44,913	
Operating expenses <sup>(1)</sup> :						_	
Sales and marketing		479,317		293,577		125,642	
Research and development		237,946		105,160		68,681	
General and administrative		176,135		107,542		36,055	
Total operating expenses		893,398		506,279		230,378	
Operating loss		(543,937)		(358,088)		(185,465)	
Interest income		7,507		11,551		8,759	
Other expense, net		(610)		(1,005)		(502)	
Loss before income taxes		(537,040)		(347,542)		(177,208)	
Provision for income taxes		2,062		993		820	
Net loss.	\$	(539,102)	\$	(348,535)	\$	(178,028)	

<sup>(1)</sup> Includes stock-based compensation expense as follows (in thousands):

	Fiscal Year Ended January 31,								
		2021		2020		2019			
Cost of revenue	\$	33,642	\$	3,650	\$	1,895			
Sales and marketing		97,879		20,757		15,647			
Research and development		99,223		15,743		28,284			
General and administrative		70,697		38,249		6,912			
Total stock-based compensation expense	\$	301,441	\$	78,399	\$	52,738			

During the fiscal year ended January 31, 2021, we began recognizing, using an accelerated attribution method, stock-based compensation expense associated with our RSUs granted prior to our IPO as the performance-based vesting condition applicable to such RSUs was satisfied upon the effectiveness of our IPO in September 2020. We recognized stock-based compensation expense of \$178.7 million associated with such RSUs for the fiscal year ended January 31, 2021. Stock-based compensation expense for the fiscal year ended January 31, 2019 included \$30.3 million of compensation expense related to the amount paid in excess of the estimated fair value of common stock at the date of transaction in connection with two issuer tender offers.

See Note 11 to our consolidated financial statements included elsewhere in this Annual Report on Form 10-K for further details.

The following table sets forth our consolidated statements of operations data expressed as a percentage of revenue for the periods indicated:

_	Fiscal Year Ended January 31,					
	2021	2020	2019			
Revenue	100 %	100 %	100 %			
Cost of revenue	41	44	54			
Gross profit.	59	56	46			
Operating expenses:						
Sales and marketing	81	111	130			
Research and development.	40	40	71			
General and administrative	30	41	37			
Total operating expenses	151	192	238			
Operating loss	(92)	(136)	(192)			
Interest income	1	4	9			
Other expense, net	<u> </u>					
Loss before income taxes	(91)	(132)	(183)			
Provision for income taxes.			1			
Net loss.	(91%)	(132%)	(184%)			

# Comparison of the Fiscal Years Ended January 31, 2021 and 2020

#### Revenue

	Fiscal Year Ended January 31,					
	2021		2020		% Change	
	(dollars in thousands)					
Revenue:						
Product	\$	553,794	\$	252,229	120%	
Professional services and other		38,255		12,519	206%	
Total	\$	592,049	\$	264,748	124%	
Percentage of revenue:						
Product		94%		95%		
Professional services and other		6%		5%		
Total		100%		100%		

Product revenue increased \$301.6 million for the fiscal year ended January 31, 2021 compared to the fiscal year ended January 31, 2020, primarily due to increased consumption of our platform by existing customers, as evidenced by our net revenue retention rate of 168% as of January 31, 2021. The increase in product revenue was also driven by an increase in capacity sales prices of approximately 8% for the fiscal year ended January 31, 2021, compared to the prior fiscal year, primarily as a result of better discipline over discounting. We had 77 customers with product revenue of greater than \$1 million for the trailing 12 months ended January 31, 2021, an increase from 41 customers as of January 31, 2020. Such customers represented approximately 47% of our product revenue for each of the trailing 12 months ended January 31, 2021 and January 31, 2020. Approximately 89% of our revenue for the fiscal year ended January 31, 2021 was derived from existing customers under capacity arrangements, and approximately 7% of our revenue for the fiscal year ended January 31, 2021 was derived from new customers under capacity arrangements. The remainder was driven by on-demand arrangements. As described in the section titled "Impact of COVID-19," we have experienced impacts from the COVID-19 pandemic, including the elongation of sales cycles, that may impact new customer acquisition, the timing of future revenue recognition, and our future growth rates. We continue to carefully monitor the impact of COVID-19 on product revenue, customer acquisitions, and net revenue retention rates.

Professional services and other revenue increased \$25.7 million for the fiscal year ended January 31, 2021 compared to the prior fiscal year as we expanded our professional services organization to help our customers further realize the benefits of our platform.

## Cost of Revenue, Gross Profit (Loss), and Gross Margin

	Fiscal Year Ended January 31,				
	2021			2020	% Change
	(dollars in thousa			sands)	
Cost of revenue:					
Product	\$	193,835	\$	96,622	101%
Professional services and other		48,753		19,935	145%
Total cost of revenue	\$	242,588	\$	116,557	108%
Gross profit (loss):					
Product	\$	359,959	\$	155,607	
Professional services and other		(10,498)		(7,416)	
Total gross profit	\$	349,461	\$	148,191	
Gross margin:					
Product		65%		62%	
Professional services and other		(27%)		(59%)	
Total gross margin		59%		56%	
Headcount (at period end)					
Product		154		81	
Professional services and other		185		84	
Total headcount		339		165	

Cost of product revenue increased \$97.2 million for the fiscal year ended January 31, 2021 compared to the fiscal year ended January 31, 2020. The increase was primarily due to an increase of \$63.0 million in third-party cloud infrastructure expenses and, to a lesser extent, increased headcount, which resulted in an increase of \$28.6 million in personnel-related costs and allocated overhead costs for the fiscal year ended January 31, 2021 compared to the prior fiscal year. The increase in personnel-related costs included an increase of \$15.9 million in stock-based compensation for the fiscal year ended January 31, 2021 compared to the prior fiscal year, primarily due to the recognition of \$11.9 million in stock-based compensation expense using an accelerated attribution method for RSUs granted prior to our IPO, as the performance-based vesting condition applicable to such RSUs was satisfied upon the effectiveness of our IPO in September 2020. Additionally, amortization of internal-use software development costs increased \$2.0 million for the fiscal year ended January 31, 2021 compared to the prior fiscal year.

Cost of professional services and other revenue increased \$28.8 million for the fiscal year ended January 31, 2021 compared to the prior fiscal year, primarily due to increased headcount, resulting in an increase of \$28.1 million in personnel-related costs and allocated overhead costs for the fiscal year ended January 31, 2021 compared to the prior fiscal year. The increase in personnel-related costs included an increase of \$14.1 million in stock-based compensation for the fiscal year ended January 31, 2021 compared to the prior fiscal year, primarily due to the recognition of \$10.3 million in stock-based compensation expense using an accelerated attribution method for RSUs granted prior to our IPO, as the performance-based vesting condition applicable to such RSUs was satisfied upon the effectiveness of our IPO in September 2020.

Our product gross margin was 65% for the fiscal year ended January 31, 2021, compared to 62% for the fiscal year ended January 31, 2020, primarily due to better discipline over discounting, higher volume-based discounts for our purchases of third-party cloud infrastructure, and increased scale across our cloud infrastructure regions. While we expect our product gross margin to increase for the fiscal year ending January 31, 2022 compared to the fiscal year ended January 31, 2021, fluctuations in the mix and timing of customers' consumption, which is inherently variable at our customers' discretion, whether or not a customer contracts with us through our marketplace listings, our discounting practices, including as a result of changes to the competitive environment, and the extent of our investments in our operations, could hinder any improvement in our product gross margin. Given that we have only recently started to scale our professional services organization and our professional services and other revenue represents a small percentage of our revenue, we do not believe year-over-year changes in professional services and other gross margins are currently meaningful.

# Sales and Marketing

_	Fiscal Year En		
_	2021	2020	% Change
	(dollars in		
Sales and marketing \$	479,317	\$ 293,577	63%
Percentage of revenue	81%	111%	
Headcount (at period end)	1,257	989	

Sales and marketing expenses increased \$185.7 million for the fiscal year ended January 31, 2021 compared to the fiscal year ended January 31, 2020. The increase was primarily due to increased headcount, resulting in an increase of \$160.4 million in personnel-related costs (excluding commission expenses) and allocated overhead costs for the fiscal year ended January 31, 2021 compared to the prior fiscal year. The increase in personnel-related costs included an increase of \$77.1 million in stock-based compensation for the fiscal year ended January 31, 2021 compared to the prior fiscal year, primarily due to the recognition of \$56.7 million in stock-based compensation expense using an accelerated attribution method for RSUs granted prior to our IPO, as the performance-based vesting condition applicable to such RSUs was satisfied upon the effectiveness of our IPO in September 2020, and, to a lesser extent, the recognition of \$16.0 million in stock-based compensation expense related to our 2020 Employee Stock Purchase Plan (2020 ESPP), which became effective in connection with our IPO. Expenses associated with sales commissions and draws paid to our sales force and third-party referral fees, including amortization of deferred commissions, increased \$33.8 million for the fiscal year ended January 31, 2021 compared to the prior fiscal year, due to an increase in bookings and modifications to our sales compensation plan during the fiscal year ended January 31, 2021, as discussed in "Components of Results of Operations" above. Other sales and marketing program expenses, which include advertising costs and contractor fees, also increased \$13.2 million for the fiscal year ended January 31, 2021 compared to the prior fiscal year.

The overall increase in sales and marketing expenses was partially offset by lower than anticipated travel and event expenses as we have implemented certain travel restrictions and replaced in-person events with digital events in response to the COVID-19 pandemic. These changes resulted in a \$12.7 million reduction in travel-related expenses and a \$2.1 million reduction in expenses from our user conferences and programs for the fiscal year ended January 31, 2021 compared to the prior fiscal year. The increase in sales and marketing expenses was further offset by a decrease of \$9.0 million in recruiting expenses for the fiscal year ended January 31, 2021 compared to the prior fiscal year, primarily due to a reduction in third-party recruiting expenses as we continued to increase the utilization of our internal recruiting organization.

#### Research and Development

	Fiscal Year Ended January 31,					
	2021		2020		% Change	
	(dollars in thousands)					
Research and development.	\$	237,946	\$	105,160	126%	
Percentage of revenue		40%		40%		
Headcount (at period end)		478		311		

Research and development expenses increased \$132.8 million for the fiscal year ended January 31, 2021 compared to the fiscal year ended January 31, 2020. The increase was primarily due to increased headcount, resulting in an increase of \$122.7 million in personnel-related costs and allocated overhead costs for the fiscal year ended January 31, 2021 compared to the prior fiscal year. The increase in personnel-related costs included an increase of \$83.5 million in stock-based compensation for the fiscal year ended January 31, 2021 compared to the prior fiscal year, primarily due to the recognition of \$62.9 million in stock-based compensation expense using an accelerated attribution method for RSUs granted prior to our IPO, as the performance-based vesting condition applicable to such RSUs was satisfied upon the effectiveness of our IPO in September 2020, and, to a lesser extent, the recognition of \$5.7 million in stock-based compensation expense related to the 2020 ESPP. The remaining increase in stock-based compensation was attributable to additional RSUs granted to new employees after our IPO with an increased weighted-average grant date fair value.

The increase in research and development expenses for the fiscal year ended January 31, 2021 was also due to an increase of \$9.3 million in third-party cloud infrastructure expenses incurred in developing our platform.

#### General and Administrative

	1	Fiscal Year En	January 31,		
		2021		2020	% Change
		(dollars in			
General and administrative	\$	176,135	\$	107,542	64%
Percentage of revenue		30%		41%	
Headcount (at period end)		421		211	

General and administrative expenses increased \$68.6 million for the fiscal year ended January 31, 2021 compared to the fiscal year ended January 31, 2020. The increase was primarily due to increased headcount, resulting in an increase of \$53.3 million in personnel-related costs and allocated overhead costs for the fiscal year ended January 31, 2021 compared to the prior fiscal year. The increase in personnel-related costs included an increase of \$32.4 million in stock-based compensation for the fiscal year ended January 31, 2021 compared to the prior fiscal year, primarily due to the recognition of \$36.8 million in stock-based compensation expense using an accelerated attribution method for RSUs granted prior to our IPO, as the performance-based vesting condition applicable to such RSUs was satisfied upon the effectiveness of our IPO in September 2020, and, to a lesser extent, the recognition of \$2.8 million in stock-based compensation expense related to the 2020 ESPP. The overall increase in stock-based compensation was partially offset by a decrease of \$11.3 million in expense attributable to the modification of certain awards held by a former executive officer.

The increase in general and administrative expenses, which includes insurance and other corporate expenses, was also due to an increase of \$6.8 million for the fiscal year ended January 31, 2021 compared to the prior fiscal year for additional expenses as a result of becoming a public company. Expenses relating to outside services also increased \$6.7 million for the fiscal year ended January 31, 2021 compared to the prior fiscal year, primarily related to legal, accounting, and other professional services fees. The remaining increase in general and administrative expenses of \$1.7 million was due to expenses associated with software and subscription services used to support our administrative functions.

	Fisc	al Year En			
	2	021	% Change		
		(dollars in	thous	sands)	
Interest income	\$	7,507	\$	11,551	(35%)

Interest income decreased \$4.0 million for the fiscal year ended January 31, 2021 compared to the fiscal year ended January 31, 2020, primarily due to lower yields on investments, partially offset by the effect of higher cash and investment balances.

# **Provision for Income Taxes**

	Fiscal Year	Ended	January 31,						
	2021	2021 2020							
	(dollars	(dollars in thousands)							
Loss before income taxes	\$ (537,040	) \$	(347,542)	55%					
Provision for income taxes	2,06	2	993	108%					
Effective tax rate	(0.4%	)	(0.3%)						

The provision for income taxes increased primarily as a result of the increase in pre-tax income related to international operations and U.S. state taxes in the fiscal year ended January 31, 2021, and the partial release of a valuation allowance as a result of an acquisition in the fiscal year ended January 31, 2020.

We maintain a full valuation allowance on our U.S. and U.K. deferred tax assets, and the significant components of our recorded tax expense are current cash taxes in various jurisdictions. The cash tax expenses are impacted by each jurisdiction's individual tax rates, laws on the timing of recognition of income and deductions, and availability of net operating losses and tax credits. Our effective tax rate might fluctuate significantly and could be adversely affected to the extent earnings are lower than forecasted in countries that have lower statutory rates and higher than forecasted in countries that have higher statutory rates.

## **Quarterly Results of Operations Data and Other Data**

The following tables summarize our selected unaudited quarterly consolidated statements of operations data, the percentage of revenue that each line item represents, and the key business metrics for each of the eight quarters in the period ended January 31, 2021. The information for each of these quarters has been prepared on the same basis as our audited annual consolidated financial statements and reflects, in the opinion of management, all adjustments of a normal, recurring nature that are necessary for the fair statement of the results of operations for these periods. This data should be read in conjunction with our consolidated financial statements included elsewhere in this Annual Report on Form 10-K. Historical results are not necessarily indicative of the results that may be expected for the full fiscal year or any other period.

# Consolidated Statements of Operations Data

		Three Months Ended														
	Ja	anuary 31, 2021	October 31, July 31, 2020 2020			April 30, 2020			anuary 31, 2020	October 31, 2019		July 31, 2019			April 30, 2019	
								(in tho	usano	ds)						
Revenue	\$	190,465	\$	159,624	\$	133,145	\$	108,815	\$	87,692	\$	73,012	\$	60,339	\$	43,705
Cost of revenue <sup>(1)</sup>		82,904		66,681		50,446		42,557		34,522		29,489		28,508		24,038
Gross profit		107,561		92,943		82,699		66,258		53,170		43,523		31,831		19,667
Operating expenses <sup>(1)</sup> :																
Sales and marketing		154,050		134,727		92,663		97,877		80,444		75,668		73,413		64,052
Research and development		93,997		74,138		36,533		33,278		29,709		27,669		26,164		21,618
General and administrative		59,911		53,532		31,186		31,506		28,129		30,318		27,823		21,272
Total operating expenses		307,958		262,397		160,382		162,661		138,282		133,655		127,400		106,942
Operating loss		(200,397)		(169,454)		(77,683)		(96,403)		(85,112)		(90,132)		(95,569)		(87,275)
Interest income		1,853		1,517		1,689		2,448		2,299		2,491		3,167		3,594
Other income (expense), net.		951		(519)		(1,109)		67		(186)		(40)		(492)		(287)
Loss before income taxes		(197,593)		(168,456)		(77,103)		(93,888)		(82,999)		(87,681)		(92,894)		(83,968)
Provision for (benefit from) income taxes		1,342		433		531		(244)		255		376		521		(159)
Net loss	\$	(198,935)	\$	(168,889)	\$	(77,634)	\$	(93,644)	\$	(83,254)	\$	(88,057)	\$	(93,415)	\$	(83,809)
Net loss per share attributable to Class A and Class B common stockholders – basic and diluted <sup>(2)</sup>	\$	(0.70)	\$	(1.01)	\$	(1.31)	\$	(1.72)	\$	(1.67)	\$	(1.92)	\$	(2.18)	\$	(2.07)

... M...4.. F.. J. J

(1) Includes stock-based compensation as follows:

	Three Months Ended															
	January 31, 2021		October 31, 2020		July 31, 2020		April 30, 2020		January 31, 2020		October 31, 2019		July 31, 2019		A	April 30, 2019
								(in tho	usand	ls)						
Cost of revenue	\$	18,135	\$	13,226	\$	1,164	\$	1,117	\$	968	\$	832	\$	1,070	\$	780
Sales and marketing		48,165		39,481		5,135		5,098		5,329		4,802		5,066		5,560
Research and development		50,037		39,368		5,154		4,664		4,921		4,411		3,457		2,954
General and administrative		27,314		27,066		6,751		9,566		9,756		12,913		8,858		6,722
Stock-based compensation expense	\$	143,651	\$	119,141	\$	18,204	\$	20,445	\$	20,974	\$	22,958	\$	18,451	\$	16,016

During the three months ended October 31, 2020, we began recognizing stock-based compensation expense related to our RSUs granted prior to our IPO, which had both service-based and performance-based vesting conditions. During the three months ended January 31, 2021 and October 31, 2020, we recognized stock-based compensation expense associated with these RSUs of \$81.7 million and \$97.0 million, respectively, of which \$55.5 million of cumulative compensation expense was recognized upon the effectiveness of our IPO in September 2020 due to the satisfaction of the performance-based vesting condition. See Note 11 to our consolidated financial statements included elsewhere in this Annual Form on Form 10-K for further details.

The increase in stock-based compensation expense for the three months ended January 31, 2021 compared to the three months ended October 31, 2020 was primarily attributable to additional RSU grants to new employees, increased weighted-average grant date fair value of RSUs, and expense related to the 2020 ESPP. The overall increase was partially offset by the decrease in stock-based compensation expense associated with RSUs granted prior to our IPO as discussed above.

(2) See Note 2 to our consolidated financial statements included elsewhere in this Annual Report on Form 10-K for an explanation of the calculations of our net loss per share attributable to Class A and Class B common stockholders, basic and diluted.

	Three Months Ended											
	January 31, 2021	October 31, 2020	July 31, 2020	April 30, 2020	January 31, 2020	October 31, 2019	July 31, 2019	April 30, 2019				
Revenue	100%	100%	100%	100%	100%	100%	100%	100%				
Cost of revenue	44	42	38	39	39	40	47	55				
Gross margin	56	58	62	61	61	60	53	45				
Operating expenses:	_											
Sales and marketing	81	84	70	90	92	104	122	146				
Research and development	49	46	27	30	34	38	43	49				
General and administrative	31	34	23	29	32	42	46	49				
Total operating expenses	161	164	120	149	158	184	211	244				
Operating margin	(105)	(106)	(58)	(88)	(97)	(124)	(158)	(199)				
Interest income	1	_	1	2	2	4	5	8				
Other income (expense), net			(1)				(1)	(1)				
Loss before income taxes	(104)	(106)	(58)	(86)	(95)	(120)	(154)	(192)				
Provision for (benefit from) income taxes			<u> </u>			1	1	_				
Net loss	(104%)	(106%)	(58%)	(86%)	(95%)	(121%)	(155%)	(192%)				

#### Quarterly Changes in Revenue

Revenue increased sequentially in each of the quarters presented primarily due to increased consumption of our platform by existing customers and the addition of new customers. Because our revenue is based on consumption and consumption is at the discretion of our customers, our historical revenue results are not necessarily indicative of future performance.

# Quarterly Changes in Cost of Revenue and Gross Margin

Cost of revenue increased sequentially in each of the quarters presented. For all quarters presented, cost of revenue increased primarily as a result of increased third-party cloud infrastructure expenses, driven by the initial cost of new deployments and increased consumption of our platform by customers, as well as increased personnel-related expenses resulting from increased headcount. In addition, during the three months ended October 31, 2020, we began recognizing, using an accelerated attribution method, stock-based compensation expense associated with our RSUs granted prior to our IPO as the performance-based vesting condition applicable to such RSUs was satisfied upon the effectiveness of our IPO in September 2020. Our cost of revenue for the three months ended October 31, 2020 included \$11.8 million of stock-based compensation expense associated with such RSUs. As a result, our cost of revenue increased, as a percentage of revenue, during the three months ended October 31, 2020 compared to the three months ended July 31, 2020. See Note 11 to our consolidated financial statements included elsewhere in this Annual Form on Form 10-K for further details.

Our cost of revenue increased, as a percentage of revenue, during the three months ended January 31, 2021 compared to the three months ended October 31, 2020, due primarily to the increase in stock-based compensation as a result of additional RSU grants to new employees, increased weighted-average grant date fair value of RSUs, and expense related to the 2020 ESPP.

Except for the three months ended October 31, 2020 and January 31, 2021, our improved quarterly gross margin since the three months ended October 31, 2019 was primarily attributable to higher volume-based discounts for purchases of third-party cloud infrastructure, increased scale across our cloud infrastructure regions, and improved platform pricing discipline. The decrease in our quarterly gross margin during the three months ended October 31, 2020 and January 31, 2021 was primarily a result of the increase in stock-based compensation expense in those periods as discussed above.

#### **Quarterly Changes in Operating Expenses**

Operating expenses have generally increased sequentially in each of the quarters presented primarily due to increased headcount and other related costs to support our growth. However, after the outbreak of COVID-19, we have seen slower growth in certain operating expenses due to reduced business travel, deferred hiring for some positions, and the virtualization or cancellation of customer and employee events. In addition, during the three months ended October 31, 2020, we began recognizing, using an accelerated attribution method, stock-based compensation expense associated with our RSUs granted prior to our IPO as the performance-based vesting condition applicable to such RSUs was satisfied upon the effectiveness of our IPO in September 2020. Our operating expenses for the three months ended October 31, 2020 included \$85.2 million of stock-based compensation expense associated with such RSUs. See Note 11 to our consolidated financial statements included elsewhere in this Annual Form on Form 10-K for further details. The increase in the absolute value of our operating expenses for the three months ended January 31, 2021 compared to the three months ended October 31, 2020 was also partially due to the increase in stock-based compensation expense as a result of additional RSU grants to new employees, increased weighted-average grant date fair value of RSUs, and expense related to the 2020 ESPP.

We intend to continue to make significant investments in research and development as we enhance our platform. We also intend to invest in our sales and marketing organization to drive future revenue growth. As a result of the closing of our IPO, we have incurred and expect to continue to incur additional expenses as a result of operating as a public company, including costs to comply with the rules and regulations applicable to companies listed on a national securities exchange, costs related to compliance and reporting obligations, and increased expenses for insurance, investor relations, and professional services.

# **Key Business Metrics**

	Three Months Ended													
	January 31, 2021	0	october 31, 2020		July 31, 2020		April 30, 2020	Ja	nuary 31, 2020	0	ctober 31, 2019	_	July 31, 2019	April 30, 2019
Product revenue (in millions)	\$ 178.3	\$	148.5	\$	125.2	\$	101.8	\$	82.4	\$	69.2	\$	57.8	\$ 42.8
	January 31, 2021	0	October 31, 2020		July 31, 2020		April 30, 2020	Ja	nuary 31, 2020	0	ctober 31, 2019		July 31, 2019	April 30, 2019
Remaining performance obligations (in millions)	\$ 1,332.8	\$	927.9	\$	688.2	\$	467.8	\$	426.3	\$	273.0	\$	221.1	\$ 137.9
Total customers	4,139		3,554		3,117		2,720		2,392		1,934		1,547	1,194
Net revenue retention rate	168%	,	162%		158%		171%		169%		189%		223%	187%
Customers with trailing 12-month product revenue greater than \$1 million	77		65		56		48		41		31		22	16

During the three months ended July 31, 2019, we experienced a significant increase in our net revenue retention rate as a result of a large enterprise customer's increased consumption of our platform.

Historically, we have received a higher volume of orders from new and existing customers in the fourth fiscal quarter of each year as a result of industry buying patterns. As a result, our sequential growth in RPO has historically been highest in the fourth fiscal quarter of each fiscal year. In addition, we have experienced a significant increase in RPO each quarter since the three months ended July 31, 2020 primarily due to large enterprise customers entering into multi-year capacity contracts.

We expect our net revenue retention rate to decrease over time as existing customers that have consumed our platform for an extended period of time become a larger portion of both our overall customer base and our product revenue that we use to calculate net revenue retention rate, and as their consumption growth primarily relates to existing use cases rather than new use cases.

#### Liquidity and Capital Resources

Since inception, we have financed operations primarily through proceeds received from sales of equity securities and payments received from our customers as further detailed below.

In September 2020, we completed our IPO which resulted in aggregate net proceeds of \$3.7 billion, after underwriting discounts of \$121.7 million. We also received aggregate proceeds of \$500.0 million related to our concurrent private placements, and did not pay any underwriting discounts or commissions with respect to the shares that were sold in these private placements.

As of January 31, 2021, our principal sources of liquidity were cash, cash equivalents, and short-term and long-term investments totaling \$5.1 billion. Our investments primarily consist of corporate notes and bonds, U.S. government and agency securities, commercial paper, certificates of deposit, and money market funds.

We believe that our existing cash, cash equivalents, and short-term and long-term investments will be sufficient to support our working capital and capital expenditure requirements for at least the next 12 months. Our future capital requirements will depend on many factors, including our revenue growth rate, the timing and the amount of cash received from customers, the expansion of sales and marketing activities, the timing and extent of spending to support development efforts, the price at which we are able to purchase public cloud capacity, expenses associated with our international expansion, the introduction of platform enhancements, and the continuing market adoption of our platform. In the future, we may enter into arrangements to acquire or invest in complementary businesses, products, and technologies. We may be required to seek additional equity or debt financing. In the event that we require additional financing, we may not be able to raise such financing on terms acceptable to us or at all. If we are unable to raise additional capital or generate cash flows necessary to expand our operations and invest in continued innovation, we may not be able to compete successfully, which would harm our business, results of operations, and financial condition.

The following table shows a summary of our cash flows for the periods presented (in thousands):

	Fiscal Year Ended January 31,								
_		2021		2020		2019			
Net cash used in operating activities	\$	(45,417)	\$	(176,558)	\$	(143,982)			
Net cash (used in) provided by investing activities		(4,036,645)		138,495		(362,642)			
Net cash provided by financing activities		4,775,290		57,469		413,601			

#### **Operating Activities**

Our largest source of operating cash is payments received from our customers. Our primary uses of cash from operating activities are for personnel-related expenses, sales and marketing expenses, third-party cloud infrastructure expenses, and overhead expenses. We have generated negative cash flows and have supplemented working capital through net proceeds from the sale of equity securities.

Cash used in operating activities mainly consists of our net loss adjusted for certain non-cash items, including stock-based compensation, net of amounts capitalized, depreciation and amortization of property and equipment, amortization of acquired intangible assets, amortization of operating lease right-of-use assets, amortization of deferred commissions, and changes in operating assets and liabilities during each period.

For the fiscal year ended January 31, 2021, net cash used in operating activities was \$45.4 million, primarily consisting of our net loss of \$539.1 million, adjusted for non-cash charges of \$386.8 million, and net cash inflows of \$106.9 million provided by changes in our operating assets and liabilities, net of the effect of an acquisition. The main drivers of the changes in operating assets and liabilities, net of the effect of an acquisition, were a \$312.9 million increase in deferred revenue, resulting primarily from increased prepaid capacity arrangements; a \$58.3 million increase in accrued expenses and other liabilities due to increased headcount, growth in our business, and employee contributions under the 2020 ESPP; and a \$116.3 million increase in accounts receivable due to growth of our business and timing of collections, partially offset by (i) a \$62.3 million increase in prepaid expenses and other assets, primarily driven by increased prepaid insurance as a result of becoming a public company, increased interest income receivables resulting from the increase in our investments, and increased prepaid third-party infrastructure expenses; (ii) a \$51.4 million increase in deferred commissions earned on bookings; and (iii) a \$31.3 million decrease in operating lease liabilities due to payments related to our operating lease obligations.

For the fiscal year ended January 31, 2020, net cash used in operating activities was \$176.6 million, primarily consisting of our net loss of \$348.5 million, adjusted for non-cash charges of \$122.6 million, and net cash inflows of \$49.3 million provided by changes in our operating assets and liabilities, net of effect of acquisitions. The main drivers of the changes in operating assets and liabilities, net of effect of acquisitions, were a \$223.0 million increase in deferred revenue, resulting primarily from increased prepaid capacity arrangements, a \$35.0 million increase in accrued expenses and other liabilities due to increased headcount and growth in our business, and a \$1.1 million increase in accounts payable. These amounts were partially offset by a \$116.9 million increase in accounts receivable due to an increase in sales, a \$68.6 million increase in deferred commissions earned on bookings, a \$10.8 million increase in prepaid expenses and other assets, primarily driven by prepaid software and subscription services and deposits for our leased facilities, and a \$13.5 million decrease in operating lease liabilities due to payments related to our operating lease obligations.

Net cash used in operating activities decreased \$131.1 million for the fiscal year ended January 31, 2021 compared to the fiscal year ended January 31, 2020, primarily due to an increase of \$435.6 million in cash collected from customers resulting from increased sales. This was partially offset by increased expenditures due to an increase in headcount and growth in our business. We expect net cash used in operating activities to decrease for the fiscal year ending January 31, 2022 compared to the fiscal year ended January 31, 2021.

### **Investing Activities**

Net cash used in investing activities for the fiscal year ended January 31, 2021 was \$4.0 billion, primarily as a result of net purchases of investments, and, to a lesser extent, purchases of property and equipment to support existing and additional office facilities, purchases of intangible assets, cash paid for an acquisition, and capitalized internal-use software development costs.

Net cash provided by investing activities for the fiscal year ended January 31, 2020 was \$138.5 million, primarily as a result of net sales, maturities, and redemptions of investments, partially offset by purchases of property and equipment to support additional office facilities and cash paid for an acquisition, net of cash acquired.

### Financing Activities

Net cash provided by financing activities for the fiscal year ended January 31, 2021 was \$4.8 billion, primarily as a result of the \$4.2 billion of aggregate net proceeds from our IPO and the concurrent private placements completed in September 2020, net of underwriting discounts, as well as \$532.1 million in proceeds from the issuance of equity securities.

Net cash provided by financing activities for the fiscal year ended January 31, 2020 was \$57.5 million, primarily as a result of proceeds from the issuance of equity securities.

## **Contractual Obligations and Commitments**

The following table summarizes our contractual obligations as of January 31, 2021:

	Payments Due By Period									
	Total		Less than 1 Year		1-3 Years		3-5 Years		N	Aore than 5 Years
					(in thousands)					
Operating lease commitments	\$ 202,082	\$	19,407	\$	39,730	\$	35,744		\$	107,201
Purchase commitments	1,758,120		57,286		477,625		1,223,209	(1)		_
Total	\$ 1,960,202	\$	76,693	\$	517,355	\$	1,258,953		\$	107,201

<sup>(1)</sup> Includes \$540.9 million of remaining non-cancelable contractual commitments as of January 31, 2021 related to one of our third-party cloud infrastructure agreements, under which we committed to spend an aggregate of at least \$550.0 million, between September 2020 and December 2025 with no minimum purchase commitment during any year. If we fail to meet the minimum purchase commitment by December 2025, we are required to pay the difference, and such payment can be applied to qualifying expenditures for cloud infrastructure services for up to twelve months after December 2025.

The commitment amounts in the table above are associated with contracts that are enforceable and legally binding and that specify all significant terms, including fixed or minimum services to be used, fixed, minimum or variable price provisions, and the approximate timing of the actions under the contracts. Our operating lease commitments, net of sublease receipts, relate primarily to our facilities. Purchase commitments relate mainly to third-party cloud infrastructure agreements and subscription arrangements used to facilitate our operations at the enterprise level. Our long-term purchase commitments may be satisfied earlier than in the payment periods presented above as we continue to grow and scale our business.

### **Off-Balance Sheet Arrangements**

We did not have during any of the periods presented, and we do not currently have, any off-balance sheet financing arrangements or any relationships with unconsolidated entities or financial partnerships, including entities sometimes referred to as structured finance or special purpose entities, that were established for the purpose of facilitating off-balance sheet arrangements or other contractually narrow or limited purposes.

### **Critical Accounting Policies and Estimates**

Our consolidated financial statements and the related notes thereto included elsewhere in this Annual Report on Form 10-K are prepared in accordance with GAAP. The preparation of consolidated financial statements also requires us to make estimates and assumptions that affect the reported amounts of assets, liabilities, revenue, costs and expenses, and related disclosures. We base our estimates on historical experience and on various other assumptions that we believe to be reasonable under the circumstances. Actual results could differ significantly from the estimates made by management. To the extent that there are differences between our estimates and actual results, our future financial statement presentation, financial condition, results of operations, and cash flows will be affected.

We believe that the accounting policies described below involve a substantial degree of judgment and complexity. Accordingly, these are the policies we believe are the most critical to aid in fully understanding and evaluating our consolidated financial condition and results of operations. For further information, see Note 2 to our consolidated financial statements included elsewhere in this Annual Report on Form 10-K.

### Revenue Recognition

We account for revenue in accordance with Accounting Standards Codification (ASC) Topic 606, *Revenue From Contracts With Customers* (ASC 606) for all periods presented.

We deliver our platform over the internet as a service. Customers choose to consume our platform under either capacity arrangements, in which they commit to a certain amount of consumption at specified prices, or under ondemand arrangements, in which we charge for use of our platform monthly in arrears. Under capacity arrangements, from which a majority of our revenue is derived, we typically bill our customers annually in advance of their consumption. Revenue from on-demand arrangements typically relates to initial consumption as part of customer onboarding and, to a lesser extent, overage consumption beyond a customer's contracted usage amount or following the expiration of a customer's contract. Revenue from on-demand arrangements represented 4%, 4%, and 5% of our revenue for the fiscal years ended January 31, 2021, 2020 and 2019, respectively. We recognize revenue as customers consume compute, storage, and data transfer resources under either of these arrangements. In limited instances, customers pay an annual deployment fee to gain access to a dedicated instance of a virtual private deployment. We recognize the deployment fee ratably over the contract term.

Customers do not have the contractual right to take possession of our platform. Pricing for our platform includes embedded support services, data backup, and disaster recovery services, as well as future updates, when and if available, offered during the contract term.

Our customer contracts for capacity typically have a term of one to four years. To the extent our customers enter into such contracts and either consume our platform in excess of their capacity commitments or continue to use our platform after expiration of the contract term, they are charged for their incremental consumption. In many cases, our customer contracts permit customers to roll over any unused capacity to a subsequent order, generally on the purchase of additional capacity. Customer contracts are generally non-cancelable during the contract term, although customers can terminate for breach if we materially fail to perform. For those customers who do not have a capacity arrangement, our on-demand arrangements generally have a monthly stated contract term and can be terminated at any time by either the customer or us.

For storage resources, consumption for a given customer is based on the average terabytes per month of all of such customer's data stored in our platform. For compute resources, consumption is based on the type of compute resource used and the duration of use or, for some features, the volume of data processed. For data transfer resources, consumption is based on terabytes of data transferred, the public cloud provider used, and the region to and from which the transfer is executed.

Our revenue also includes professional services and other revenue, which consists of consulting, on-site technical solution services, and training related to our platform. Our professional services revenue is recognized over time based on input measures, including time and materials costs incurred relative to total costs, with consideration given to output measures, such as contract deliverables, when applicable. Other revenue consists of fees from customer training delivered on-site or through publicly available classes.

We determine revenue recognition in accordance with ASC 606 through the following five steps:

- 1) Identify the contract with a customer. We consider the terms and conditions of the contracts and our customary business practices in identifying our contracts under ASC 606. We determine we have a contract with a customer when the contract has been approved by both parties, we can identify each party's rights regarding the services to be transferred, we can identify the payment terms for the services, we have determined the customer to have the ability and intent to pay, and the contract has commercial substance. At contract inception, we evaluate whether two or more contracts should be combined and accounted for as a single contract and whether the combined or single contract includes more than one performance obligation. These combinations may be subjective and differing combinations could result in differing allocation of revenue of reporting periods. We apply judgment in determining the customer's ability and intent to pay, which is based on a variety of factors, including the customer's payment history or, in the case of a new customer, credit and financial information pertaining to the customer.
- 2) Identify the performance obligations in the contract. Performance obligations promised in a contract are identified based on the services that will be transferred to the customer that are both capable of being distinct, whereby the customer can benefit from the service either on its own or together with other resources that are readily available from third parties or from us, and are distinct in the context of the contract, whereby the transfer of the services is separately identifiable from other promises in the contract. We treat consumption of our platform for compute, storage, and data transfer resources as one single performance obligation because they are consumed by customers as a single, integrated offering. We do not make any one of these resources available for consumption without the others. Instead, each of compute, storage, and data transfer work together to drive consumption on our platform. We treat the virtual private deployments for customers, professional services, on-site technical solution services, and training each as a separate and distinct performance obligation. Some of our customers have negotiated an option to purchase additional capacity at a stated discount. These options generally do not provide a material right as they are priced at our stand-alone selling price (SSP), as described below, as the stated discounts are not incremental to the range of discounts typically given.
- 3) Determine the transaction price. The transaction price is determined based on the consideration we expect to receive in exchange for transferring services to the customer. Variable consideration is included in the transaction price if, in our judgment, it is probable that a significant future reversal of cumulative revenue recognized under the contract will not occur. We estimate variable consideration based on expected value, primarily relying on our history. In certain situations, we may also use the most likely amount as the basis of our estimate. We may have insufficient relevant historical data or other information to arrive at an accurate estimate of variable consideration using either the "expected value" or "most likely amount" method. Additionally, changes in business practices, such as those related to service level guarantees or marketing programs, may introduce new forms of variable consideration, as well as more complexity and uncertainty in the estimation process. None of our contracts contain a significant financing component. Revenue is recognized net of any taxes collected from customers, which are subsequently remitted to governmental entities (e.g., sales and other indirect taxes).

4) Allocate the transaction price to performance obligations in the contract. If the contract contains a single performance obligation, the entire transaction price is allocated to the single performance obligation. Contracts that contain multiple performance obligations require an allocation of the transaction price to each performance obligation based on a relative SSP. The determination of a relative SSP for each distinct performance obligation requires judgment. We determine SSP for performance obligations based on an observable standalone selling price when it is available, as well as other factors, including the overall pricing objectives, which take into consideration market conditions and customer-specific factors, including a review of internal discounting tables, the services being sold, the volume of capacity commitments, and other factors. The observable standalone selling price is established based on the price at which products and services are sold separately. If an SSP is not observable through past transactions, we estimate it using available information including, but not limited to, market data and other observable inputs. As our business and offerings evolve over time, modifications to our pricing and discounting methodologies, changes in the scope and nature of product and service offerings and/or changes in customer segmentation may result in a lack of consistency, making it difficult to establish and/or maintain SSP. Changes in SSP could result in different and unanticipated allocations of revenue in contracts with multiple performance obligations. These factors, among others, may adversely impact the amount of revenue and gross margin we report in a particular period.

5) Recognize revenue when or as we satisfy a performance obligation. Revenue is recognized at the time the related performance obligation is satisfied by transferring the promised service to a customer. Revenue is recognized when control of the services is transferred to our customers, in an amount that reflects the consideration that we expect to receive in exchange for those services. We determined an output method to be the most appropriate measure of progress because it most faithfully represents when the value of the services is simultaneously received and consumed by the customer, and control is transferred. Virtual private deployment fees are recognized ratably over the term of the deployment as the deployment service represents a stand-ready performance obligation provided throughout the deployment term.

### Stock-Based Compensation

We measure and recognize compensation expense for all stock-based awards, including stock options, restricted stock awards, and RSUs granted to employees, directors, and non-employees, and stock purchase rights granted under the 2020 ESPP (ESPP Rights) to employees, based on the estimated fair value of the awards on the date of grant. The fair value of each stock option and ESPP Right granted is estimated using the Black-Scholes option-pricing model. The fair value of each RSU is based on the estimated fair value of our common stock on the date of grant.

Stock-based compensation is generally recognized on a straight-line basis over the requisite service period. We also grant certain awards that have performance-based vesting conditions. Stock-based compensation expense for such awards is recognized using an accelerated attribution method from the time it is deemed probable that the vesting condition will be met through the time the service-based vesting condition has been achieved. If an award contains a provision whereby vesting is accelerated upon a change in control, we recognize stock-based compensation expense on a straight-line basis, as a change in control is considered to be outside of our control and is not considered probable until it occurs. Forfeitures are accounted for in the period in which they occur.

The determination of the grant-date fair value using an option-pricing model is affected by the estimated fair value of our common stock as well as assumptions regarding a number of other complex and subjective variables. These variables include expected stock price volatility over an expected term, actual and projected employee stock option exercise behaviors, the risk-free interest rate for an expected term, and expected dividends. The assumptions used in our option-pricing model represent our best estimates. These estimates involve inherent uncertainties and the application of judgment. If factors change and different assumptions are used, our stock-based compensation expense could be materially different in the future.

These assumptions are estimated as follows:

- Expected term—For stock options considered to be "plain vanilla" options, we estimate the expected term based on the simplified method, which is essentially the weighted average of the vesting period and contractual term, as our historical option exercise experience does not provide a reasonable basis upon which to estimate the expected term.
- Expected volatility—We perform an analysis of using the average volatility of a peer group of
  representative public companies with sufficient trading history over the expected term to develop an
  expected volatility assumption.

- Risk-free interest rate—Risk-free rate is estimated based upon quoted market yields for the United States
  Treasury debt securities for a term consistent with the expected life of the awards in effect at the time of
  grant.
- Expected dividend yield—Because we have never paid and have no intention to pay cash dividends on common stock, the expected dividend yield is zero.
- Fair value of underlying common stock—Prior to our IPO, our board of directors considered numerous objective and subjective factors to determine the fair value of our common stock at each meeting in which awards were approved. After our IPO, the fair value of our common stock is determined by the closing price, on the date of grant, of our common stock, which is traded on the New York Stock Exchange.

The following table summarizes the weighted-average assumptions used in estimating the fair value of stock options granted to employees and non-employees during each of the periods presented:

	Fiscal Year Ended January 31,					
<u> </u>	2021	2020	2019			
Expected term (in years)	6.0	6.0	6.3			
Expected volatility	37.2%	36.9%	42.9%			
Risk-free interest rate	1.0%	2.0%	2.9%			
Expected dividend yield	<u> </u>	<u> </u> %	%			

Our RSUs granted prior to our IPO had both service-based and performance-based vesting conditions. The service-based vesting condition for these awards is typically satisfied over four years with a cliff vesting period of one year and continued vesting quarterly thereafter. The performance-based vesting condition is satisfied on the earlier of (i) the effective date of a registration statement of the company filed under the Securities Act for the sale of our common stock or (ii) immediately prior to the closing of a change in control of the company. Both events were not deemed probable until consummated, and therefore, stock-based compensation related to these RSUs remained unrecognized prior to the effectiveness of our IPO. Upon the effectiveness of our IPO, the performance-based vesting condition was satisfied, and therefore, we recognized cumulative stock-based compensation expense of \$55.5 million using the accelerated attribution method for the portion of the RSU awards for which the service-based vesting condition had been fully or partially satisfied. For the fiscal year ended January 31, 2021, we recognized stock-based compensation expense of \$178.7 million associated with such RSUs. RSUs granted after our IPO do not contain the performance-based vesting condition described above.

We will continue to use judgment in evaluating the assumptions related to our stock-based compensation on a prospective basis. As we continue to accumulate additional data related to our common stock, we may have refinements to our estimates, which could materially impact our future stock-based compensation expense.

### Common Stock Valuations

Prior to our IPO, the fair value of the common stock underlying our stock-based awards had historically been determined by our board of directors, with input from management and corroboration from contemporaneous third-party valuations. We believed that our board of directors had the relevant experience and expertise to determine the fair value of our common stock. Given the absence of a public trading market of our common stock, and in accordance with the American Institute of Certified Public Accountants Practice Aid, *Valuation of Privately-Held Company Equity Securities Issued as Compensation*, our board of directors exercised reasonable judgment and considered numerous objective and subjective factors to determine the best estimate of the fair value of our common stock at each grant date. These factors included:

- contemporaneous valuations of our common stock performed by independent third-party specialists;
- the prices, rights, preferences, and privileges of our convertible preferred stock relative to those of our common stock;
- the prices paid for common or convertible preferred stock sold to third-party investors by us and prices paid
  in secondary transactions for shares repurchased by us in arm's-length transactions, including any tender
  offers;

- the lack of marketability inherent in our common stock;
- our actual operating and financial performance;
- our current business conditions and projections;
- the hiring of key personnel and the experience of our management;
- the history of the company and the introduction of new products;
- our stage of development;
- the likelihood of achieving a liquidity event, such as an IPO, a merger, or acquisition of our company given prevailing market conditions;
- the operational and financial performance of comparable publicly traded companies; and
- the U.S. and global capital market conditions and overall economic conditions.

In valuing our common stock, the fair value of our business was determined using various valuation methods, including combinations of income and market approaches with input from management. The income approach estimated value based on the expectation of future cash flows that a company would generate. These future cash flows were discounted to their present values using a discount rate that is derived from an analysis of the cost of capital of comparable publicly traded companies in our industry or similar business operations as of each valuation date and was adjusted to reflect the risks inherent in our cash flows. The market approach estimated value based on a comparison of the subject company to comparable public companies in a similar line of business. From the comparable companies, a representative market value multiple was determined and then applied to the subject company's financial forecasts to estimate the value of the subject company.

For each valuation, the fair value of our business determined by the income and market approaches was then allocated to the common stock using either the option-pricing method (OPM), or a hybrid of the probability-weighted expected return method (PWERM) and OPM methods. Our valuations prior to April 30, 2019 were allocated based on the OPM. Beginning April 30, 2019, our valuations were allocated based on a hybrid method of the PWERM and the OPM.

In addition, we also considered any secondary transactions involving our capital stock. In our evaluation of those transactions, we considered the facts and circumstances of each transaction to determine the extent to which they represented a fair value exchange and assigned the transactions an appropriate weighting in the valuation of our common stock. Factors considered included the number of different buyers and sellers, transaction volume, timing relative to the valuation date, whether the transactions occurred between willing and unrelated parties, and whether the transactions involved investors with access to our financial information.

Application of these approaches and methodologies involved the use of estimates, judgments, and assumptions that are highly complex and subjective, such as those regarding our expected future revenue, expenses, and future cash flows, discount rates, market multiples, the selection of comparable public companies, and the probability of and timing associated with possible future events.

### **Recently Issued Accounting Pronouncements**

See Note 2, Basis of Presentation and Summary of Significant Accounting Policies, in the notes to our consolidated financial statements included elsewhere in this Annual Report on Form 10-K for a discussion of recent accounting pronouncements.

### **JOBS Act Accounting Election**

We are an emerging growth company, as defined in the Jumpstart Our Business Startups (JOBS) Act. The JOBS Act provides that an emerging growth company can take advantage of an extended transition period for complying with new or revised accounting standards. This provision allows an emerging growth company to delay the adoption of some accounting standards until those standards would otherwise apply to private companies. We have elected to use the extended transition period under the JOBS Act for the adoption of certain accounting standards until the earlier of the date we (i) are no longer an emerging growth company or (ii) affirmatively and irrevocably opt out of the extended transition period provided in the JOBS Act. See Note 2, Basis of Presentation and Summary of Significant Accounting Policies, in the notes to our consolidated financial statements included elsewhere in this Annual Report on Form 10-K. As a result, our financial statements may not be comparable to companies that comply with new or revised accounting pronouncements as of public company effective dates.

### ITEM 7A. QUANTITATIVE AND QUALITATIVE DISCLOSURES ABOUT MARKET RISK

We are exposed to market risk in the ordinary course of our business. Market risk represents the risk of loss that may impact our financial position due to adverse changes in financial market prices and rates. Our market risk exposure is primarily the result of fluctuations in interest rates and foreign currency exchange rates.

### Interest Rate Risk

As of January 31, 2021, we had \$5.1 billion of cash, cash equivalents, and short-term and long-term investments in a variety of securities, including corporate notes and bonds, U.S. government and agency securities, commercial paper, certificates of deposit, and money market funds. In addition, we had \$15.0 million of restricted cash primarily due to outstanding letters of credit established in connection with lease agreements for our facilities. Our cash, cash equivalents, and short-term and long-term investments are held for working capital purposes. We do not enter into investments for trading or short-term speculative purposes. A hypothetical 10% increase or decrease in interest rates would have resulted in a decrease of \$292.8 million or an increase of \$7.6 million in the market value of our cash equivalents, and short-term and long-term investments as of January 31, 2021.

As of January 31, 2020, we had \$457.6 million of cash, cash equivalents, and short-term and long-term investments, and a hypothetical 10% increase or decrease in interest rates would have resulted in a decrease of \$16.2 million or an increase of \$2.6 million in the market value.

### Foreign Currency Exchange Risk

Our reporting currency is the United States dollar. The functional currency of our foreign subsidiaries is the U.S. dollar or the Euro. The majority of our sales are currently denominated in U.S. dollars, although we have recently started executing sales in Euros. Therefore our revenue is not currently subject to significant foreign currency risk, but that may change in the future. Our operating expenses are denominated in the currencies of the countries in which our operations are located, which is primarily in the United States and to a lesser extent in Europe, Canada, and Asia Pacific. Our consolidated results of operations and cash flows are, therefore, subject to fluctuations due to changes in foreign currency exchange rates and may be adversely affected in the future due to changes in foreign exchange rates. To date, we have not entered into any hedging arrangements with respect to foreign currency risk or other derivative financial instruments, although we may choose to do so in the future. We do not believe a 10% increase or decrease in the relative value of the U.S. dollar would have a material impact on our operating results for the fiscal years ended January 31, 2021 and 2020.

## ITEM 8. FINANCIAL STATEMENTS AND SUPPLEMENTARY DATA

### **Index to Consolidated Financial Statements**

	Page
Report of Independent Registered Public Accounting Firm	74
Consolidated Balance Sheets	75
Consolidated Statements of Operations	77
Consolidated Statements of Comprehensive Loss	78
Consolidated Statements of Redeemable Convertible Preferred Stock and Stockholders' Equity (Deficit)	79
Consolidated Statements of Cash Flows	80
Notes to Consolidated Financial Statements	82

The supplementary financial information required by this Item 8 is included in Part II, Item 7 under the caption "Quarterly Results of Operations Data and other Data," which is incorporated herein by reference.

### REPORT OF INDEPENDENT REGISTERED PUBLIC ACCOUNTING FIRM

To the Board of Directors and Stockholders of Snowflake Inc.

### **Opinion on the Financial Statements**

We have audited the accompanying consolidated balance sheets of Snowflake Inc. and its subsidiaries (the "Company") as of January 31, 2021 and 2020, and the related consolidated statements of operations, of comprehensive loss, of redeemable convertible preferred stock and stockholders' equity (deficit) and of cash flows for each of the three years in the period ended January 31, 2021, including the related notes (collectively referred to as the "consolidated financial statements"). In our opinion, the consolidated financial statements present fairly, in all material respects, the financial position of the Company as of January 31, 2021 and 2020, and the results of its operations and its cash flows for each of the three years in the period ended January 31, 2021 in conformity with accounting principles generally accepted in the United States of America.

### **Basis for Opinion**

These consolidated financial statements are the responsibility of the Company's management. Our responsibility is to express an opinion on the Company's consolidated financial statements based on our audits. We are a public accounting firm registered with the Public Company Accounting Oversight Board (United States) (PCAOB) and are required to be independent with respect to the Company in accordance with the U.S. federal securities laws and the applicable rules and regulations of the Securities and Exchange Commission and the PCAOB.

We conducted our audits of these consolidated financial statements in accordance with the standards of the PCAOB. Those standards require that we plan and perform the audits to obtain reasonable assurance about whether the consolidated financial statements are free of material misstatement, whether due to error or fraud.

Our audits included performing procedures to assess the risks of material misstatement of the consolidated financial statements, whether due to error or fraud, and performing procedures that respond to those risks. Such procedures included examining, on a test basis, evidence regarding the amounts and disclosures in the consolidated financial statements. Our audits also included evaluating the accounting principles used and significant estimates made by management, as well as evaluating the overall presentation of the consolidated financial statements. We believe that our audits provide a reasonable basis for our opinion.

/s/ PricewaterhouseCoopers LLP

San Jose, California March 31, 2021

We have served as the Company's auditor since 2019.

# SNOWFLAKE INC. CONSOLIDATED BALANCE SHEETS

(in thousands, except share and per share data)

	Janua	ary 31, 2021	Jai	nuary 31, 2020
Assets				
Current assets:				
Cash and cash equivalents	\$	820,177	\$	127,206
Short-term investments		3,087,887		306,844
Accounts receivable, net		294,017		179,459
Deferred commissions, current		32,371		26,358
Prepaid expenses and other current assets		66,200		25,327
Total current assets		4,300,652		665,194
Long-term investments		1,165,275		23,532
Property and equipment, net		68,968		27,136
Operating lease right-of-use assets		186,818		195,976
Goodwill		8,449		7,049
Intangible assets, net		16,091		4,795
Deferred commissions, non-current		86,164		69,516
Other assets		89,322		19,522
Total assets.		5,921,739	\$	1,012,720
Liabilities, Redeemable Convertible Preferred Stock and	<u> </u>	2,721,737	<u> </u>	1,012,720
Stockholders' Equity (Deficit)				
Current liabilities:				
Accounts payable	\$	5,647	\$	8,488
Accrued expenses and other current liabilities		125,315		62,817
Operating lease liabilities, current		19,650		18,092
Deferred revenue, current		638,652		327,058
Total current liabilities		789,264		416,455
Operating lease liabilities, non-current		184,887		193,175
Deferred revenue, non-current		4,194		2,907
Other liabilities		6,923		8,466
Total liabilities		985,268	_	621,003
Commitments and contingencies (Note 9)				
Redeemable convertible preferred stock:				
Redeemable convertible preferred stock; \$0.0001 par value per share; zero and 169,921,272 shares authorized as of January 31, 2021 and 2020, respectively; zero and 169,921,272 shares issued and outstanding as of January 31, 2021 and 2020, respectively; aggregate liquidation preference of zero and \$935,389 as of January 31, 2021 and 2020, respectively.		_		936,474
Stockholders' equity (deficit):				750,474
Preferred stock; \$0.0001 par value per share; 200,000,000 and zero shares authorized as of January 31, 2021 and 2020, respectively; zero shares issued and outstanding as of January 31, 2021 and 2020		_		_
Class A common stock; \$0.0001 par value per share; 2,500,000,000 and 2,000 shares authorized as of January 31, 2021 and 2020, respectively; 111,374,416 and zero shares issued and outstanding as of January 31, 2021 and 2020, respectively		11		_
Class B common stock; \$0.0001 par value per share; 355,000,000 and 312,000,000 shares authorized as of January 31, 2021 and 2020, respectively; 176,543,188 and 55,452,421 shares issued and outstanding as of January 31, 2021 and 2020, respectively		17		6

	January 31, 2021	<b>January 31, 2020</b>
Additional paid-in capital	6,175,425	155,340
Accumulated other comprehensive income	439	216
Accumulated deficit	(1,239,421)	(700,319)
Total stockholders' equity (deficit)	4,936,471	(544,757)
Total liabilities, redeemable convertible preferred stock and stockholders' equity (deficit)	\$ 5,921,739	\$ 1,012,720

# SNOWFLAKE INC. CONSOLIDATED STATEMENTS OF OPERATIONS

(in thousands, except share and per share data)

Fiscal Year Ended January 31, 2021 2020 2019 Revenue 592,049 264,748 \$ 96,666 Cost of revenue 242,588 116,557 51,753 Gross profit 349,461 148,191 44,913 Operating expenses: Sales and marketing 479,317 293,577 125,642 Research and development 237,946 105,160 68,681 General and administrative 107,542 36,055 176,135 Total operating expenses 893,398 506,279 230,378 Operating loss. (543,937)(358,088)(185,465)Interest income 7,507 11,551 8,759 Other expense, net (502)(610)(1,005)Loss before income taxes. (537,040)(347,542)(177,208)Provision for income taxes. 2,062 993 820 (348,535) \$ (539,102) \$ (178,028)Net loss per share attributable to Class A and Class B common stockholders – basic and diluted. (3.81) \$ (7.77) \$ (4.67)Weighted-average shares used in computing net loss per share attributable to Class A and Class B common stockholders – basic and diluted 141,613,196

# SNOWFLAKE INC. CONSOLIDATED STATEMENTS OF COMPREHENSIVE LOSS

(in thousands)

	Fiscal Year Ended January 31,					
		2021		2020		2019
Net loss	\$	(539,102)	\$	(348,535)	\$	(178,028)
Other comprehensive income:						
Foreign currency translation adjustments		118		<u> </u>		_
Increase in net unrealized gains on investments, net of tax		105		200		40
Comprehensive loss	\$	(538,879)	\$	(348,335)	\$	(177,988)

# SNOWFLAKE INC. CONSOLIDATED STATEMENTS OF REDEEMABLE CONVERTIBLE PREFERRED STOCK AND STOCKHOLDERS' EQUITY (DEFICIT)

data)
share
and per s
share
except
ousands,
n th
$\Xi$

	Redeemable Conve	Convertible Preferred Stock	Class A and Class B Common Stock	Class B Stock	Additional	Accumulated Other	,	Total
	Shares	Amount	Shares	Amount	Capital	Income (Loss)	Deficit	Equity (Deficit)
BALANCE—February 1, 2018	138,947,468	\$ 472,626	45,327,678	\$ 5	\$ 11,863	\$ (24)	\$ (143,736)	\$ (131,892)
Effect of adoption of ASU 2018-17	I	ı	I	1	377	I	(377)	
Issuance of Series E redeemable convertible preferred stock at \$7.4617 per share	134,018	1,000	I	I	I	I	ı	I
Issuance of Series F redeemable convertible preferred stock at \$14.96125 per share, net of issuance costs of \$53	29,227,556	437,227	I	I	I	I	I	l
Issuance of common stock upon exercise of stock options	1	1	5,292,551	1	2,263	1	1	2,264
Repurchases and retirement of common stock in connection with issuer tender offers.	I	ı	(6,010,592)	(1)	I	I	(29,643)	(29,644)
Issuance of restricted common stock	1		950,000			I		
Vesting of early exercised stock options and restricted common stock	I	ı	I	1	1,807	I	1	1,807
Stock-based compensation.	1	1	1	1	22,986	I	1	22,986
Other comprehensive income	I	I	I	1	I	40		40
Net loss	-	1				1	(178,028)	(178,028)
BALANCE—January 31, 2019	168,309,042	910,853	45,559,637	5	39,296	16	(351,784)	(312,467)
Issuance of Series F redeemable convertible preferred stock at \$14.96125 per share.	1,612,230	24,121	I	1	I	I	I	I
Issuance of common stock upon exercise of stock options	I	ı	9,735,006	1	27,525	I	1	27,526
Repurchase of early exercised stock options and restricted common stock	1	I	(520,557)	1	1	I	1	1
Vesting of early exercised stock options and restricted common stock	I	ı	I	I	5,791	I		5,791
Issuance of restricted stock	1	1	16,700	1	1	I	1	I
Issuance of common stock in connection with an acquisition	I	I	661,635	1	4,749	I		4,749
Stock-based compensation	1	1,500	1	1	979,77	I	1	676,77
Other comprehensive income	I	I	I	1	I	200		200
Net loss	I	1	1	1	1	I	(348,535)	(348,535)
BALANCE—January 31, 2020	169,921,272	936,474	55,452,421	9	155,340	216	(700,319)	(544,757)
Issuance of Series G-1 and Series G-2 redeemable convertible preferred stock at \$38.77 per share, net of issuance costs of \$230.	12,349,827	478,573	I	I	I	I	I	I
Conversion of redeemable convertible preferred stock to common stock upon initial public offering	(182,271,099)	(1,415,047)	182,271,099	18	1,415,029	I	I	1,415,047
Issuance of common stock upon initial public offering and private placements, net of underwriting discounts.	I	ı	36,366,666	4	4,242,280	I	I	4,242,284
Issuance of common stock upon exercise of stock options	1		13,798,741		53,671	l		53,671
Exercise of common stock warrants	1	1	32,241	1	1	I	1	
Repurchase of early exercised stock options and restricted common stock			(40,000)					
Vesting of early exercised stock options and restricted common stock	1	1	1	1	5,592	I	1	5,592
Vesting of restricted stock units.			36,436					
Stock-based compensation	I	I	I	I	303,513	I	1	303,513
Other comprehensive income	I	I	I	I	I	223		223
Net loss.		1			1		(539,102)	(539,102)
BALANCE—January 31, 2021			287,917,604	28	\$ 6,175,425	\$ 439	\$ (1,239,421)	\$ 4,936,471

# SNOWFLAKE INC. CONSOLIDATED STATEMENTS OF CASH FLOWS

(in thousands)

		Fiscal Yea	ar Ended January 3	1,
		2021	2020	2019
Cash flows from operating activities:	,			
Net loss	. \$	(539,102) \$	(348,535) \$	(178,028)
Adjustments to reconcile net loss to net cash used in operating activities:				
Depreciation and amortization		9,826	3,522	1,362
Non-cash operating lease costs		33,475	27,712	3,172
Amortization of deferred commissions.		28,841	16,986	5,674
Stock-based compensation, net of amounts capitalized.		301,441	78,399	22,409
Net amortization (accretion) of premiums (discounts) on investments		8,630	(5,459)	(5,011)
Other		4,580	1,476	221
Changes in operating assets and liabilities, net of effect of acquisitions:				
Accounts receivable		(116,289)	(116,869)	(51,421)
Deferred commissions		(51,444)	(68,595)	(36,344)
Prepaid expenses and other assets		(62,349)	(10,811)	(9,091)
Accounts payable		(2,878)	1,116	5,170
Accrued expenses and other liabilities		58,252	34,994	20,811
Operating lease liabilities		(31,281)	(13,455)	(2,537)
Deferred revenue		312,881	222,961	79,631
Net cash used in operating activities		(45,417)	(176,558)	(143,982)
Cash flows from investing activities:				
Purchases of property and equipment		(35,037)	(18,583)	(2,058)
Capitalized internal-use software development costs		(5,293)	(4,265)	(1,958)
Cash paid for acquisitions, net of cash acquired		(6,035)	(6,314)	_
Purchases of intangible assets		(8,374)	_	_
Purchases of investments.		(4,859,852)	(622,854)	(738,383)
Sales of investments		177,070	14,087	_
Maturities and redemptions of investments		700,876	776,424	379,757
Net cash (used in) provided by investing activities		(4,036,645)	138,495	(362,642)
Cash flows from financing activities:				
Proceeds from issuance of redeemable convertible preferred stock, net of issuance costs		478,573	24,121	438,227
Proceeds from initial public offering and private placements, net of underwriting discounts.		4,242,284	_	_
Proceeds from early exercised stock options		159	6,213	2,754
Proceeds from exercise of stock options		53,378	27,526	2,264
Proceeds from repayments of a nonrecourse promissory note		2,090	_	_
Repurchases of common stock in connection with issuer tender offers		_	_	(29,644)
Repurchases of early exercised stock options and restricted common stock		(30)	(391)	_
Payments of deferred purchase consideration for acquisitions		(1,164)	<u> </u>	
Net cash provided by financing activities		4,775,290	57,469	413,601

	Fiscal Year Ended January 31,					31,
		2021		2020		2019
Effect of exchange rate changes on cash, cash equivalents and restricted cash.		(11)		_		_
Net increase (decrease) in cash, cash equivalents and restricted cash.		693,217		19,406		(93,023)
Cash, cash equivalents and restricted cash—Beginning of period		141,976		122,570		215,593
Cash, cash equivalents and restricted cash—End of period	\$	835,193	\$	141,976	\$	122,570
Supplemental disclosures of cash flow information:						
Cash paid for income taxes	\$	1,195	\$	1,428	\$	235
Supplemental disclosures of non-cash investing and financing activities:						
Property and equipment included in accounts payable and accrued expenses.	\$	6,941	\$	589	\$	1,072
Stock-based compensation included in capitalized software development costs	\$	2,072	\$	1,080	\$	577
Vesting of early exercised stock options and restricted common stock	\$	3,502	\$	5,791	\$	1,807
Deferred purchase consideration for acquisitions	\$	1,065	\$	1,164	\$	_
Equity consideration in connection with an acquisition		_	\$	4,749	\$	
Reconciliation of cash, cash equivalents and restricted cash:						
Cash and cash equivalents	\$	820,177	\$	127,206	\$	116,541
Restricted cash – included in other assets and prepaid expenses and other current assets		15,016		14,770		6,029
Total cash, cash equivalents and restricted cash	\$	835,193	\$	141,976	\$	122,570

# SNOWFLAKE INC. NOTES TO CONSOLIDATED FINANCIAL STATEMENTS

### 1. Organization and Description of Business

### **Description of Business**

Snowflake Inc. (Snowflake or the Company) provides a cloud-based data platform, which enables customers to consolidate data to drive meaningful business insights, build data-driven applications, and share data. The Company provides its platform through a customer-centric, consumption-based business model, only charging customers for the resources they use. Through its platform, the Company delivers the Data Cloud, an ecosystem where Snowflake customers, partners, data providers, and data consumers can break down data silos and derive value from rapidly growing data sets in secure, governed, and compliant ways. Snowflake was incorporated in the state of Delaware on July 23, 2012.

### Initial Public Offering and Private Placements

In September 2020, the Company completed its initial public offering (IPO), in which the Company issued and sold 32,200,000 shares of its Class A common stock at \$120.00 per share, including 4,200,000 shares issued upon the exercise of the underwriters' option to purchase additional shares. The Company received net proceeds of \$3.7 billion after deducting underwriting discounts. In connection with the IPO:

- all 182,271,099 shares of the Company's outstanding redeemable convertible preferred stock automatically converted into an equivalent number of shares of Class B common stock on a one-to-one basis; and
- Salesforce Ventures LLC and Berkshire Hathaway Inc. each purchased 2,083,333 shares of the Company's Class A common stock at \$120.00 per share in concurrent private placements that closed immediately subsequent to the closing of the IPO. The Company received aggregate proceeds of \$500.0 million in these concurrent private placements and did not pay underwriting discounts with respect to the shares of Class A common stock that were sold in these private placements.

Prior to the IPO, deferred offering costs, which consist of direct incremental legal, accounting, and consulting fees relating to the IPO, were capitalized in other assets on the consolidated balance sheets. These deferred offering costs, net of reimbursement received from the underwriters upon completion of the IPO, were not material. There were no material deferred offering costs recorded as of January 31, 2020.

### 2. Basis of Presentation and Summary of Significant Accounting Policies

### Fiscal Year

The Company's fiscal year ends on January 31. For example, references to fiscal 2021 refer to the fiscal year ended January 31, 2021.

### **Basis of Presentation**

The accompanying consolidated financial statements have been prepared in accordance with accounting principles generally accepted in the United States of America (GAAP).

### **Principles of Consolidation**

The consolidated financial statements include the accounts of Snowflake Inc. and its wholly-owned subsidiaries. All intercompany transactions and balances have been eliminated in consolidation.

### Stock Split

In November 2018, a 2-for-1 forward stock split of the Company's then-outstanding common stock and redeemable convertible preferred stock was effected without any change in the par value per share. All information related to the Company's common stock, redeemable convertible preferred stock, and stock awards has been retroactively adjusted to give effect to the 2-for-1 forward stock split.

### Segment Information

The Company has a single operating and reportable segment. The Company's chief operating decision maker is its Chief Executive Officer, who reviews financial information presented on a consolidated basis for purposes of making operating decisions, assessing financial performance, and allocating resources. For information regarding the Company's long-lived assets and revenue by geographic area, see Note 14.

### Use of Estimates

The preparation of consolidated financial statements in conformity with GAAP requires management to make estimates and assumptions that affect the amounts reported in the consolidated financial statements and accompanying notes. Such estimates include, but are not limited to, stand-alone selling prices (SSP) for each distinct performance obligation, internal-use software development costs, expected period of benefit for deferred commissions, the useful lives of long-lived assets, the carrying value of operating lease right-of-use assets, valuation of the Company's common stock prior to the IPO, stock-based compensation, and accounting for income taxes.

The Company bases its estimates on historical experience and also on assumptions that management considers reasonable. The Company assesses these estimates on a regular basis; however, actual results could differ from these estimates.

The World Health Organization declared in March 2020 that the outbreak of the coronavirus disease (COVID-19) constituted a pandemic. The COVID-19 pandemic has caused general business disruption worldwide beginning in January 2020. While the Company has experienced, and may continue to experience an adverse impact on certain parts of its business as a result of governmental restrictions and other measures to mitigate the spread of COVID-19, including a lengthening in the sales cycle for some prospective customers and delays in the delivery of professional services and trainings to customers, the Company's results of operations, cash flows, and financial condition have not been adversely impacted in the fiscal year ended January 31, 2021. However, if the Company's customers or partners experience downturns or uncertainty in their own business operations or revenue resulting from the spread or resurgence of COVID-19, they may decrease or delay their spending, request pricing discounts, or seek renegotiations of their contracts, any of which may result in decreased revenue and cash receipts for the Company in future periods. In addition, the Company may experience customer losses, including due to bankruptcy or customers ceasing operations, which may result in an inability to collect accounts receivable from these customers. The full extent to which the COVID-19 pandemic, including any new strains or mutations, will directly or indirectly impact the Company's business, results of operations, cash flows, and financial condition will depend on future developments that are highly uncertain and cannot be accurately predicted. In addition, in response to the spread of COVID-19, the Company has required virtually all of its employees to work remotely to minimize the risk of the virus to the employees and the communities in which it operates, and may take further actions as may be required by government authorities or that it determines are in the best interests of its employees, customers, and business partners.

Given the uncertainty regarding the length, severity, and ability to combat the COVID-19 pandemic, the Company cannot reasonably estimate the impact on its future results of operations, cash flows, or financial condition. As of the date of issuance of the consolidated financial statements, the Company is not aware of any specific event or circumstance that would require it to update its estimates, its judgments, or the carrying value of its assets or liabilities. These estimates may change as new events occur and additional information is obtained, and are recognized in the consolidated financial statements as soon as they become known. Actual results could differ from those estimates, and any such differences may be material to the Company's consolidated financial statements.

### Foreign Currency

The reporting currency of the Company is the United States dollar. The functional currency of the Company's foreign subsidiaries is the U.S. dollar or the Euro. Assets and liabilities are translated into U.S. dollars at period-end exchange rates. Revenue and expenses are translated at the average exchange rates during the period. Equity transactions are translated using historical exchange rates. The resulting translation adjustments are recorded in accumulated other comprehensive income (loss) as a component of stockholders' equity (deficit). Foreign currency transaction gains and losses are recognized in other income (expense), net in the consolidated statements of operations, and have not been material for any of the periods presented.

### Revenue Recognition

The Company accounts for revenue in accordance with Accounting Standards Codification (ASC) Topic 606, *Revenue From Contracts With Customers* (ASC 606) for all periods presented.

The Company delivers its platform over the internet as a service. Customers choose to consume the platform under either capacity arrangements, in which customers commit to a certain amount of consumption at specified prices, or under on-demand arrangements, in which the Company charges for use of the platform monthly in arrears. Under capacity arrangements, from which a majority of revenue is derived, the Company typically bills its customers annually in advance of their consumption. Revenue from on-demand arrangements typically relates to initial consumption as part of customer onboarding and, to a lesser extent, overage consumption beyond a customer's contracted usage amount or following the expiration of a customer's contract. Revenue from on-demand arrangements represented 4%, 4%, and 5% of the Company's revenue for the fiscal years ended January 31, 2021, 2020 and 2019, respectively. The Company recognizes revenue as customers consume compute, storage, and data transfer resources under either of these arrangements. In limited instances, customers pay an annual deployment fee to gain access to a dedicated instance of a virtual private deployment. Deployment fees are recognized ratably over the contract term.

Customers do not have the contractual right to take possession of the Company's platform. Pricing for the platform includes embedded support services, data backup and disaster recovery services, as well as future updates, when and if available, offered during the contract term.

Customer contracts for capacity typically have a term of one to four years. To the extent customers enter into such contracts and either consume the platform in excess of their capacity commitments or continue to use the platform after expiration of the contract term, they are charged for their incremental consumption. In many cases, customer contracts permit customers to roll over any unused capacity to a subsequent order, generally on the purchase of additional capacity. Customer contracts are generally non-cancelable during the contract term, although customers can terminate for breach if the Company materially fails to perform. For those customers who do not have a capacity arrangement, the Company's on-demand arrangements generally have a monthly stated contract term and can be terminated at any time by either the customer or the Company.

For storage resources, consumption for a given customer is based on the average terabytes per month of all of such customer's data stored in the platform. For compute resources, consumption is based on the type of compute resource used and the duration of use or, for some features, the volume of data processed. For data transfer resources, consumption is based on terabytes of data transferred, the public cloud provider used, and the region to and from which the transfer is executed.

The Company's revenue also includes professional services and other revenue, which consists of consulting, onsite technical solution services, and training related to the platform. Professional services revenue is recognized over time based on input measures, including time and materials costs incurred relative to total costs, with consideration given to output measures, such as contract deliverables, when applicable. Other revenue consists of fees from customer training delivered on-site or through publicly available classes. Professional services and other revenue represented 6%, 5%, and 1% of the Company's revenue for the fiscal years ended January 31, 2021, 2020 and 2019, respectively. The Company determines revenue recognition in accordance with ASC 606 through the following five steps:

- 1) Identify the contract with a customer. The Company considers the terms and conditions of the contracts and the Company's customary business practices in identifying its contracts under ASC 606. The Company determines it has a contract with a customer when the contract has been approved by both parties, it can identify each party's rights regarding the services to be transferred and the payment terms for the services, it has determined the customer to have the ability and intent to pay, and the contract has commercial substance. At contract inception, the Company evaluates whether two or more contracts should be combined and accounted for as a single contract and whether the combined or single contract includes more than one performance obligation. The Company applies judgment in determining the customer's ability and intent to pay, which is based on a variety of factors, including the customer's payment history or, in the case of a new customer, credit and financial information pertaining to the customer.
- 2) Identify the performance obligations in the contract. Performance obligations promised in a contract are identified based on the services that will be transferred to the customer that are both capable of being distinct, whereby the customer can benefit from the service either on its own or together with other resources that are readily available from third parties or from the Company, and are distinct in the context of the contract, whereby the transfer of the services is separately identifiable from other promises in the contract. The Company treats consumption of its platform for compute, storage, and data transfer resources as one single performance obligation because they are consumed by customers as a single, integrated offering. The Company does not make any one of these resources available for consumption without the others. Instead, each of compute, storage, and data transfer work together to drive consumption on the Company's platform. The Company treats its virtual private deployments for customers, professional services, on-site technical solution services, and training each as a separate and distinct performance obligation. Some customers have negotiated an option to purchase additional capacity at a stated discount. These options generally do not provide a material right as they are priced at the Company's SSP, as described below, as the stated discounts are not incremental to the range of discounts typically given.
- 3) Determine the transaction price. The transaction price is determined based on the consideration the Company expects to receive in exchange for transferring services to the customer. Variable consideration is included in the transaction price if, in the Company's judgment, it is probable that a significant future reversal of cumulative revenue recognized under the contract will not occur. Variable consideration is estimated based on expected value, primarily relying on the Company's history. In certain situations, the Company may also use the most likely amount as the basis of its estimate. None of the Company's contracts contain a significant financing component. Revenue is recognized net of any taxes collected from customers, which are subsequently remitted to governmental entities (e.g., sales and other indirect taxes).
- 4) Allocate the transaction price to performance obligations in the contract. If the contract contains a single performance obligation, the entire transaction price is allocated to the single performance obligation. Contracts that contain multiple performance obligations require an allocation of the transaction price to each performance obligation based on a relative SSP. The determination of a relative SSP for each distinct performance obligation requires judgment. The Company determines SSP for performance obligations based on an observable standalone selling price when it is available, as well as other factors, including the overall pricing objectives, which take into consideration market conditions and customer-specific factors, including a review of internal discounting tables, the services being sold, the volume of capacity commitments, and other factors. The observable standalone selling price is established based on the price at which products and services are sold separately. If an SSP is not observable through past transactions, the Company estimates it using available information including, but not limited to, market data and other observable inputs.
- 5) Recognize revenue when or as the Company satisfies a performance obligation. Revenue is recognized at the time the related performance obligation is satisfied by transferring the promised service to a customer. Revenue is recognized when control of the services is transferred to the customers, in an amount that reflects the consideration that the Company expects to receive in exchange for those services. The Company determined an output method to be the most appropriate measure of progress because it most faithfully represents when the value of the services is simultaneously received and consumed by the customer, and control is transferred. Virtual private deployment fees are recognized ratably over the term of the deployment as the deployment service represents a stand-ready performance obligation provided throughout the deployment term.

	Fiscal Year Ended January 31,					
	2021			2020		2019
Product revenue	\$	553,794	\$	252,229	\$	95,683
Professional services and other revenue		38,255		12,519		983
Total	\$	592,049	\$	264,748	\$	96,666

### Allocation of Overhead Costs

Overhead costs that are not substantially dedicated for use by a specific functional group are allocated based on headcount. Such costs include costs associated with office facilities, depreciation of property and equipment, and information technology (IT) related personnel and other expenses, such as software and subscription services.

### Cost of Revenue

Cost of revenue consists primarily of third-party (i) cloud infrastructure expenses incurred in connection with the customers' use of the Snowflake platform and deploying and maintaining the platform on public clouds, including different regional deployments, (ii) personnel-related costs associated with the Company's customer support team, engineering team that is responsible for maintaining the Company's service availability and security of its platform, and professional services and training departments, including salaries, benefits, bonuses, and stock-based compensation, and (iii) costs of contracted third-party partners for professional services. Cost of revenue also includes amortization of internal-use software development costs, amortization of acquired developed technology intangible assets, expenses associated with software and subscription services dedicated for use by the Company's customer support team and engineering team responsible for maintaining the Company's service, and allocated overhead.

### Research and Development Costs

Research and development costs are expensed as incurred, unless they qualify as internal-use software development costs. Research and development expenses consist primarily of personnel-related expenses associated with the Company's research and development staff, including salaries, benefits, bonuses, and stock-based compensation. Research and development expenses also include contractor or professional services fees, third-party cloud infrastructure expenses incurred in developing the Company's platform, computer equipment, software and subscription services dedicated for use by the Company's research and development organization, and allocated overhead.

### Advertising Costs

Advertising costs are expensed as incurred and are included in sales and marketing expenses in the consolidated statements of operations. These costs were \$41.0 million, \$29.7 million, and \$10.9 million for the fiscal years ended January 31, 2021, 2020 and 2019, respectively.

### Income Taxes

The Company is subject to income taxes in the United States and numerous foreign jurisdictions. Significant judgment is required in determining its provision for income taxes and deferred tax assets and liabilities, including evaluating uncertainties in the application of accounting principles and complex tax laws.

The Company records a provision for income taxes for the anticipated tax consequences of the reported results of operations using the asset and liability method. Under this method, the Company recognizes deferred tax assets and liabilities for the expected future tax consequences of temporary differences between the carrying amounts for financial reporting purposes and the tax bases of assets and liabilities, as well as for loss and tax credit carryforwards. The deferred assets and liabilities are measured using the statutorily enacted tax rates anticipated to be in effect when those tax assets and liabilities are expected to be realized or settled. The effect on deferred tax assets and liabilities of a change in tax rates is recognized in the period that includes the enactment date.

A valuation allowance is established if, based upon the available evidence, it is more likely than not that some or all of the deferred tax assets will not be realized. The Company considers all available evidence, both positive and negative, including historical levels of income, expectations and risks associated with estimates of future taxable income in assessing the need for a valuation allowance.

The Company's tax positions are subject to income tax audits by multiple tax jurisdictions throughout the world. The Company recognizes the tax benefit of an uncertain tax position only if it is more likely than not the position will be sustainable upon examination by the taxing authority, including resolution of any related appeals or litigation processes. This evaluation is based on all available evidence and assumes that the tax authorities have full knowledge of all relevant information concerning the tax position. The tax benefit recognized is measured as the largest amount of benefit which is more likely than not (greater than 50% likely) to be realized upon ultimate settlement with the taxing authority. The Company recognizes interest accrued and penalties related to unrecognized tax benefits in income tax expense. The Company makes adjustments to these reserves in accordance with the income tax guidance when facts and circumstances change, such as the closing of a tax audit or the refinement of an estimate. To the extent that the final tax outcome of these matters is different from the amounts recorded, such differences may affect the provision for income taxes in the period in which such determination is made and could have a material impact on the Company's financial condition and operating results.

### **Stock-Based Compensation**

The Company measures and recognizes compensation expense for all stock-based awards, including stock options, restricted stock awards, restricted stock units (RSUs) granted to employees, directors, and non-employees, and stock purchase rights granted under the Employee Stock Purchase Plan (ESPP Rights) to employees, based on the estimated fair value of the awards on the date of grant. The fair value of each stock option granted and ESPP Right is estimated using the Black-Scholes option-pricing model. The determination of the grant-date fair value using an option-pricing model is affected by the estimated fair value of the Company's common stock as well as assumptions regarding a number of other complex and subjective variables. These variables include expected stock price volatility over an expected term, actual and projected employee stock option exercise behaviors, the risk-free interest rate for an expected term, and expected dividends. The fair value of each RSU is based on the fair value of the Company's common stock on the date of grant.

Stock-based compensation is generally recognized on a straight-line basis over the requisite service period. The Company also grants certain awards that have performance-based vesting conditions. Stock-based compensation expense for such awards is recognized using an accelerated attribution method from the time it is deemed probable that the vesting condition will be met through the time the service-based vesting condition has been achieved. If an award contains a provision whereby vesting is accelerated upon a change in control, the Company recognizes stock-based compensation expense on a straight-line basis, as a change in control is considered to be outside of the Company's control and is not considered probable until it occurs. Forfeitures are accounted for in the period in which they occur.

### Net Loss Per Share Attributable to Class A and Class B Common Stockholders

Basic and diluted net loss per share attributable to common stockholders is computed in conformity with the two-class method required for participating securities. Prior to the automatic conversion of all of its redeemable convertible preferred stock outstanding into Class B common stock upon the completion of the IPO, the Company considered all series of its redeemable convertible preferred stock and unvested common stock to be participating securities as the holders of such stock have the right to receive nonforfeitable dividends on a pari passu basis in the event that a dividend is paid on common stock. Under the two-class method, the net loss attributable to common stockholders is not allocated to the redeemable convertible preferred stock as the preferred stockholders do not have a contractual obligation to share in the Company's losses.

Basic net loss per share is computed by dividing net loss attributable to common stockholders by the weighted-average number of shares of common stock outstanding during the period. Diluted net loss per share is computed by giving effect to all potentially dilutive common stock equivalents to the extent they are dilutive. For purposes of this calculation, redeemable convertible preferred stock, stock options, restricted stock awards, RSUs, ESPP, early exercised stock options, and common stock warrants are considered to be common stock equivalents but have been excluded from the calculation of diluted net loss per share attributable to common stockholders as their effect is anti-dilutive for all periods presented.

The rights, including the liquidation and dividend rights, of the holders of Class A and Class B common stock are identical, except with respect to voting, converting, and transfer rights. As the liquidation and dividend rights are identical, the undistributed earnings are allocated on a proportionate basis to each class of common stock and the resulting basic and diluted net loss per share attributable to common stockholders are, therefore, the same for both Class A and Class B common stock on both individual and combined basis.

### Cash and Cash Equivalents

The Company considers all highly liquid investments with original or remaining maturities of three months or less when purchased to be cash equivalents.

### Restricted Cash

Restricted cash primarily consists of collateralized letters of credit established in connection with lease agreements for the Company's facilities. Restricted cash is included in current assets for leases that expire within one year and is included in non-current assets for leases that expire more than one year from the balance sheet date.

### Investments

The Company's investments in marketable debt securities have been classified and accounted for as available-for-sale and are recorded at estimated fair value. The Company classifies its marketable debt securities as either short-term or long-term at each balance sheet based on each instrument's underlying contractual maturity date. Short-term investments are investments with original maturities of less than one year when purchased. Unrealized gains and losses for available-for-sale securities are included in accumulated other comprehensive income (loss). The Company evaluates its investments to assess whether those with unrealized loss positions are other than temporarily impaired, and considers impairments to be other than temporary if they are related to deterioration in credit risk or if it is more likely than not that the Company will sell the securities before the recovery of their cost basis. If the Company does not intend to sell a security and it is not more likely than not that it will be required to sell the security before recovery, the unrealized loss is separated into an amount representing the credit loss, which is recognized in other income (expense), net, and the amount related to all other factors, which is recorded in accumulated other comprehensive income (loss). Realized gains and losses and declines in value judged to be other than temporary are determined based on the specific identification method and are reported in other income (expense), net in the consolidated statements of operations.

### Strategic Investments

The Company's strategic investments consist of non-marketable debt and equity investments in privately-held companies in which the Company does not have a controlling interest or significant influence. The Company's non-marketable equity securities are recorded at cost and adjusted for observable transactions for same or similar investments of the same issuer (refer to as the measurement alternative) or impairment. The Company's debt investments in privately-held companies are classified as available-for-sale and are recorded at their estimated fair value with changes in fair value recorded through accumulated other comprehensive income (loss).

Strategic investments are subject to periodic impairment analysis, which would involve an assessment of both qualitative and quantitative factors, including the investee's financial metrics, market acceptance of the investee's product or technology, and the rate at which the investee is using its cash. If the investment is considered impaired, the Company recognizes an impairment through other income (expense), net in the consolidated statements of operations and establishes a new carrying value for the investment.

### Concentration of Credit Risk

Financial instruments that potentially subject the Company to credit risk primarily consist of cash, cash equivalents, investments, restricted cash, and accounts receivable. The Company maintains its cash, cash equivalents, investments, and restricted cash with high-quality financial institutions with investment-grade ratings. For accounts receivable, the Company is exposed to credit risk in the event of nonpayment by customers to the extent of the amounts recorded on the consolidated balance sheets.

For purposes of assessing concentration of credit risk and significant customers, a group of customers under common control or customers that are affiliates of each other are regarded as a single customer. The Company's significant customers that represented 10% or more of revenue for the periods presented were as follows:

		Revenue	
_	Fiscal	Year Ended Januar	ry 31,
_	2021	2020	2019
Customer A	*	11%	17%

Less than 10%

As of January 31, 2021 and 2020, there were no customers that represented 10% or more of the Company's accounts receivable, net balance.

### Fair Value of Financial Instruments

The Company accounts for certain of its financial assets at fair value. Fair value is defined as the price that would be received to sell an asset or paid to transfer a liability (an exit price) in an orderly transaction between market participants at the reporting date. The accounting guidance establishes a three-tiered hierarchy, which prioritizes the inputs used in the valuation methodologies in measuring fair value as follows:

**Level 1 Inputs:** Unadjusted quoted prices in active markets for identical assets or liabilities accessible to the reporting entity at the measurement date.

**Level 2 Inputs:** Other than quoted prices included in Level 1 inputs that are observable for the asset or liability, either directly or indirectly, for substantially the full term of the asset or liability.

**Level 3 Inputs:** Unobservable inputs for the asset or liability used to measure fair value to the extent that observable inputs are not available, thereby allowing for situations in which there is little, if any, market activity for the asset or liability at the measurement date.

The carrying amounts reflected in the consolidated balance sheets for accounts receivable, and accounts payable approximate their respective fair values due to the short maturities of those instruments. Available-for-sale debt securities are recorded at fair value on the consolidated balance sheets.

### Accounts Receivable

Accounts receivable includes billed and unbilled receivables, net of allowance of doubtful accounts. Trade accounts receivable are recorded at invoiced amounts and do not bear interest. The expectation of collectability is based on a review of credit profiles of customers, contractual terms and conditions, current economic trends, and historical payment experience. The Company regularly reviews the adequacy of the allowance for doubtful accounts by considering the age of each outstanding invoice and the collection history of each customer to determine the appropriate amount of allowance for doubtful accounts. Accounts receivable deemed uncollectible are charged against the allowance for doubtful accounts when identified. Allowance for doubtful accounts was \$2.6 million and \$1.3 million as of January 31, 2021 and 2020, respectively.

Unbilled accounts receivable represents revenue recognized on contracts for which billings have not yet been presented to customers largely due to overage and on-demand capacity usage, as well as time-and-materials billed in arrears. The unbilled accounts receivable balance is due within one year. As of January 31, 2021 and 2020, unbilled accounts receivable of \$1.8 million and \$2.0 million, respectively, was included in accounts receivable, net on the consolidated balance sheets.

### Internal-Use Software Development Costs

The Company capitalizes qualifying internal-use software development costs related to its cloud platform. The costs consist of personnel costs (including related benefits and stock-based compensation) that are incurred during the application development stage. Capitalization of costs begins when two criteria are met: (1) the preliminary project stage is completed, and (2) it is probable that the software will be completed and used for its intended function. Capitalization ceases when the software is substantially complete and ready for its intended use, including the completion of all significant testing. Costs related to preliminary project activities and post-implementation operating activities are expensed as incurred.

Capitalized costs are included in property and equipment, net on the consolidated balance sheets. These costs are amortized over the estimated useful life of the software, which is three years, on a straight-line basis, which represents the manner in which the expected benefit will be derived. The amortization of costs related to the platform applications is primarily included in cost of revenue in the consolidated statements of operations.

### Property and Equipment, Net

Property and equipment, net is stated at cost less accumulated depreciation and amortization. Depreciation is computed using the straight-line method over the estimated useful life of the related asset, ranging from generally three to seven years. Leasehold improvements are amortized over the shorter of estimated useful life or the remaining lease term. Expenses that improve an asset or extend its remaining useful life are capitalized. Costs of maintenance or repairs that do not extend the lives of the respective assets are charged to expenses as incurred.

### **Deferred Commissions**

Sales commissions tied to new customer or customer expansion contracts earned by the Company's sales force and the associated payroll taxes and fringe benefits, and certain referral fees earned by third parties, are considered incremental and recoverable costs of obtaining a contract with a customer. These incremental costs are deferred and then amortized over a period of benefit that is determined to be five years. The Company determined the period of benefit by taking into consideration the length of terms in its customer contracts, life of the technology, and other factors. Amounts expected to be recognized within one year of the balance sheet date are recorded as deferred commissions, current, and the remaining portion is recorded as deferred commissions, non-current, on the consolidated balance sheets. Amortization expense is included in sales and marketing expenses in the consolidated statements of operations. As a result of modifications to the Company's sales compensation plan during the fiscal year ended January 31, 2021, a portion of the sales commissions paid to the sales force is earned based on the rate of the customers' consumption of the Company's platform, in addition to a portion of the commissions earned upon the origination of the new customer or customer expansion contract. Sales commissions tied to customers' consumption are not considered incremental costs and are expensed in the same period as they are earned. Deferred commissions are periodically analyzed for impairment. There were no impairment losses relating to the deferred commissions for all periods presented.

### **Business Combinations**

The Company applies a screen test to evaluate if substantially all of the fair value of the gross assets acquired is concentrated in a single identifiable asset or group of similar identifiable assets to determine whether a transaction is accounted for as an asset acquisition or business combination. When the Company acquires a business, the purchase consideration is allocated to the tangible assets acquired, liabilities assumed, and intangible assets acquired based on their estimated respective fair values. The excess of the fair value of purchase consideration over the fair values of these identifiable assets and liabilities is recorded as goodwill. The Company's estimates of fair value are based upon assumptions believed to be reasonable, but which are inherently uncertain and unpredictable, and as a result, actual results may differ from estimates.

### Accounting for Impairment of Long-Lived Assets (Including Goodwill and Intangible Assets)

Long-lived assets with finite lives include property and equipment, capitalized development software costs, and acquired intangible assets. The Company evaluates long-lived assets, including acquired intangible assets and capitalized internal-use software development costs, for impairment whenever events or changes in circumstances indicate that the carrying amount of an asset may not be recoverable. Recoverability of assets held and used is measured by comparison of the carrying amount of an asset or an asset group to estimated undiscounted future net cash flows expected to be generated by the asset or asset group. If the carrying amount of an asset exceeds these estimated future cash flows, an impairment charge is recognized by the amount by which the carrying amount of the assets exceeds the fair value of the asset or asset group.

Goodwill and indefinite-lived intangible assets are not amortized but rather tested for impairment at least annually in the fourth quarter, or more frequently if events or changes in circumstances indicate that impairment may exist. Goodwill impairment is recognized when the quantitative assessment results in the carrying value of the reporting unit exceeding its fair value, in which case an impairment charge is recorded to goodwill to the extent the carrying value exceeds the fair value, limited to the amount of goodwill. The Company did not recognize any impairment of goodwill for all periods presented.

### Leases

The Company determines if an arrangement is or contains a lease at inception by evaluating various factors, including if the contract conveys the right to control the use of an identified asset for a period of time in exchange for consideration and other facts and circumstances. Lease classification is determined at the lease commencement date. Operating leases are included in operating lease right-of-use assets, operating lease liabilities, current, and operating lease liabilities, noncurrent on the consolidated balance sheets. The Company did not have any material finance leases for all periods presented.

Right-of-use assets represent the Company's right to use an underlying asset for the lease term, and lease liabilities represent the Company's obligation to make payments arising from the lease. Operating lease right-of-use assets and liabilities are recognized at the lease commencement date based on the present value of lease payments over the lease term. Lease payments consist primarily of the fixed payments under the arrangement, less any lease incentives. Variable lease payments are expensed as incurred and include certain non-lease components, such as maintenance and other services provided by the lessor to the extent the charges are variable. The Company uses an estimate of its incremental borrowing rate (IBR) based on the information available at the lease commencement date in determining the present value of lease payments, unless the implicit rate is readily determinable. In determining the appropriate IBR, the Company considers various factors, including, but not limited to, its credit rating, the lease term, and the currency in which the arrangement is denominated. For leases that commenced prior to the Company's adoption of ASU 2016-02, *Leases (Topic 842)*, the IBR as of February 1, 2018 was used. The Company's lease terms may include options to extend or terminate the lease when it is reasonably certain that the Company will exercise that option. Lease expense for lease payments is recognized on a straight-line basis over the lease term.

The Company does not separate non-lease components from lease components for its facility asset portfolio. In addition, the Company does not recognize right-of-use assets and lease liabilities for short-term leases, which have a lease term of 12 months or less and do not include an option to purchase the underlying asset that the Company is reasonably certain to exercise. Lease cost for short-term leases is recognized on a straight-line basis over the lease term.

In addition, the Company subleases certain of its unoccupied facilities to third parties. Any impairment to the associated right-of-use assets, leasehold improvements, or other assets as a result of a sublease is recognized in the period the sublease is executed and recorded in the consolidated statements of operations. The Company recognizes sublease income on a straight-line basis over the sublease term. Sublease income is recorded as a reduction to the Company's operating lease costs.

### **Deferred Revenue**

The Company records deferred revenue when the Company receives customer payments in advance of satisfying the performance obligations on the Company's contracts. Capacity arrangements are generally billed and paid in advance of satisfaction of performance obligations, and the Company's on-demand arrangements are billed in arrears generally on a monthly basis. Deferred revenue also includes amounts that have been invoiced but not yet collected, classified as accounts receivable, when the Company has an enforceable right to invoice for capacity arrangements. Deferred revenue relating to the Company's capacity arrangements that have a contractual expiration date of less than 12 months are classified as current. For capacity arrangements that have a contractual expiration date of greater than 12 months, the Company apportions deferred revenue between current and non-current based upon an assumed ratable consumption of these capacity arrangements over the entire term of the arrangement, even though it does not recognize revenue ratably over the term of the contract as customers have flexibility in their consumption and revenue is generally recognized on consumption. In addition, in many cases, the Company's customer contracts also permit customers to roll over any unused capacity to a subsequent order, generally on the purchase of additional capacity. As such, the current or non-current classification of deferred revenue may not reflect the actual timing of revenue recognition.

### Accounting Pronouncements Recently Adopted

In February 2018, the Financial Accounting Standards Board (FASB) issued ASU No. 2018-02, *Income Statement Reporting Comprehensive Income (Topic 220): Reclassification of Certain Tax Effects from Accumulated Other Comprehensive Income*, which permits a company to reclassify the disproportionate income tax effects of the 2017 Tax Cuts and Jobs Act on items within accumulated other comprehensive income to retained earnings. The Company adopted this guidance on February 1, 2019, and the adoption did not have a material impact on the Company's consolidated financial statements.

In June 2018, the FASB issued ASU No. 2018-07, Compensation—Stock Compensation (Topic 718): Improvements to Non-Employee Share-Based Payment Accounting, which expands the scope of Topic 718, to include share-based payments issued to non-employees for goods or services. The new standard supersedes Subtopic 505-50. The Company adopted this guidance effective February 1, 2018 on a modified retrospective basis, and the adoption did not have a material impact on the Company's consolidated financial statements.

In August 2018, the FASB issued ASU No. 2018-13, Fair Value Measurement (Topic 820) Disclosure Framework—Changes to the Disclosure Requirements for Fair Value Measurement, which amends its conceptual framework to improve the effectiveness of disclosures in notes to financial statements. The Company adopted this guidance on February 1, 2019, and the adoption did not have a material impact on the Company's consolidated financial statements.

### Accounting Pronouncements Not Yet Adopted

In June 2016, the FASB issued ASU No. 2016-13, Financial Instruments—Credit Losses (Topic 326): Measurement of Credit Losses on Financial Instruments, which requires a financial asset measured at amortized cost basis to be presented at the net amount expected to be collected, with further clarifications made more recently. For trade receivables, loans, and other financial instruments, the Company will be required to use a forward-looking expected loss model rather than the incurred loss model for recognizing credit losses which reflects losses that are probable. Credit losses relating to available-for-sale debt securities are required to be recorded through an allowance for credit losses rather than as a reduction in the amortized cost basis of the securities. This guidance is effective for the Company for its fiscal year beginning February 1, 2023 and interim periods within that fiscal year, and requires a cumulative effect adjustment to the balance sheet as of the beginning of the first reporting period in which the guidance is effective. Early adoption is permitted. The Company plans to early adopt this guidance effective February 1, 2021 on a modified retrospective basis and does not expect the adoption will have a material impact on its consolidated financial statements.

In August 2018, the FASB issued ASU No. 2018-15, Intangibles—Goodwill and Other—Internal-Use Software (Subtopic 350-40): Customer's Accounting for Implementation Costs Incurred in a Cloud Computing Arrangement that is a Service Contract, which aligns the requirements for capitalizing implementation costs incurred in a hosting arrangement that is a service contract with the requirements for capitalizing implementation costs incurred to develop or obtain internal-use software (and hosting arrangements that include an internal-use software license). The accounting for the service element of a hosting arrangement that is a service contract is not affected by this new guidance. This new guidance is effective for the Company for its fiscal year beginning February 1, 2021 and interim periods within its fiscal year beginning February 1, 2022, and early adoption is permitted. The Company plans to early adopt this guidance effective February 1, 2021 on a prospective basis and does not expect the adoption will have a material impact on its consolidated financial statements.

In December 2019, the FASB issued ASU No. 2019-12, *Income Taxes (Topic 740): Simplifying the Accounting for Income Taxes*, which simplifies the accounting for income taxes by eliminating some exceptions to the general approach in ASC 740, *Income Taxes* in order to reduce cost and complexity of its application. This new guidance is effective for the Company for its fiscal year beginning February 1, 2022 and interim periods within its fiscal year beginning February 1, 2023, and early adoption is permitted. Most amendments within this guidance are required to be applied on a prospective basis, while certain amendments must be applied on a retrospective or modified retrospective basis. The Company plans to early adopt this guidance effective February 1, 2021 and does not expect the adoption will have a material impact on its consolidated financial statements.

### 3. Cash Equivalents and Investments

The following is a summary of the Company's cash equivalents, short-term investments, and long-term investments on the consolidated balance sheets (in thousands):

	<b>January 31, 2021</b>							
		Amortized Cost		Gross Unrealized Gains		Gross Unrealized Losses		Estimated Fair Value
Cash equivalents:								
Money market funds	\$	334,891	\$		\$		\$	334,891
Commercial paper		242,040		2		(5)		242,037
Corporate notes and bonds		58,969		3		(2)		58,970
U.S. government securities		23,700		_		_		23,700
Certificates of deposit		23,500		3				23,503
Total cash equivalents		683,100		8		(7)		683,101
Investments:								
Corporate notes and bonds		2,287,006		628		(481)		2,287,153
U.S. government and agency securities		1,016,059		250		(46)		1,016,263
Commercial paper		711,389		85		(102)		711,372
Certificates of deposit		238,278		97		(1)		238,374
Total investments		4,252,732		1,060		(630)		4,253,162
Total cash equivalents and investments	\$	4,935,832	\$	1,068	\$	(637)	\$	4,936,263

	January 31, 2020					
	Amortized Cost	Gross Unrealized Gains	Gross Unrealized Losses	Estimated Fair Value		
Cash equivalents:						
U.S. government and agency securities	\$ 32,470	\$ 2	\$ —	\$ 32,472		
Money market funds	21,379	<u>—</u>	<u>—</u>	21,379		
Commercial paper	446			446		
Total cash equivalents	54,295	2		54,297		
Investments:						
U.S. government and agency securities	259,738	216	(1)	259,953		
Corporate notes and bonds	30,642	57		30,699		
Commercial paper	17,006	2	_	17,008		
Certificates of deposit	12,592	12		12,604		
Asset-backed securities	10,104	8	. <u> </u>	10,112		
Total investments	330,082	295	(1)	330,376		
Total cash equivalents and investments	\$ 384,377	\$ 297	\$ (1)	\$ 384,673		

As of January 31, 2021, the contractual maturities of the Company's available-for-sale marketable debt securities did not exceed 36 months. The estimated fair values of available-for-sale marketable debt securities, by remaining contractual maturity, are as follows (in thousands):

	Jan	uary 31, 2021
		Estimated Fair Value
Due within 1 year	\$	3,436,097
Due in 1 year to 3 years.		1,165,275
Total	\$	4,601,372

There were no impairments of available-for-sale marketable debt securities considered "other-than-temporary" during each of the fiscal years ended January 31, 2021, 2020, and 2019 as it was more likely than not the Company would hold the securities until maturity or a recovery of the cost basis.

As of each of January 31, 2021 and 2020, the Company had no marketable equity securities on the consolidated balance sheets.

### 4. Fair Value Measurements

The following table presents the fair value hierarchy for the Company's assets measured at fair value on a recurring basis as of January 31, 2021 (in thousands):

	 Level 1	Level 2	Total
Cash equivalents:			
Money market funds	\$ 334,891	\$ _	\$ 334,891
Commercial paper	_	242,037	242,037
Corporate notes and bonds	_	58,970	58,970
U.S. government securities	_	23,700	23,700
Certificates of deposit	_	23,503	23,503
Short-term investments:			
Corporate notes and bonds	_	1,318,573	1,318,573
U.S. government and agency securities	_	829,318	829,318
Commercial paper	_	711,372	711,372
Certificates of deposit	_	228,624	228,624
Long-term investments:			
Corporate notes and bonds	_	968,580	968,580
U.S. government and agency securities	_	186,945	186,945
Certificates of deposit	_	9,750	9,750
Total	\$ 334,891	\$ 4,601,372	\$ 4,936,263

The following table presents the fair value hierarchy for the Company's assets measured at fair value on a recurring basis as of January 31, 2020 (in thousands):

	Level 1	Level 2	Total
Cash equivalents:			
U.S. government and agency securities	\$ —	\$ 32,472	\$ 32,472
Money market funds	21,379	<del>-</del>	21,379
Commercial paper		446	446
Short-term investments:			
U.S. government securities.		245,756	245,756
Corporate notes and bonds	<del></del>	23,674	23,674
Commercial paper		17,008	17,008
Certificates of deposit	_	10,899	10,899
Asset-backed securities		9,507	9,507
Long-term investments:			
U.S. government and agency securities		14,197	14,197
Corporate notes and bonds	_	7,025	7,025
Certificates of deposit		1,705	1,705
Asset-backed securities		605	605
Total	\$ 21,379	\$ 363,294	\$ 384,673

The Company determines the fair value of its security holdings based on pricing from the Company's service providers and market prices from industry-standard independent data providers. Such market prices may be quoted prices in active markets for identical assets (Level 1 inputs) or pricing determined using inputs other than quoted prices that are observable either directly or indirectly (Level 2 inputs), such as yield curve, volatility factors, credit spreads, default rates, loss severity, current market and contractual prices for the underlying instruments or debt, broker and dealer quotes, as well as other relevant economic measures.

The table above does not include the Company's strategic investments in privately-held equity securities, which are recorded at fair value on a non-recurring basis, and Company's strategic investments in privately-held debt securities, which are recorded at fair value on a recurring basis. The estimation of fair value for these investments requires the use of significant unobservable inputs, and as a result, the Company classifies these assets as Level 3 within the fair value hierarchy. For example, the Company's strategic investments in privately-held equity securities are classified within Level 3 in the fair value hierarchy because of the valuation method using the observable transaction price and other unobservable inputs including the volatility, rights and obligations of the securities the Company holds. As of January 31, 2021, non-marketable debt and equity investments of \$0.5 million and \$41.0 million, respectively, were included in other assets on the consolidated balance sheets. The Company did not have any strategic investments as of January 31, 2020.

### 5. Property and Equipment, Net

Property and equipment, net consisted of the following (in thousands):

	Janu	ary 31, 2021	Jan	uary 31, 2020
Computers, equipment, and software	\$	3,817	\$	1,998
Furniture and fixtures		6,627		1,043
Leasehold improvements		41,593		18,219
Capitalized internal-use software development costs		12,855		4,794
Construction in progress		16,030		6,014
Total property and equipment		80,922		32,068
Less: accumulated depreciation and amortization (1)		(11,954)		(4,932)
Total property and equipment, net	\$	68,968	\$	27,136

Includes \$5.5 million and \$2.6 million of accumulated amortization related to capitalized internal-use software development costs as of January 31, 2021 and 2020, respectively.

Depreciation and amortization expense was \$7.0 million, \$2.6 million, and \$1.3 million for the fiscal years ended January 31, 2021, 2020, and 2019, respectively.

### 6. Acquisitions, Intangible Assets and Goodwill

### Acquisitions

During the fiscal year ended January 31, 2021, the Company acquired certain assets from a privately-held company for \$7.1 million in cash. The Company has accounted for this transaction as a business combination. In allocating the aggregate purchase price based on the estimated fair values, the Company recorded \$5.7 million as a developed technology intangible asset (to be amortized over an estimated useful life of five years), and \$1.4 million as goodwill, which is deductible for income tax purposes.

During the fiscal year ended January 31, 2020, the Company completed acquisitions of two privately-held companies for an aggregate of \$13.3 million in cash and equity. The Company has accounted for these transactions as business combinations. In allocating the aggregate purchase price based on the estimated fair values, the Company recorded a total of \$5.6 million of developed technology intangible assets (to be amortized over estimated useful lives of five years), \$1.1 million of net assets acquired, \$0.5 million of a deferred tax liability, \$0.1 million of a customer relationships intangible asset, and \$7.0 million of goodwill, which is not deductible for income tax purposes.

The excess of purchase consideration over the fair value of net tangible and identifiable assets acquired was recorded as goodwill. The Company believes the goodwill balances associated with these acquisitions represent the synergies expected from expanded market opportunities when integrating the acquired developed technologies with the Company's offerings.

Aggregate acquisition-related costs associated with these business combinations were not material for all periods presented, and were included in general and administrative expenses in the consolidated statements of operations. The results of operations of the business combinations have been included in the Company's consolidated financial statements from the acquisition dates. These business combinations did not have a material impact on the Company's consolidated financial statements. Therefore, historical results of operations prior to the acquisition dates and pro forma results of operations have not been presented.

### Intangible Assets

Intangible assets, net consisted of the following (in thousands):

	Janu	uary 31, 2021	Jar	nuary 31, 2020
Finite-lived intangible assets.				
Developed technology	\$	11,332	\$	5,632
Patents		7,948		
Other		47		97
Total finite-lived intangible assets		19,327	-	5,729
Less: accumulated amortization		(3,662)		(934)
Total finite-lived intangible assets, net		15,665	-	4,795
Infinite-lived intangible assets - trademarks		426		
Total intangible assets, net	\$	16,091	\$	4,795

During the fiscal year ended January 31, 2021, the Company acquired \$7.9 million of patents with a weighted-average useful life of approximately five years, and \$0.4 million of indefinite-lived trademark intangible assets.

Amortization expense of intangible assets was \$2.8 million, \$0.9 million, and zero for the fiscal years ended January 31, 2021, 2020, and 2019, respectively.

As of January 31, 2021, future amortization expense is expected to be as follows (in thousands):

	Amount
Fiscal Year Ending January 31,	_
2022	\$ 3,856
2023	3,856
2024	3,856
2025	3,007
2026	1,090
Total	\$ 15,665

### Goodwill

The changes in the carrying amount of goodwill were as follows (in thousands):

	Carrying	Amount
Balance as of January 31, 2019	\$	
Addition		7,049
Balance as of January 31, 2020.		7,049
Addition		1,400
Balance as of January 31, 2021	\$	8,449

### 7. Accrued Expenses and Other Current Liabilities

Accrued expenses and other current liabilities consisted of the following (in thousands):

	Janu	uary 31, 2021	Jan	uary 31, 2020
Accrued compensation	\$	62,451	\$	40,961
ESPP employee contributions		22,068		_
Accrued purchases of property and equipment		6,718		430
Accrued third-party cloud infrastructure expenses.		6,648		8,360
Accrued professional services		6,628		5,200
Accrued taxes		4,498		2,352
Other		16,304		5,514
Total accrued expenses and other current liabilities	\$	125,315	\$	62,817

### 8. Deferred Revenue and Remaining Performance Obligations

The Company recognized \$257.9 million, \$89.1 million, and \$24.4 million of revenue for the fiscal years ended January 31, 2021, 2020, and 2019, respectively, from the deferred revenue balances as of January 31, 2020, 2019, and 2018, respectively.

Remaining performance obligations (RPO) represents the amount of contracted future revenue that has not yet been recognized, including both deferred revenue and non-cancelable contracted amounts that will be invoiced and recognized as revenue in future periods. The Company's RPO excludes performance obligations from on-demand arrangements as there are no minimum purchase commitments associated with these arrangements, and certain time and materials contracts that are billed in arrears.

As of January 31, 2021, the Company's RPO was \$1.3 billion. For contracts with original terms that exceed one year, the Company's RPO was \$865.6 million as of January 31, 2021. The weighted-average remaining life of the Company's contracts with terms that exceed one year was 2.5 years as of January 31, 2021. However, the amount and timing of revenue recognition are generally driven by customers' consumption, which can extend beyond the original contract term in cases where customers are permitted to roll over unused capacity to future periods, generally on the purchase of additional capacity at renewal.

### 9. Commitments and Contingencies

### **Operating Leases**

The Company leases its facilities for office space under non-cancelable operating leases with various expiration dates through fiscal 2033. Certain lease agreements include options to renew or terminate the lease, which are not reasonably certain to be exercised and therefore are not factored into the determination of lease payments.

In addition, the Company subleases certain of its unoccupied facilities to third parties with various expiration dates through fiscal 2030. Such subleases have all been classified as operating leases.

The components of lease costs and other information related to leases were as follows (in thousands):

	Fiscal Year Ended January 31,							
		2021		2020		2019		
Operating lease costs	\$	33,627	\$	27,711	\$	3,172		
Variable lease costs		6,203		5,002		925		
Sublease income		(12,779)		(6,026)		_		
Total lease costs	\$	27,051	\$	26,687	\$	4,097		

Supplemental cash flow information and non-cash activity related to the Company's operating leases were as follows (in thousands):

	Fiscal Year Ended January 31,						
		2021		2020		2019	
Cash payments (receipts) included in the measurement of operating lease liabilities – operating cash flows	\$	31,281	\$	13,458	\$	2,537	
Operating lease right-of-use assets obtained in exchange for new operating lease liabilities	\$	11,506	\$	194,712	\$	10,737	

Weighted-average remaining lease term and discount rate for the Company's operating leases were as follows:

	January 31,		
	2021	2020	
Weighted-average remaining lease term (years)	9.2	10.1	
Weighted-average discount rate	6.2%	6.2%	

The total remaining lease payments under non-cancelable operating leases and lease receipts for subleases as of January 31, 2021 were as follows (in thousands):

	Operating Leases		Subleases	Total
Fiscal Year Ending January 31,				
2022	\$ 31,5	78 \$	(12,171)	\$ 19,407
2023	31,4	13	(11,742)	19,671
2024	31,1	38	(11,079)	20,059
2025	25,70	66	(7,702)	18,064
2026	24,0	30	(6,350)	17,680
Thereafter	130,9	55	(23,754)	107,201
Total lease payments (receipts)	\$ 274,8	30 \$	(72,798)	\$ 202,082
Less imputed interest	(70,3	13)		
Present value of operating lease liabilities	\$ 204,53	37		

### **Other Contractual Commitments**

Other contractual commitments relate mainly to third-party cloud infrastructure agreements and subscription arrangements used to facilitate the Company's operations at the enterprise level.

Future minimum payments under the Company's non-cancelable purchase commitments as of January 31, 2021 are presented in the table below (in thousands):

	 Amount
Fiscal Year Ending January 31,	 _
2022	\$ 57,286
2023	207,815
2024	269,810
2025	325,000
2026	898,209 (1)
Total	\$ 1,758,120

<sup>(1)</sup> Includes \$540.9 million of remaining non-cancelable contractual commitments as of January 31, 2021 related to one of the Company's third-party cloud infrastructure agreements, under which the Company committed to spend an aggregate of at least \$550.0 million, between September 2020 and December 2025 with no minimum purchase commitment during any year. The Company is required to pay the difference if it fails to meet the minimum purchase commitment by December 2025, and such payment can be applied to qualifying expenditures for cloud infrastructure services for up to twelve months after December 2025.

401(k) Plan—The Company sponsors a 401(k) defined contribution plan covering all eligible U.S. employees. Contributions to the 401(k) plan are discretionary. The Company did not make any matching contributions to the 401(k) plan for each of the fiscal years ended January 31, 2021, 2020, and 2019.

**Legal Matters**—The Company is involved from time to time in various claims and legal actions arising in the ordinary course of business. While it is not feasible to predict or determine the ultimate outcome of these matters, the Company believes that none of its current legal proceedings will have a material adverse effect on its financial position, results of operations, or cash flows for each of the fiscal years ended January 31, 2021, 2020, and 2019.

Letters of Credit—As of January 31, 2021, the Company had a total of \$15.0 million in cash collateralized letters of credit outstanding, substantially in favor of certain landlords for the Company's leased facilities. For letters of credit outstanding as of January 31, 2021, these letters of credit renew annually and expire at various dates through fiscal 2033.

Indemnification—The Company enters into indemnification provisions under agreements with other parties in the ordinary course of business, including business partners, investors, contractors, customers, and the Company's officers, directors, and certain employees. The Company has agreed to indemnify and defend the indemnified party for claims and related losses suffered or incurred by the indemnified party from actual or threatened third-party claims due to the Company's activities or non-compliance with certain representations and warranties made by the Company. It is not possible to determine the maximum potential loss under these indemnification provisions due to the Company's limited history of prior indemnification claims and the unique facts and circumstances involved in each particular provision. For each of the fiscal years ended January 31, 2021, 2020, and 2019, losses recorded in the consolidated statements of operations in connection with the indemnification provisions were not material.

### 10. Redeemable Convertible Preferred Stock

Redeemable convertible preferred stock was carried at its issuance price, net of issuance costs.

During the fiscal year ended January 31, 2021, the Company issued 8,480,857 shares of Series G-1 redeemable convertible preferred stock and 3,868,970 shares of Series G-2 redeemable convertible preferred stock. During the fiscal year ended January 31, 2020, the Company issued 850,118 shares of Series F redeemable convertible preferred stock in February 2019. In August 2019, the Company's Chief Financial Officer purchased 762,112 shares of the Company's Series F redeemable convertible preferred stock at a price per share of \$14.96125 for an aggregate purchase price of \$11.4 million under the terms of his employment offer letter. During the fiscal year ended January 31, 2019, the Company issued 134,018 shares of Series E redeemable convertible preferred stock in September 2018 and 29,227,556 shares of Series F redeemable convertible preferred stock in October 2018.

Upon completion of the IPO in September 2020, all shares of the Company's redeemable convertible preferred stock outstanding, totaling 182,271,099, were automatically converted into an equivalent number of shares of Class B common stock on a one-to-one basis and their carrying value of \$1.4 billion was reclassified into stockholders' equity. As of January 31, 2021, there were no shares of redeemable convertible preferred stock issued and outstanding.

As of January 31, 2020, redeemable convertible preferred stock consisted of the following (in thousands, except share and per share data):

_	Shares Authorized	Shares Issued and Outstanding	Issuance Price Per Share	Carrying Amount	Liquidation Preference
Seed	4,410,736	4,410,736	\$ 0.1719	\$ 758	\$ 758
Series A	14,240,500	14,240,500	0.3476	4,916	4,950
Series B.	20,608,098	20,608,098	0.96805	19,900	19,950
Series C.	34,393,170	34,393,170	2.29215	78,741	78,834
Series D.	29,981,998	29,981,998	3.5021	104,920	105,000
Series E	35,446,984	35,446,984	7.4617	264,391	264,495
Series F	30,839,786	30,839,786	14.96125	462,848	461,402
-	169,921,272	169,921,272		\$ 936,474	\$ 935,389

Significant rights and preferences of the above redeemable convertible preferred stock prior to its conversion into Class B common stock were as follows:

**Conversion**—Each share of redeemable convertible preferred stock was convertible, at the option of the holder, into such number of shares of Class B common stock as was determined by dividing the original issuance price for a share by the conversion price at the time in effect for such share. Each share of Series Seed, A, B, C, D, E, F, G-1, and G-2 redeemable convertible preferred stock would convert into Class B common stock on a one-for-one basis. Each share of redeemable convertible preferred stock would automatically convert into the number of shares of common stock into which such shares were convertible at the then-effective conversion ratio upon (i) election by majority of the outstanding shares of redeemable convertible preferred stock voting together as a single class on an as-if-converted basis, provided that, the automatic conversion of Series G-1 and Series G-2 redeemable convertible preferred stock required the vote or written consent of a majority of the outstanding shares of Series G-1 and Series G-2 redeemable convertible preferred stock voting together as a single class on an as-if-converted basis, except if such conversion was in connection with the consummation of a bona fide equity financing for capital raising purposes wherein the price per share of the equity securities offered in such financing was less than the Series G-1 redeemable convertible preferred stock's original issue price of \$38.77 per share and all existing redeemable convertible preferred stock were converted into a single series of capital stock of the Company; (ii) the closing of a firmly underwritten public offering of Class A common stock with gross proceeds of at least \$300.0 million (a Qualifying IPO); or (iii) the settlement of the initial trade of shares of Class A common stock on the New York Stock Exchange, Nasdaq Global Select Market, or Nasdaq Global Market (a Direct Listing).

**Voting**—The holders of redeemable convertible preferred stock were entitled to ten votes per share, which is the same number of votes per share as the Class B common stock into which the redeemable convertible preferred stock was convertible. The holders of redeemable convertible preferred stock would vote together as one class with the holders of common stock.

As long as at least 4,000,000 shares (subject to adjustments for stock splits, reverse stock splits, or other similar events) of Series A redeemable convertible preferred stock remained outstanding, the holders of such shares were entitled to elect one member of the board of directors. As long as at least 4,000,000 shares (subject to adjustments for stock splits, reverse stock splits, or other similar events) of Series B redeemable convertible preferred stock remained outstanding, the holders of such shares were entitled to elect one member of the board of directors. The holders of outstanding common stock, voting as a separate class, were entitled to elect two members of the board of directors. The holders of common stock and redeemable convertible preferred stock, voting together as a single class on an as-if-converted basis, were entitled to elect all remaining members of the board of directors.

**Dividends**—Holders of redeemable convertible preferred stock were entitled to receive, when, as, and if declared by the Board of Directors, but only out of funds that were legally available therefor, cash dividends at the rate of eight percent of the original issue price of each redeemable convertible preferred stock series per annum. Such dividends would be payable on a pari passu basis and only when, as, and if declared by the Board and would be non-cumulative. No dividends on redeemable convertible preferred stock or common stock were declared by the Board of Directors through January 31, 2021 or January 31, 2020.

Liquidation Preference—In the event of any liquidation, dissolution, or winding-up of the Company, whether voluntary or involuntary (a Liquidation Event), the holders of redeemable convertible preferred stock would be entitled, before any distribution or payment was made to the holders of common stock, on a pari passu basis among each other, to be paid out of the assets of the Company legally available for distribution for each share of redeemable convertible preferred stock, an amount per share of redeemable convertible preferred stock equal to the greater of (i) the original issuance price plus all declared and unpaid dividends on such redeemable convertible preferred stock; or (ii) the amount of cash, securities, or other property to which such redeemable convertible preferred stockholders would be entitled to receive if such shares had been converted to common stock immediately prior to the Liquidation Event. If, upon any such Liquidation Event, the assets of the Company were insufficient to make payment in full to all holders of the redeemable convertible preferred stock, then the assets would be distributed among the holders of redeemable convertible preferred stock on a pari passu basis, in proportion to the full amounts to which they would otherwise be respectively entitled.

After the payment of the full liquidation preference to redeemable convertible preferred stock, the remaining assets of the corporation legally available for distribution to stockholders would be distributed ratably to the holders of common stock.

Classification—The convertible preferred stock was contingently redeemable upon certain deemed liquidation events such as a merger or sale of substantially all the assets of the Company. The convertible preferred stock was not mandatorily redeemable, but since a deemed liquidation event would constitute a redemption event outside of the Company's control, all shares of redeemable convertible preferred stock were presented outside of permanent equity in mezzanine equity on the consolidated balance sheets.

# 11. Equity

**Preferred Stock**—In connection with the IPO, the Company's amended and restated certificate of incorporation became effective, which authorized the issuance of 200,000,000 shares of undesignated preferred stock with a par value of \$0.0001 per share with rights and preferences, including voting rights, designated from time to time by the board of directors.

Common Stock—The Company has two classes of common stock: Class A common stock and Class B common stock. In connection with the IPO, the Company's amended and restated certificate of incorporation authorized the issuance of 2,500,000,000 shares of Class A common stock and 355,000,000 shares of Class B common stock. The shares of Class A common stock and Class B common stock are identical, except with respect to voting, converting, and transfer rights. Each share of Class A common stock is entitled to one vote. Each share of Class B common stock is entitled to ten votes. Class A and Class B common stock have a par value of \$0.0001 per share, and are referred to as common stock throughout the notes to the consolidated financial statements, unless otherwise noted. Holders of common stock are entitled to receive any dividends as may be declared from time to time by the board of directors.

Prior to March 1, 2021, shares of Class B common stock may be converted to Class A common stock at any time at the option of the stockholder, and shares of Class B common stock would automatically convert to Class A common stock upon the following: (i) sale or transfer of such share of Class B common stock; (ii) the death of the Class B common stockholder (or nine months after the date of death if the stockholder is one of the Company's founders); and (iii) on the final conversion date, defined as the earlier to occur following an IPO of (a) the first trading day on or after the date on which the outstanding shares of Class B common stock represented less than 10% of the then outstanding Class A and Class B common stock; (b) September 15, 2027, which is the seventh anniversary of the effectiveness of the registration statement filed in connection with the IPO; or (c) the date specified by a vote of the holders of a majority of the outstanding shares of Class B common stock, voting as a single class. As further discussed in Note 16, Subsequent Events, all shares of the Company's then-outstanding Class B common stock were automatically converted into the same number of shares of Class A common stock on March 1, 2021.

The Company had reserved shares of common stock for future issuance as follows:

	January 31, 2021	January 31, 2020
Redeemable convertible preferred stock	_	169,921,272
Common stock warrants	_	32,336
2012 Equity Incentive Plan:		
Options outstanding	64,574,656	80,903,200
RSUs outstanding	7,520,474	<del>_</del>
Shares available for future grants	_	412,401
2020 Equity Incentive Plan:		
Shares available for future grants	32,871,367	_
RSUs outstanding	1,828,083	_
2020 ESPP:		
Shares available for future grants	5,700,000	_
Total shares of common stock reserved for future issuance	112,494,580	251,269,209

In February 2020, certain third parties unaffiliated with the Company commenced an offer to purchase existing outstanding shares of the Company's Class B common stock from certain equity holders at a price of \$38.77 per share. The Company was not a party to this transaction. The transaction was completed in March 2020, and an aggregate of 8.6 million shares of the Company's Class B common stock were transferred to these third parties.

In January and November 2018, the Company's Board of Directors approved two separate issuer tender offers which allowed eligible employees to sell shares of common stock to the Company. The issuer tender offers were completed in March 2018 and January 2019, respectively. As part of these tender offers, an aggregate of 6.0 million shares of outstanding Class B common stock were purchased from participating employees for a total consideration of \$60.0 million. The common stock purchased was retired immediately thereafter. Of the \$60.0 million total aggregate consideration, the fair value of the shares tendered of \$29.7 million was recorded in accumulated deficit, while the amounts paid in excess of the fair value of common stock at the time of purchase of \$30.3 million were recorded as stock-based compensation expense.

Equity Incentive Plans—In 2012, the Company's board of directors approved the adoption of the 2012 Equity Incentive Plan (the 2012 Plan). The 2012 Plan provides for the grant of stock-based awards to employees, non-employee directors, and other service providers of the Company. The 2012 Plan was terminated in September 2020 in connection with the IPO but continues to govern the terms of outstanding awards that were granted prior to the termination of the 2012 Plan. No further equity awards will be granted under the 2012 Plan. With the establishment of the 2020 Equity Incentive Plan (the 2020 Plan) as further discussed below, upon the expiration, forfeiture, cancellation, or reacquisition of any shares of Class B common stock underlying outstanding stock-based awards granted under the 2012 Plan, an equal number of shares of Class A common stock will become available for grant under the 2020 Plan.

In September 2020, the Company's board of directors adopted, and its stockholders approved, the 2020 Plan, which became effective in connection with the IPO. The 2020 Plan provides for the grant of incentive stock options, nonqualified stock options, stock appreciation rights, restricted stock awards, RSU awards, performance awards and other forms of equity compensation (collectively, equity awards). A total of 34,100,000 shares of the Company's Class A common stock have been reserved for issuance under the 2020 Plan in addition to (i) any annual automatic evergreen increases in the number of shares of Class A common stock reserved for issuance under the 2020 Plan and (ii) upon the expiration, forfeiture, cancellation, or reacquisition of any shares of Class B common stock underlying outstanding stock awards granted under the 2012 Plan, an equal number of shares of Class A common stock, such number of shares not to exceed 78,816,888.

As further discussed in Note 16, Subsequent Events, on March 1, 2021, all shares of the Company's thenoutstanding Class B common stock were automatically converted into the same number of shares of Class A common stock. As a result of this conversion, options and restricted stock units that were previously denominated in shares of Class B common stock and issued under the 2012 Plan remained unchanged, except that they represent the right to receive shares of Class A common stock. In September 2020, the Company's board of directors adopted, and its stockholders approved, the 2020 Employee Stock Purchase Plan (the 2020 ESPP), which became effective in connection with the IPO. The 2020 ESPP authorizes the issuance of shares of common stock pursuant to purchase rights granted to employees. A total of 5,700,000 shares of the Company's Class A common stock have been reserved for future issuance under the 2020 ESPP, in addition to any annual automatic evergreen increases in the number of shares of Class A common stock reserved for future issuance under the 2020 ESPP. The price at which Class A common stock is purchased under the 2020 ESPP is equal to 85% of the fair market value of a share of the Company's Class A common stock on the first or last day of the offering period, whichever is lower. Offering periods are generally six months long and begin on March 15 and September 15 of each year, except for the first two offering periods. The initial offering period began on September 15, 2020 and ended on February 26, 2021. The second offering period began on March 1, 2021 and will end on September 14, 2021.

**Stock Options**—Stock options granted under the 2012 Plan and the 2020 Plan (collectively, the Plans) generally vest based on continued service over four years and expire ten years from the date of grant. Certain stock options granted under the 2012 Plan are exercisable at any time following the date of grant and expire ten years from the date of grant.

Stock option activity and activity regarding shares available for grant under the Plans during the fiscal years ended January 31, 2021, 2020, and 2019 is as follows:

	Shares Available for Grant	Number of Options Outstanding	Weighted- Average Exercise Price	Weighted- Average Remaining Contractual Life (in years)	Aggregate Intrinsic Value (in thousands)
Balance—February 1, 2018	18,692,404	33,242,864	\$ 1.03	8.8	\$ 98,314
Shares authorized	11,322,700	<del></del>			
Options granted	(25,229,343)	25,229,343	\$ 4.41		
Options exercised	_	(5,292,551)	\$ 1.14		
Options forfeited	1,644,213	(1,644,213)	\$ 2.23		
Restricted stock awards granted	(950,000)				
Balance—January 31, 2019	5,479,974	51,535,443	\$ 2.63	8.8	\$ 287,993
Shares authorized	33,799,630				
Options granted	(46,934,532)	46,934,532	\$ 9.21		
Options exercised	_	(9,735,006)	\$ 3.47		
Options forfeited	7,831,769	(7,831,769)	\$ 4.07		
Repurchase of unvested common stock	252,260				
Restricted stock awards granted	(16,700)	_			
Balance—January 31, 2020	412,401	80,903,200	\$ 6.21	8.6	\$ 1,546,313
Shares authorized	54,970,187	_			
Shares ceased to be available for issuance under the 2012 Plan	(15,696,031)	_			
Options granted	(876,961)	876,961	\$ 34.83		
Options exercised	_	(13,798,741)	\$ 3.90		
Options forfeited	3,406,764	(3,406,764)	\$ 7.04		
Repurchase of unvested common stock	40,000	_			
RSUs granted	(9,552,687)	_			
RSUs forfeited	167,694				
Balance—January 31, 2021	32,871,367	64,574,656	\$ 7.04	7.7	\$17,138,896
Vested and exercisable as of January 31, 2021		27,056,647	\$ 5.46	7.2	\$ 7,223,808

The weighted-average grant-date fair value of options granted for the fiscal years ended January 31, 2021 and 2020, and 2019 was \$22.67, \$4.41, and \$3.73, respectively. The intrinsic value of options exercised for the fiscal years ended January 31, 2021, 2020, and 2019 was \$2.0 billion, \$89.9 million, and \$29.3 million, respectively. Aggregate intrinsic value represents the difference between the exercise price of the options and the estimated fair value of the Company's common stock. The aggregate grant-date fair value of options that vested during the fiscal years ended January 31, 2021, 2020, and 2019 was \$90.9 million, \$53.5 million, and \$9.4 million, respectively.

**Restricted Stock Awards**—Restricted stock award activity during the fiscal years ended January 31, 2021, 2020, and 2019 is as follows:

	Under t	he ]	Plans	Out of the Plans			
	Number of Shares	A	Weighted- verage Grant Date Fair Value per Share	Number of Shares	A	Weighted- verage Grant Date Fair Value per Share	
Unvested Balance—February 1, 2018	392,210	\$	4.00	2,054,890	\$	1.20	
Granted	950,000		7.44			_	
Vested	(421,830)	\$	4.67	(402,444)	\$	_	
Unvested Balance—January 31, 2019	920,380	\$	7.24	1,652,446	\$	1.49	
Granted	16,700	\$	8.58	661,635	\$	1.61	
Vested	(920,380)	\$	7.24	(442,222)	\$	0.50	
Repurchased	<u> </u>	\$	_	(268,297)	\$	_	
Unvested Balance—January 31, 2020	16,700	\$	8.58	1,603,562	\$	2.06	
Vested	(16,700)	\$	8.58	(861,651)	\$	2.03	
Unvested Balance—January 31, 2021		\$	_	741,911	\$	2.11	

From time to time, the Company has granted restricted stock awards under the 2012 Plan to certain third-party service providers in exchange for their services. These restricted stock awards vest upon the satisfaction of certain performance-based vesting conditions. The aggregate grant-date fair value of restricted stock awards vested under the 2012 Plan was \$0.1 million, \$6.7 million, and \$2.0 million for the fiscal years ended January 31, 2021, 2020, and 2019, respectively.

In December 2017, the Company issued 1,250,000 shares of restricted common stock out of the 2012 Plan to an employee at \$1.59 per share, payable by a promissory note. The promissory note accrued interest at the lower of 2.11% per annum or the maximum interest rate on commercial loans permissible by law and is partially secured by the underlying restricted stock. The promissory note was considered nonrecourse from an accounting standpoint, and therefore the notes are not reflected in the consolidated balance sheets and consolidated statements of stockholders' equity (deficit). Rather, the note issuances and the share purchases are accounted for as stock option grants, with the related stock-based compensation measured using the Black-Scholes option-pricing model and recognized over the vesting period of five years. The associated shares are legally outstanding and included in the balance of Class B common stock outstanding in the consolidated financial statements. These shares of restricted common stock were considered unvested as of January 31, 2020 because the underlying promissory notes were not repaid. In May and June 2020, the outstanding principal amount and all accrued interest under this promissory note of \$2.1 million was repaid, and 500,000 shares of restricted common stock were unvested as of January 31, 2021.

During the fiscal year ended January 31, 2020, in connection with the acquisition of a privately-held company, the Company issued 661,635 shares of restricted common stock out of the 2012 Plan. Of the total shares issued, 215,031 shares vested on the grant date, and the remaining shares vest over four years from the grant date. The related post-acquisition stock-based compensation expense of \$1.1 million is being amortized over the requisite service period of four years in the consolidated statements of operations.

Common Stock Subject to Repurchase—Common stock purchased pursuant to an early exercise of stock options is not deemed to be outstanding for accounting purposes until those shares vest. The consideration received for an exercise of an option is considered to be a deposit of the exercise price and the related dollar amount is recorded in other liabilities on the consolidated balance sheets. The shares issued upon the early exercise of these unvested stock option awards, which are reflected as exercises in the stock option activity table above, are considered to be legally issued and outstanding on the date of exercise. Upon termination of service, the Company may repurchase unvested shares acquired through the early exercise of stock options at a price equal to the price per share paid upon the exercise of such options. There were 245,633 and 2,104,331 shares subject to repurchase as of January 31, 2021 and 2020, respectively, as a result of early exercised options.

In January 2016, the Company issued 1,609,778 shares of common stock to an employee under a restricted stock agreement at the then-current fair value of common stock of \$0.65 per share. These shares were subject to vesting over a term of four years from the grant date. Upon termination of service, the Company may repurchase the unvested portion of these restricted stock at the lower of the fair value of the shares on the date of repurchase or their original issue price. The proceeds related to the unvested portion of these restricted stock were recorded in other liabilities on the consolidated balance sheets. In June 2019, the Company repurchased 268,297 shares of unvested restricted common stock under this agreement upon termination of the employment agreement.

As of January 31, 2021 and 2020, the liabilities for common stock subject to repurchase were \$1.2 million and \$4.5 million, respectively, which were recorded as other liabilities on the consolidated balance sheets.

Modification of Early Exercised Stock Options—In connection with the termination of a former executive officer in April 2019, certain shares of his early exercised stock options were vested immediately. The remaining early exercised stock options held by him were subject to continuous vesting through April 2020 as he continued to provide service to the Company as an advisor. The acceleration and continuation of vesting were accounted for as a modification of the terms of the original award. The incremental stock-based compensation expense related to this modification was \$16.7 million, of which \$2.7 million and \$14.0 million was recognized for the fiscal years ended January 31, 2021 and 2020, respectively.

RSUs—During the fiscal year ended January 31, 2021, the Company began granting more RSUs than options to its employees and directors. RSUs granted prior to the IPO had both service-based and performance-based vesting conditions. The service-based vesting condition for these awards is typically satisfied over four years with a cliff vesting period of one year and continued vesting quarterly thereafter. The performance-based vesting condition is satisfied on the earlier of (i) the effective date of a registration statement of the Company filed under the Securities Act for the sale of the Company's common stock or (ii) immediately prior to the closing of a change in control of the Company. Both events were not deemed probable until consummated, and therefore, stock-based compensation related to these RSUs remained unrecognized prior to the effectiveness of the IPO. Upon the effectiveness of the IPO, the performance-based vesting condition was satisfied, and therefore, the Company recognized cumulative stock-based compensation expense of \$55.5 million using the accelerated attribution method for the portion of the RSU awards for which the service-based vesting condition had been fully or partially satisfied. For the fiscal year ended January 31, 2021, the Company recognized stock-based compensation expense of \$178.7 million associated with such RSUs. RSUs granted after the IPO do not contain the performance-based vesting condition described above, and the related stock-based compensation is recognized on a straight-line basis over the requisite service period.

RSU activity during the fiscal year ended January 31, 2021 was as follows:

	Number of Shares	Weighted- Average Grant Date Fair Value per Share		
Unvested Balance—January 31, 2020.	_	\$	_	
Granted	9,552,687	\$	123.71	
Vested	(36,436)	\$	50.71	
Forfeited	(167,694)	\$	64.13	
Unvested Balance—January 31, 2021	9,348,557	\$	125.06	

**Stock-Based Compensation**—The following table summarizes the weighted-average assumptions used in estimating the fair value of stock options granted to employees and non-employees for the fiscal years ended January 31, 2021, 2020, and 2019:

	Fiscal Year Ended January 31,						
<u> </u>	2021	2020	2019				
Expected term (in years)	6.0	6.0	6.3				
Expected volatility	37.2%	36.9%	42.9%				
Risk-free interest rate	1.0%	2.0%	2.9%				
Expected dividend yield	<u> </u>	%	%				

Expected term—For stock options considered to be "plain vanilla" options, the Company estimates the expected term based on the simplified method, which is essentially the weighted average of the vesting period and contractual term, as the Company's historical option exercise experience does not provide a reasonable basis upon which to estimate the expected term.

Expected volatility—The Company performs an analysis of using the average volatility of a peer group of representative public companies with sufficient trading history over the expected term to develop an expected volatility assumption.

*Risk-free interest rate*—Risk-free rate is estimated based upon quoted market yields for the United States Treasury debt securities for a term consistent with the expected life of the awards in effect at the time of grant.

Expected dividend yield—Because the Company has never paid and has no intention to pay cash dividends on common stock, the expected dividend yield is zero.

Fair value of underlying common stock—Prior to the completion of the IPO, the board of directors considered numerous objective and subjective factors to determine the fair value of the Company's common stock at each meeting in which awards were approved. The factors considered included, but were not limited to: (i) the results of contemporaneous independent third-party valuations of the Company's common stock; (ii) the prices, rights, preferences, and privileges of the Company's redeemable convertible preferred stock relative to those of its common stock; (iii) the lack of marketability of the Company's common stock; (iv) actual operating and financial results; (v) current business conditions and projections; (vi) the likelihood of achieving a liquidity event, such as an initial public offering or sale of the Company, given prevailing market conditions; and (vii) precedent transactions involving the Company's shares. After the completion of the IPO, the fair value of the Company's common stock is determined by the closing price, on the date of grant, of its common stock, which is traded on the New York Stock Exchange.

The following table summarizes the weighted-average assumptions used in estimating the fair value of ESPP for the initial offering period using the Black-Scholes option-pricing model:

	Fiscal Year Ended
	January 31, 2021
Expected term (in years)	0.5
Expected volatility.	60.1%
Risk-free interest rate	0.1%
Expected dividend yield	%

Stock-based compensation expense included in the consolidated statements of operations was as follows (in thousands):

	Fiscal Year Ended January 31,							
	2021		2020			2019		
Cost of revenue	\$	33,642	\$	3,650	\$	1,895		
Sales and marketing		97,879		20,757		15,647		
Research and development		99,223		15,743		28,284		
General and administrative		70,697		38,249		6,912		
Stock-based compensation, net of amounts capitalized.		301,441		78,399		52,738		
Capitalized stock-based compensation		2,072		1,080		577		
Total stock-based compensation	\$	303,513	\$	79,479	\$	53,315		

As of January 31, 2021, total compensation cost related to unvested stock-based awards not yet recognized was \$1.1 billion, which will be recognized over a weighted-average period of 3.0 years.

# 12. Income Taxes

The components of loss before income taxes were as follows (in thousands):

	Fiscal Year Ended January 31,							
		2021		2020		2019		
U.S.	\$	(544,700)	\$	(351,100)	\$	(178,732)		
Foreign		7,660		3,558		1,524		
Loss before income taxes	\$	(537,040)	\$	(347,542)	\$	(177,208)		

The provision for income taxes consists of the following (in thousands):

	Fiscal Year Ended January 31,						
		2021		2020		2019	
Current provision:							
State	\$	704	\$	194	\$	356	
Foreign		1,388		1,400		477	
Deferred benefit:							
Federal		(28)		(512)		(11)	
State		(2)		(89)		(2)	
Provision for income taxes	\$	2,062	\$	993	\$	820	

The effective income tax rate differs from the federal statutory income tax rate applied to the loss before provision for income taxes due to the following (in thousands):

	Fiscal Year Ended January 31,							
		2021		2020		2019		
Income tax expense computed at federal statutory rate	\$	(112,778)	\$	(72,984)	\$	(37,214)		
State taxes, net of federal benefit		14,818		(12,239)		(6,168)		
Research and development credits		(56,633)		(5,805)		(5,278)		
Stock-based compensation		(246,363)		6,905		1,150		
Change in valuation allowance		391,659		83,966		47,521		
Other		11,359		1,150		809		
Provision for income taxes	\$	2,062	\$	993	\$	820		

A valuation allowance has been recognized to offset the Company's deferred tax assets, as necessary, by the amount of any tax benefits that, based on evidence, are not expected to be realized. As of January 31, 2021 and 2020, the Company believes it is more likely than not that its U.S. and U.K. deferred tax assets will not be fully realizable and continues to maintain a full valuation allowance against these net deferred tax assets.

Significant components of the Company's deferred tax assets and deferred tax liabilities are shown below (in thousands):

	January 31,			
		2021		2020
Deferred tax assets:				
Net operating losses carryforwards	\$	479,564	\$	157,995
Tax credit carryforwards		72,138		14,892
Stock-based compensation		49,548		4,437
Lease liabilities		50,834		50,624
Other		19,368		1,651
Total deferred tax assets		671,452		229,599
Less: valuation allowance		(599,603)		(165,067)
Net deferred tax assets		71,849		64,532
Deferred tax liabilities:				_
Capitalized commissions		(21,506)		(17,698)
Operating lease right-of-use assets		(50,343)		(46,834)
Total deferred tax liabilities		(71,849)		(64,532)
Net deferred tax assets (liabilities)	\$	_	\$	

The valuation allowance was \$599.6 million and \$165.1 million as of January 31, 2021 and 2020, respectively, primarily relating to U.S. federal and state net operating loss carryforwards and tax credit carryforwards. The valuation allowance increased \$434.5 million during the fiscal year ended January 31, 2021, primarily due to increased U.S. federal and state net operating loss carryforwards, tax credit carryforwards, and stock-based compensation expense. The valuation allowance increased \$81.1 million and \$47.2 million during the fiscal years ended January 31, 2020 and 2019, respectively, primarily due to increased U.S. federal and state net operating loss carryforwards and tax credit carryforwards.

As of January 31, 2021, the Company had U.S. federal and state net operating loss carryforwards of \$1.9 billion and \$1.4 billion, respectively. Of the \$1.9 billion U.S. federal net operating loss carryforwards, \$1.8 billion may be carried forward indefinitely with utilization limited to 80% of taxable income, and the remaining \$0.1 billion will begin to expire in 2031. The state net operating loss carryforwards begin to expire in 2024. As of January 31, 2021, the Company also had federal and state tax credits of \$65.4 million and \$31.3 million, respectively. The federal tax credit carryforwards will expire beginning in 2031 if not utilized. The state tax credit carryforwards do not expire. Utilization of the Company's net operating loss and tax credit carryforwards may be subject to annual limitation due to the ownership change limitations provided by the Internal Revenue Code and similar state provisions. Such an annual limitation could result in the expiration of the net operating loss and tax credit carryforwards before utilization.

Foreign withholding taxes have not been provided for the cumulative undistributed earnings of the Company's foreign subsidiaries as of January 31, 2021 due to the Company's intention to permanently reinvest such earnings. Determination of the amount of unrecognized deferred tax liability related to these earnings is not practicable.

The following table shows the changes in the gross amount of unrecognized tax benefits (in thousands):

	Fiscal Year Ended January 31,					
		2021		2020		2019
Beginning balance	\$	4,057	\$	2,407	\$	933
Increases based on tax positions during the prior period.		35		_		<u> </u>
Increases based on tax positions during the current period.		15,257		1,650		1,474
Ending balance	\$	19,349	\$	4,057	\$	2,407

There were no interest and penalties associated with unrecognized income tax benefits for each of the fiscal years ended January 31, 2021, 2020, and 2019.

Although it is reasonably possible that certain unrecognized tax benefits may increase or decrease within the next 12 months due to tax examination changes, settlement activities, or the impact on recognition and measurement considerations related to the results of published tax cases or other similar activities, the Company does not anticipate any significant changes to unrecognized tax benefits over the next 12 months.

The Company files income tax returns in the U.S. federal jurisdiction, various state jurisdictions, and in various international jurisdictions. Tax years 2012 and forward generally remain open for examination for federal and state tax purposes. Tax years 2017 and forward generally remain open for examination for foreign tax purposes. To the extent utilized in future years' tax returns, net operating loss carryforwards at January 31, 2021 and 2020 will remain subject to examination until the respective tax year is closed.

Certain countries where the Company does business have enacted legislation in response to the COVID-19 pandemic, including the Coronavirus Aid, Relief, and Economic Security Act (the CARES Act) enacted by the United States on March 27, 2020. The Company is continuing to analyze these legislative developments and believes that they have not had a material impact on its provision for income taxes for the fiscal year ended January 31, 2021.

# 13. Net Loss per Share

The following table presents the calculation of basic and diluted net loss per share (in thousands, except share and per share data):

	Fiscal Year Ended January 31,					1,
	2021			2020		2019
Numerator:						
Net loss attributable to Class A and Class B common stockholders.	\$	(539,102)	\$	(348,535)	\$	(178,028)
Denominator:						
Weighted-average shares used in computing net loss per share attributable to Class A and Class B common stockholders – basic and diluted		141,613,196		44,847,442		38,162,228
Net loss per share attributable to Class A and Class B common stockholders – basic and diluted	\$	(3.81)	\$	(7.77)	\$	(4.67)

The following potentially dilutive securities were excluded from the computation of diluted net loss per share calculations for the periods presented because the impact of including them would have been anti-dilutive:

	Fiscal Year Ended January 31,					
	2021	2020	2019			
Redeemable convertible preferred stock	_	169,921,272	168,309,042			
Stock options	64,574,656	80,903,200	51,535,443			
Common stock warrants	<del>_</del>	32,336	32,336			
Shares subject to repurchase <sup>(1)</sup>	987,544	3,724,593	6,014,645			
RSUs	9,348,557	_				
ESPP.	215,707	<u> </u>				
Total	75,126,464	254,581,401	225,891,466			

Includes zero, 16,700, and 920,380 shares of restricted stock that were subject to performance-based vesting conditions as of January 31, 2021, 2020, and 2019, respectively.

# 14. Geographic Information

Revenue by geographic area, based on the location of the Company's users, was as follows (in thousands):

	Fiscal Year Ended January 31,					
		2021		2020		2019
United States	\$	499,590	\$	233,828	\$	90,222
Other <sup>(1)</sup>		92,459		30,920		6,444
Total	\$	592,049	\$	264,748	\$	96,666

No other individual country accounted for more than 10% of the Company's revenue for all periods presented.

Long-lived assets, comprising property and equipment, net and operating lease right-of-use assets, by geographic area were as follows (in thousands):

	Jan	uary 31, 2021	Ja	nuary 31, 2020
United States	\$	247,457	\$	212,189
Other		8,329		10,923
Total	\$	255,786	\$	223,112

#### 15. Related Party Transactions

In December 2020, as a minority investor, the Company made a strategic investment of approximately \$20.0 million by purchasing non-marketable equity securities issued by a privately-held company, which is partially owned by two of the holders of more than 5% of the Company's capital stock as of the time of investment, and two members of the Company's board of directors are also members of the board directors of this privately-held company. In addition, the Company has entered into immaterial customer agreements and vendor contracts with the privately held company since fiscal 2016 and fiscal 2018, respectively.

# 16. Subsequent Events

On March 1, 2021, all 169,538,568 shares of the Company's then-outstanding Class B common stock, par value \$0.0001 per share, were automatically converted into the same number of shares of Class A common stock, par value \$0.0001 per share, pursuant to the terms of the Company's amended and restated certificate of incorporation. No additional shares of Class B common stock will be issued following such conversion.

In addition, on March 3, 2021, the Company filed a certificate with the Secretary of State of the State of Delaware effecting the retirement of the shares of Class B common stock that were issued but no longer outstanding following the conversion. Upon the effectiveness of the certificate, the Company's total number of authorized shares of capital stock has been reduced by 169,538,568 shares of retired shares of Class B Common Stock.

Prior to the conversion, holders of shares of Class B common stock were entitled to cast ten votes per share on any matter submitted to a vote of the Company's stockholders. As a result of the conversion, all former holders of shares of Class B common stock are now holders of shares of Class A common stock, which is entitled to only one vote per share on all matters subject to a stockholder vote. In addition, upon the effectiveness of the conversion, outstanding options and restricted stock units that were previously denominated in shares of Class B common stock and issued under the 2012 Plan remained unchanged, except that they represent the right to receive shares of Class A common stock.

# ITEM 9. CHANGES IN AND DISAGREEMENTS WITH ACCOUNTANTS ON ACCOUNTING AND FINANCIAL DISCLOSURE

None.

#### ITEM 9A. CONTROLS AND PROCEDURES

#### Evaluation of Disclosure Controls and Procedures

Our management, with the participation of our Chief Executive Officer and Chief Financial Officer, has evaluated the effectiveness of our disclosure controls and procedures as of the end of the period covered by this Annual Report on Form 10-K. The term "disclosure controls and procedures," as defined in Rules 13a-15(e) and 15d-15(e) under the Securities Exchange Act of 1934, as amended (the Exchange Act), means controls and other procedures of a company that are designed to ensure that information required to be disclosed by a company in the reports that it files or submits under the Exchange Act is recorded, processed, summarized, and reported within the time periods specified in the SEC's rules and forms. Disclosure controls and procedures include, without limitation, controls and procedures designed to ensure that information required to be disclosed by a company in the reports that it files or submits under the Exchange Act is accumulated and communicated to the company's management, including its principal executive and principal financial officers, or persons performing similar functions, as appropriate to allow timely decisions regarding required disclosure. In designing and evaluating our disclosure controls and procedures, our management recognizes that disclosure controls and procedures, no matter how well conceived and operated, can provide only reasonable assurance that the objectives of the disclosure controls and procedures are met. Based on such evaluation, our Chief Executive Officer and Chief Financial Officer concluded that, as of the end of the period covered by this Annual Report on Form 10-K, our disclosure controls and procedures were effective at the reasonable assurance level.

# Changes in Internal Control over Financial Reporting

There were no changes in our internal control over financial reporting identified in connection with the evaluation required by Rules 13a-15(d) and 15d-15(d) of the Exchange Act that occurred during the quarter ended January 31, 2021 that have materially affected, or are reasonably likely to materially affect, our internal control over financial reporting.

# Inherent Limitations on Effectiveness of Controls

Our management, including our Chief Executive Officer and Chief Financial Officer, believes that our disclosure controls and procedures and internal control over financial reporting are designed to provide reasonable assurance of achieving their objectives and are effective at the reasonable assurance level. However, management does not expect that our disclosure controls and procedures or our internal control over financial reporting will prevent or detect all errors and all fraud. A control system, no matter how well conceived and operated, can provide only reasonable, not absolute, assurance that the objectives of the control system are met. Because of the inherent limitations in all control systems, no evaluation of controls can provide absolute assurance that all control issues and instances of fraud, if any, within the company have been detected. The design of any system of controls also is based in part upon certain assumptions about the likelihood of future events, and there can be no assurance that any design will succeed in achieving its stated goals under all potential future conditions. Over time, controls may become inadequate because of changes in conditions, or the degree of compliance with the policies or procedures may deteriorate. Because of the inherent limitations in a cost-effective control system, misstatements due to error or fraud may occur and not be detected.

# Management's Report on Internal Control over Financial Reporting

The Annual Report on Form 10-K does not include a report of management's assessment regarding internal control over financial reporting or an attestation report of our independent registered public accounting firm due to a transition period established by the rules of the SEC for newly public companies.

#### ITEM 9B. OTHER INFORMATION

None.

#### **PART III**

# ITEM 10. DIRECTORS, EXECUTIVE OFFICERS AND CORPORATE GOVERNANCE

The information required by this item is incorporated by reference to the definitive Proxy Statement for the 2021 Annual Meeting of Stockholders, which will be filed with the SEC no later than 120 days after January 31, 2021.

#### ITEM 11. EXECUTIVE COMPENSATION

The information required by this item is incorporated by reference to the definitive Proxy Statement for the 2021 Annual Meeting of Stockholders, which will be filed with the SEC no later than 120 days after January 31, 2021.

# ITEM 12. SECURITY OWNERSHIP OF CERTAIN BENEFICIAL OWNERS AND MANAGEMENT AND RELATED STOCKHOLDER MATTERS

The information required by this item is incorporated by reference to the definitive Proxy Statement for the 2021 Annual Meeting of Stockholders, which will be filed with the SEC no later than 120 days after January 31, 2021.

# ITEM 13. CERTAIN RELATIONSHIPS AND RELATED TRANSACTIONS, AND DIRECTOR INDEPENDENCE

The information required by this item is incorporated by reference to the definitive Proxy Statement for the 2021 Annual Meeting of Stockholders, which will be filed with the SEC no later than 120 days after January 31, 2021.

# ITEM 14. PRINCIPAL ACCOUNTING FEES AND SERVICES

The information required by this item is incorporated by reference to the definitive Proxy Statement for the 2021 Annual Meeting of Stockholders, which will be filed with the SEC no later than 120 days after January 31, 2021.

#### **PART IV**

# ITEM 15. EXHIBITS, FINANCIAL STATEMENT SCHEDULES

The following documents are filed as part of this Annual Report on Form 10-K:

# a. Consolidated Financial Statements

The consolidated financial statements are filed as part of this Annual Report on Form 10-K under "Item 8. Financial Statements and Supplementary Data."

# b. Financial Statement Schedules

The financial statement schedules are omitted because they are either not applicable or the information required is presented in the financial statements and notes thereto under "Item 8. Financial Statements and Supplementary Data."

# c. Exhibits

The exhibits listed in the following Exhibit Index are filed, furnished, or incorporated by reference as part of this Annual Report on Form 10-K.

Exhibit Number	Description	Form	File No.	Exhibit	Filing Date	Filed Herewith
3.1	Amended and Restated Certificate of Incorporation of Snowflake Inc.	8-K	001-39504	3.1	9/18/2020	_
3.2	Amended and Restated Bylaws of Snowflake Inc.	S-1/A	333-248280	3.4	9/8/2020	
3.3	Certificate of Retirement.	8-K	001-39504	3.1	3/3/2021	
4.1	Form of Class A Common Stock Certificate.	S-1/A	333-248280	4.1	9/8/2020	
4.2	Amended and Restated Investor Rights Agreement by and among Snowflake Inc. and certain holders of its capital stock, dated February 7, 2020, as amended.	S-1/A	333-248280	10.1	9/8/2020	
4.3	Description of Securities.					X
10.1	Warrant to Purchase Common Stock by and between Snowflake and Silicon Valley Bank, dated January 20, 2017.	S-1	333-248280	10.2	8/24/2020	
10.2	Snowflake Inc. 2012 Equity Incentive Plan.	S-1	333-248280	10.3	8/24/2020	
10.3	Forms of Option Agreement, Stock Option Grant Notice, and Notice of Exercise under 2012 Equity Incentive Plan.	S-1	333-248280	10.4	8/24/2020	
10.4	Forms of Restricted Stock Unit Grant Notice and Restricted Stock Unit Award Agreement under 2012 Equity Incentive Plan.	S-1	333-248280	10.5	8/24/2020	
10.5	Snowflake Inc. 2020 Equity Incentive Plan.	S-1/A	333-248280	10.6	9/8/2020	
10.6	Forms of Notice of Stock Option Grant, Global Stock Option Agreement, and Exercise Notice under 2020 Equity Incentive Plan.	S-1/A	333-248280	10.7	9/8/2020	
10.7	Form of Restricted Stock Unit Award Agreement under 2020 Equity Incentive Plan.	S-1/A	333-248280	10.8	9/8/2020	
10.8	Snowflake Inc. 2020 Employee Stock Purchase Plan.	S-1/A	333-248280	10.9	9/8/2020	
10.9	Form of Indemnification Agreement entered into by and between Snowflake and each director and executive officer.	S-1	333-248280	10.10	8/24/2020	
10.10	Offer Letter by and between Snowflake and Frank Slootman, dated April 26, 2019.	S-1	333-248280	10.11	8/24/2020	
10.11	Offer Letter by and between Snowflake and Michael P. Scarpelli, dated April 29, 2019.	S-1	333-248280	10.12	8/24/2020	
10.12	Confirmatory Offer Letter by and between Snowflake Inc. and Benoit Dageville, dated August 21, 2020.	S-1	333-248280	10.13	8/24/2020	
10.13	Confirmatory Offer Letter by and between Snowflake Inc. and Christopher W. Degnan, dated August 21, 2020.	S-1	333-248280	10.14	8/24/2020	

10.14	Office Lease by and between HGP San Mateo Owner LLC and Medallia, Inc. dated March 23, 2016, as amended, and all related agreements, consents, and notices assigning and subleasing the Office Lease to the Registrant as tenant and assigning the Office Lease to 2000 Sierra Point Parkway LLC, Diamond Marina LLC, and Diamond Marina II LLC as landlord.	S-1	333-248280	10.16	8/24/2020	
10.15	Non-Employee Director Compensation Policy.	S-1	333-248280	10.17	8/24/2020	
10.16	Severance and Change in Control Plan and related participation agreement.	S-1	333-248280	10.18	8/24/2020	
10.17	Cash Incentive Bonus Plan.	S-1	333-248280	10.19	8/24/2020	
10.18	Common Stock Purchase Agreement by and among Snowflake Inc., salesforce.com, inc., and Salesforce Ventures LLC, dated as of September 5, 2020.	S-1/A	333-248280	10.20	9/8/2020	
10.19	Common Stock Purchase Agreement by and among Snowflake Inc. and Berkshire Hathaway Inc., dated as of September 7, 2020.	S-1/A	333-248280	10.21	9/8/2020	
21.1	List of Subsidiaries of Snowflake Inc.					X
23.1	Consent of PricewaterhouseCoopers LLP, independent registered public accounting firm.					X
24.1	Power of Attorney (included on signature page).					X
31.1	Certification of Principal Executive Officer pursuant to Exchange Act Rules 13a-14(a) and 15d-14(a), as adopted pursuant to Section 302 of the Sarbanes-Oxley Act of 2002.					X
31.2	Certification of Principal Financial Officer pursuant to Exchange Act Rules 13a-14(a) and 15d-14(a), as adopted pursuant to Section 302 of the Sarbanes-Oxley Act of 2002.					X
32.1*	Certification of Principal Executive Officer pursuant to 18 U.S.C. Section 1350, as adopted pursuant to Section 906 of the Sarbanes-Oxley Act of 2002.					X
32.2*	Certification of Principal Financial Officer pursuant to 18 U.S.C. Section 1350, as adopted pursuant to Section 906 of the Sarbanes-Oxley Act of 2002.					X
101.INS	XBRL Instance Document - the instance document does not appear in the Interactive Data File because its XBRL tags are embedded within the Inline XBRL document.					X
101.SCH	XBRL Taxonomy Extension Schema Document.					X
101.CAL	XBRL Taxonomy Extension Calculation Linkbase Document.					X
101.DEF	XBRL Taxonomy Extension Definition Linkbase Document.					X
101.LAB	XBRL Taxonomy Extension Label Linkbase Document.					X
101.PRE	XBRL Taxonomy Extension Presentation Linkbase Document.					X
104	Cover Page Interactive Data File (formatted as inline XBRL and contained in Exhibits 101).					X

<sup>\*</sup> The certifications furnished in Exhibits 32.1 and 32.2 hereto are deemed to accompany this Annual Report on Form 10-K and are not deemed "filed" for purposes of Section 18 of the Exchange Act, or otherwise subject to the liability of that section, nor shall they be deemed incorporated by reference into any filing under the Securities Act or the Exchange Act, irrespective of any general incorporation language contained in such filing.

# ITEM 16. FORM 10-K SUMMARY

None.

# **SIGNATURES**

Pursuant to the requirements of the Securities Exchange Act of 1934, as amended, the registrant has duly caused this report to be signed on its behalf by the undersigned, thereunto duly authorized.

Date: March 31, 2021

# **SNOWFLAKE INC.**

By: /s/ Frank Slootman

Name: Frank Slootman

Title: Chief Executive Officer

(Principal Executive Officer)

By: /s/ Michael P. Scarpelli

Name: Michael P. Scarpelli
Title: Chief Financial Officer

(Principal Financial and Accounting Officer)

### POWER OF ATTORNEY

Each person whose signature appears below constitutes and appoints Frank Slootman and Michael P. Scarpelli, and each one of them, as his or her true and lawful attorneys-in-fact and agents, with full power of substitution and resubstitution, for him or her and in their name, place, and stead, in any and all capacities, to sign any and all amendments to this Annual Report on Form 10-K, and to file the same, with all exhibits thereto and other documents in connection therewith, with the Securities and Exchange Commission, granting unto said attorneys-in-fact and agents, and each of them, full power and authority to do and perform each and every act and thing requisite and necessary to be done in connection therewith, as fully to all intents and purposes as he or she might or could do in person, hereby ratifying and confirming all that said attorneys-in-fact and agents or any of them, or his or her substitute or substitutes, may lawfully do or cause to be done by virtue hereof.

Pursuant to the requirements of the Securities Exchange Act of 1934, this Annual Report on Form 10-K has been signed by the following persons on behalf of the registrant and in the capacities and on the dates indicated.

<u>Signature</u>	<u>Title</u>	<u>Date</u>
/s/ Frank Slootman Frank Slootman	Chief Executive Officer and Director (Principal Executive Officer)	March 31, 2021
/s/ Michael P. Scarpelli Michael P. Scarpelli	Chief Financial Officer (Principal Financial and Accounting Officer)	March 31, 2021
/s/ Benoit Dageville Benoit Dageville	Director	March 31, 2021
/s/ Teresa Briggs Teresa Briggs	Director	March 31, 2021
/s/ Jeremy Burton Jeremy Burton	Director	March 31, 2021
/s/ Carl M. Eschenbach Carl M. Eschenbach	Director	March 31, 2021
/s/ Mark S. Garrett Mark S. Garrett	Director	March 31, 2021
/s/ Kelly A. Kramer Kelly A. Kramer	Director	March 31, 2021
/s/ John D. McMahon John D. McMahon	Director	March 31, 2021
/s/ Michael L. Speiser Michael L. Speiser	Director	March 31, 2021
/s/ Jayshree V. Ullal  Jayshree V. Ullal	Director	March 31, 2021



# MOBILIZING THE WORLD'S DATA